


# PDFlib, PDFlib+PDI, PPS

A library for generating PDF on the fly PDFlib 9.1.0

# **API Reference**

For use with C, C++, Cobol, COM, Java, .NET, Objective-C, Perl, PHP, Python, REALbasic/Xojo, RPG, Ruby



Copyright © 1997–2017 PDFlib GmbH and Thomas Merz. All rights reserved.

PDFlib users are granted permission to reproduce printed or digital copies of this manual for internal use.

PDFlib GmbH Franziska-Bilek-Weg 9, 80339 München, Germany www.pdflib.com phone +49 • 89 • 452 33 84-0 fax +49 • 89 • 452 33 84-99

If you have questions check the PDFlib mailing list and archive at groups.yahoo.com/neo/groups/pdflib/info

Licensing contact: sales@pdflib.com
Support for commercial PDFlib licensees: support@pdflib.com (please include your license number)

This publication and the information herein is furnished as is, is subject to change without notice, and should not be construed as a commitment by PDFlib GmbH. PDFlib GmbH assumes no responsibility or liability for any errors or inaccuracies, makes no warranty of any kind (express, implied or statutory) with respect to this publication, and expressly disclaims any and all warranties of merchantability, fitness for particular purposes and noninfringement of third party rights.

PDFlib and the PDFlib logo are registered trademarks of PDFlib GmbH. PDFlib licensees are granted the right to use the PDFlib name and logo in their product documentation. However, this is not required.

Adobe, Acrobat, PostScript, and XMP are trademarks of Adobe Systems Inc. AIX, IBM, OS/390, WebSphere, iSeries, and zSeries are trademarks of International Business Machines Corporation. ActiveX, Microsoft, OpenType, and Windows are trademarks of Microsoft Corporation. Apple, Macintosh and TrueType are trademarks of Apple Computer, Inc. Unicode and the Unicode logo are trademarks of Unicode, Inc. Unix is a trademark of The Open Group. Java and Solaris are trademarks of Sun Microsystems, Inc. HKS is a registered trademark of the HKS brand association: Hostmann-Steinberg, K+E Printing Inks, Schmincke. Other company product and service names may be trademarks or service marks of others.

PANTONE® colors displayed in the software application or in the user documentation may not match PANTONE-identified standards. Consult current PANTONE Color Publications for accurate color. PANTONE® and other Pantone, Inc. trademarks are the property of Pantone, Inc. © Pantone, Inc., 2003. Pantone, Inc. is the copyright owner of color data and/or software which are licensed to PDFlib GmbH to distribute for use only in combination with PDFlib Software. PANTONE Color Data and/or Software shall not be copied onto another disk or into memory unless as part of the execution of PDFlib Software.

PDFlib contains modified parts of the following third-party software:
ICClib, Copyright © 1997-2002 Graeme W. Gill
GIF image decoder, Copyright © 1990-1994 David Koblas
PNG image reference library (libpng), Copyright © 1998-2012 Glenn Randers-Pehrson
Zlib compression library, Copyright © 1995-2012 Jean-loup Gailly and Mark Adler
TIFFlib image library, Copyright © 1988-1997 Sam Leffler, Copyright © 1991-1997 Silicon Graphics, Inc.
Cryptographic software written by Eric Young, Copyright © 1995-1998 Eric Young (eay@cryptsoft.com)
Independent JPEG Group's JPEG software, Copyright © 1991-1998, Thomas G. Lane
Cryptographic software, Copyright © 1998-2002 The OpenSSL Project (www.openssl.org)
Expat XML parser, Copyright © 1998, 1999, 2000 Thai Open Source Software Center Ltd
ICU International Components for Unicode, Copyright © 1995-2012 International Business Machines Corporation and others

Reference sRGB ICC color profile data, Copyright (c) 1998 Hewlett-Packard Company

PDFlib contains the RSA Security, Inc. MD5 message digest algorithm.



# **Contents**

## 1 Programming Concepts 7

- 1.1 Option Lists 7
  - 1.1.1 Syntax 7
  - 1.1.2 Simple Data Types 9
  - 1.1.3 Fontsize and Action Data Types 12
  - 1.1.4 Color Data Type 13
  - 1.1.5 Geometric Data Types 15
- 1.2 Function Scopes 17
- 1.3 Logging 18

#### 2 General Functions 21

- 2.1 Exception Handling 21
- 2.2 Unicode Conversion 23
- 2.3 Global Options 25
- 2.4 Creating and Deleting PDFlib Objects 32
- 2.5 PDFlib Virtual File System (PVF) 34
- 2.6 PDF Object Creation API (POCA) 37

## 3 Document and Page Functions 41

- 3.1 Document Functions 41
- 3.2 Fetching PDF Documents from Memory 51
- 3.3 Page Functions 52
- 3.4 Layers 58

## 4 Font and Text Functions 63

- 4.1 Font Handling 63
- 4.2 Text Filter and Appearance Options 75
- 4.3 Simple Text Output 80
- 4.4 User-defined (Type 3) Fonts 84
- 4.5 User-defined 8-Bit Encodings 87

## 5 Text and Table Formatting 89

- 5.1 Single-Line Text with Textlines 89
- 5.2 Multi-Line Text with Textflows 95
- 5.3 Table Formatting 112

## 6 Object Fitting and Matchboxes 123

6.1 Object Fitting 123

_	6.2	Matchboxes 131
_	7	Graphics Functions 135
_	7.1	Graphics Appearance Options 135
	7.2	Graphics State 138
_	7.3	Coordinate System Transformations 142
	7.4	Path Construction 145
-	7.5	Painting and Clipping 149
_	7.6	Path Objects 151
_	8	Color Functions 157
	8.1	Setting Color 157
=	8.2	ICC Profiles 159
	8.3	Spot Colors 161
=	8.4	DeviceN Colors 162
_	8.5	Shadings and Shading Patterns 164
	8.6	Tiling Patterns 167
=	9	Image, SVG and Template Functions 169
=	9.1	Images 169
_	9.2	SVG Graphics 177
_	9.3	Templates 183
_	9.4	Common XObject Options 186
_	10	PDF Import (PDI) and pCOS Functions 191
	10.1	Document Functions 191
-	10.2	Page Functions 195
_	10.3	Other PDI Processing 201
	10.4	pCOS Functions 203
_	11	Block Filling Functions (PPS) 207
_	11.1	Rectangle Options for Block Filling Functions 207
	11.2	Textline and Textflow Blocks 208
_	11.3	Image Blocks 210
_	11.4	PDF Blocks 211
	11.5	Graphics Blocks 212
=	12	Interactive Features 213
_	12.1	Bookmarks 213
	12.2	Annotations 215

12.3	Form Fields 223
12.4	Actions 231
12.5	Named Destinations 236
12.6	PDF Packages and Portfolios 238
12.7	Geospatial Features 243
13	Multimedia Features 245
13.1	3D Artwork <i>245</i>
13.2	Asset and Rich Media Features 251
14	Document Interchange 259
14.1	Document Information Fields 259
14.2	XMP Metadata 261
14.3	Tagged PDF 262
14.4	Marked Content 268
14.5	Document Part Hierarchy 270
Α	List of all API Functions 273
В	List of all Options and Keywords 275
C	Revision History 291

Index 293

# 1 Programming Concepts

## 1.1 Option Lists

Option lists are a powerful yet easy method for controlling API function calls. Instead of requiring a multitude of function parameters, many API methods support option lists, or optlists for short. These are strings which can contain an arbitrary number of options. Option lists support various data types and composite data like lists. In most language bindings optlists can easily be constructed by concatenating the required keywords and

C language binding: you may want to use the *sprintf()* function for constructing optlists. Bindings

> .NET language binding: C# programmers should keep in mind that the AppendFormat() StringBuilder method uses the { and } braces to represent format items which will be replaced by the string representation of arguments. On the other hand, the *Append()* method does not impose any special meaning on the brace characters. Since the option list syntax makes use of the brace characters, care must be taken in selecting the AppendFormat() or Append() method appropriately.

#### 1.1.1 Syntax

**Formal option list syntax definition.** Option lists must be constructed according to following rules:

- ► All elements (keys and values) in an option list must be separated by one or more of the following separator characters: space, tab, carriage return, newline, equal sign '='.
- ► An outermost pair of enclosing braces is not part of the element. The sequence {} designates an empty element.
- ► Separators within the outermost pair of braces no longer split elements, but are part of the element. Therefore, an element which contains separators must be enclosed with braces.
- ► If an element contains brace characters these must be protected with a preceding backslash character.
- ► If an element contains a sequence of one or more backslash characters in front of a brace, each backslash in the sequence must be protected with another backslash
- ► Option lists must not contain binary zero values.

An option may have a list value according to its documentation in this PDFlib API Reference. List values contain one or more elements (which may themselves be lists). They are separated according to the rules above, with the only difference that the equal sign is no longer treated as a separator.

Note Option names (i.e. the key) never contain hyphen characters. Keep this in mind since the tables with option descriptions may sometimes contain long option names which are hyphenated. The hyphen must be omitted when supplying the option in an option list.

**Simple option lists.** In many cases option lists will contain one or more key/value pairs. Keys and values, as well as multiple key/value pairs must be separated by one or more whitespace characters (space, tab, carriage return, newline). Alternatively, keys can be separated from values by an equal sign '=':

To increase readability we recommend to use equal signs between key and value and whitespace between adjacent key/value pairs.

Since option lists will be evaluated from left to right an option can be supplied multiply within the same list. In this case the last occurrence will overwrite earlier ones. In the following example the first option assignment will be overridden by the second, and *key* will have the value *value2* after processing the option list:

```
key=value1 key=value2
```

**List values.** Lists contain one or more separated values, which may be simple values or list values in turn. Lists are bracketed with { and } braces, and the values in the list must be separated by whitespace characters. Examples:

A list may also contain nested lists. In this case the lists must also be separated from each other by whitespace. While a separator must be inserted between adjacent } and { characters, it can be omitted between braces of the same kind:

```
polylinelist={{10 20 30 40} {50 60 70 80}} (list containing two lists)
```

If the list contains exactly one list the braces for the nested list must not be omitted:

```
polylinelist={{10 20 30 40}}
(list containing one nested list)
```

**Nested option lists and list values.** Some options accept the type *option list* or *list of option lists*. Options of type *option list* contain one or more subordinate options. Options of type *list of option lists* contain one or more nested option lists. When dealing with nested option lists it is important to specify the proper number of enclosing braces. Several examples are listed below.

The value of the option *metadata* is an option list which itself contains a single option *filename*:

```
metadata={filename=info.xmp}
```

The value of the option *fill* is a list of option lists containing a single option list:

```
fill={{ area=table fillcolor={rgb 1 0 0} }}
```

The value of the option *fill* is a list of option lists containing two option lists:

```
fill={{ area=rowodd fillcolor={rgb 0 1 0} } { area=roweven fillcolor={rgb 1 0 0} }}
```

List containing one option list with a value that includes spaces:

```
attachments={{filename={foo bar.xml} }}
```

```
List containing three strings:
```

```
itemnamelist = { {Isaac Newton} {James Clark Maxwell} {Albert Einstein} }
```

List containing two keywords:

```
position={left bottom}
```

List containing different types (float and keyword):

```
position={10 bottom}
```

List containing one rectangle:

```
boxes={{10 20 30 40}}
```

List containing two polylines with percentages:

```
polygons = {{10 20 40 60 90 120}} {12 87 34 98 34% 67% 34% 7%}}
```

**Common traps and pitfalls.** This paragraph lists some common errors regarding option list syntax.

Braces are not separators; the following is wrong:

```
key1 {value1}key2 {value2} WRONG!
```

This will trigger the error message *Unknown option 'value2'*. Similarly, the following are wrong since the separators are missing:

```
 \begin{array}{lll} key\{value\} & WRONG! \\ key=\{\{value1\}\{value2\}\} & WRONG! \end{array}
```

Braces must be balanced; the following is wrong (see below for unquoted string syntax):

```
key={open brace {}
WRONG!
```

This will trigger the error message *Braces aren't balanced in option list 'key={open brace {} }*'. A single brace as part of a string must be preceded by an additional backslash character:

```
key={closing brace \} and open brace \{}
CORRECT!
```

A backslash at the end of a string value must be preceded by another backslash if it is followed by a closing brace character:

```
key={\value\}
key={\value\\}
CORRECT!
```

## 1.1.2 Simple Data Types

**String.** Strings are plain ASCII strings (or EBCDIC strings on EBCDIC platforms) which are generally used for non-localizable keywords. Strings containing whitespace or '=' characters must be bracketed with { and }:

```
password={ secret string }
contents={length=3mm} (string value containing one equal sign)
```

The characters { and } must be preceded by an additional \ character if they are supposed to be part of the string:

A backslash in front of the closing brace of an element must be preceded by a backslash character:

```
filename={C:\path\name\\} (string ends with a single backslash)
```

An empty string can be constructed with a pair or braces:

{}

Content strings, hypertext strings and name strings: these can hold Unicode content in various formats. Single bytes can be expressed by an escape sequence if the option *escapesequence* is set. For details on these string types and encoding choices for string options see the *PDFlib Tutorial*.

Non-Unicode capable language bindings: if an option list starts with a [EBCDIC-]UTF-8 BOM, each content, hypertext or name string of the option list is interpreted as a [EBC-DIC-]UTF-8 string.

**Unquoted string values.** In the following situations the actual characters in an option value may conflict with optlist syntax characters:

- ► Passwords or file names may contain unbalanced braces, backslashes and other special characters
- ► Japanese SJIS filenames in option lists (reasonable only in non-Unicode-capable language bindings)
- ► Supplying JavaScript code in options is problematic due to the use of { and } braces

In order to provide a simple mechanism for supplying arbitrary text or binary data which does not interfere with option list syntax elements, unquoted option values can be supplied along with a length specifier in the following syntax variants:

```
key[n]=value
key[n]={value}
```

The decimal number *n* represents the following:

- ▶ in Unicode-capable language bindings: the number of UTF-16 code units
- ► in non-Unicode aware language bindings: the number of bytes comprising the string

The braces around the string value are optional, but strongly recommended. They are required for strings starting with a space or other separator character. Braces, separators and backslashes within the string value are taken literally without any special interpretation.

Example for specifying a 7-character password containing space and brace characters. The whole string is surrounded by braces which are not part of the option value:

```
password[7]={ ab}c d}
```

If an option value in a nested option list is provided with a length count, the enclosing option list must also supply a length count, e.g.

```
fitannotation[34]={contents[19]={this is a brace '}'}}
```

**Unichar.** A Unichar is a single Unicode value where several syntax variants are supported: decimal values  $\geq$  10 (e.g. 173), hexadecimal values prefixed with x, X, ox, oX, or U+ (xAD, oxAD, U+ooAD), numerical references, character references, and glyph name references but without the '&' and ';' decoration (shy, #xAD, #173). Alternatively, literal characters can be supplied. Examples:

```
replacementchar=?
                                    (literal)
                                    (decimal)
replacementchar=63
                                    (hexadecimal)
replacementchar=x3F
replacementchar=0x3F
                                    (hexadecimal)
replacementchar=U+003F
                                    (Unicode notation)
replacementchar=euro
                                    (HTML character reference)
replacementchar=.question
                                    (standard glyph name reference)
                                    (font-specific glyph name reference)
replacementchar=.marina
```

Single characters which happen to be a number are treated literally, not as decimal Unicode values:

```
replacementchar=3 (U+0033 THREE, not U+0003!)
```

Unichars must be in the hexadecimal range *o-ox10FFFF* (decimal *o-1114111*). However, some options are restricted to the range o-oxFFFF (o-65535). This is noted in the respective option description.

**Unicode range.** A Unicode range identifies a contiguous range of Unicode characters via start and end characters of the range. The start and end values of a Unicode range must be separated by a minus sign '-' without any spaces, e.g.

```
forcechars={U+03AC-U+03CE}
```

**Boolean.** Booleans have the values *true* or *false*; if the value of a Boolean option is omitted, the value *true* is assumed. As a shorthand notation *noname* can be used instead of *name=false*:

```
embedding (equivalent to embedding=true)
noembedding (equivalent to embedding=false)
```

**Keyword.** An option of type keyword can hold one of a predefined list of fixed keywords. Example:

```
blendmode=overlay
```

For some options the value hold either a number or a keyword.

**Number.** Option list support several numerical types. Integer types can hold decimal and hexadecimal integers. Positive integers starting with x, X, ox, or oX specify hexadecimal values:

```
-12345
0
0xFF
```

Floats can hold decimal floating point or integer numbers; period and comma can be used as decimal separators for floating point values. Exponential notation is also supported. The following values are all equivalent:

```
size = -123.45
size = -123,45
size = -1.2345E2
size = -1.2345e+2
```

Percentages are numbers with a % character directly after the numerical value. Some options allow negative percentages:

```
leading=120%
topoffset=-20.5%
```

**Handle.** Handles identify various types of objects, e.g. fonts, images, ICC profiles or actions. Technically these are integer values which have been returned earlier by an API function. For example, an image handle is returned by <code>PDF\_load\_image()</code>. Handles must always be treated as opaque types; they must never be modified or created by the application directly (as opposed to using a handle returned by an API function). Handles must always be valid for the respective type of object. For example, an option which expects an image handle must not be supplied with a graphics handle, although both handles are integer types.

#### 1.1.3 Fontsize and Action Data Types

**Fontsize.** A fontsize can be defined in several ways which allow the size of text to be specified in absolute values, relative to some external entity, or relative to some font property. In general the fontsize must be different from 0 unless the option description mentions otherwise.

In the most common case a fontsize contains a single float value which specifies refers to units in the user coordinate system:

```
fontsize=12
```

The second variant contains a percentage, where the basis of the percentage depends on the context (e.g. the width of the fitbox for PDF\_fit\_textline()):

```
fontsize=8%
```

In the third variant, the fontsize is specified as an option list which must contain a keyword and a number. The keyword describes the desired font metric according to Table 1.1, and the number contains the desired size. PDFlib will calculate the proper fontsize so that the selected text metric matches the supplied value:

```
fontsize={capheight 5}
```

**Action list.** An action list specifies one or more actions. Each entry in the list consists of an event keyword (trigger) and a list of action handles which must have been created with <code>PDF\_create\_action()</code>. Actions will be performed in the listed order. The set of allowed events (e.g. *docopen*) and the type of actions (e.g. JavaScript) are documented separately for the respective options.

List containing a single trigger with three actions:

Table 1.1 Suboptions for options of type fontsize

option	description
ascender	The number is interpreted as ascender height.
bodyheight	The number is interpreted as minimum distance between baselines, i.e. descenders and ascenders of adjacent lines may exactly touch if this value is used as leading. This is the default behavior if no keyword is provided.
capheight	The number is interpreted as capital letter height.
xheight	The number is interpreted as lowercase letter height.

```
action={ activate={ 0 1 2 } }
```

List containing three triggers with one action for each:

action={ keystroke=0 format=1 validate=2 }

#### 1.1.4 Color Data Type

**Overview of color spaces.** You can specify the colors for filling and stroking paths and text characters. Colors can be specified in several color spaces (see PDFlib Tutorial for a full discussion of color spaces and values). Each item in the following list starts with the corresponding color space keyword for color options):

- ► gray: Gray values between o=black and 1=white;
- ► rgb: RGB triples, i.e. three values between o and 1 specifying the percentage of red, green, and blue; (o, o, o)=black, (1, 1, 1)=white. The commonly used RGB color values in the range 0-255 must be divided by 255 in order to scale them to the range 0-1 as required by PDFlib.
  - As an alternative to numerical RGB values you can specify RGB colors via their HTML names or hexadecimal values.
- ► cmyk: Four CMYK values between o = no color and 1 = full color, representing cyan, magenta, yellow, and black values; (o, o, o, o)=white, (o, o, o, 1)=black. Note that this is different from the RGB specification.
- ▶ iccbased (not for PDF setcolor()) and iccbasedgray/rgb/cmyk: ICC-based colors are based on an ICC profile.
- ► spotname: name of a predefined spot color and a tint value in the range o=no color to 1=maximum intensity.
  - Alternatively, the name of a custom spot color, a tint value, and an alternate representation in one of the other color spaces above.
- ► spot: handle for a predefined or custom spot color created with PDF makespotcolor() and a tint value.
- devicen: handle for a DeviceN color space created with PDF create devicen() and N tint values for the named colorants. Tint values are in the range o=no color to 1=maximum intensity.
- ► lab expects device-independent colors in the CIE L\*a\*b\* color space. Colors are specified by a luminance value in the range 0-100 and two color values a and b in the range -128 to 127. The a component ranges from green to red/magenta (negative values indicate green, positive values indicate magenta), and the b component ranges from blue to yellow (negative values indicate blue, positive values indicate yellow).

- ► pattern: shading pattern identified by a pattern handle. A shading pattern provides a gradual transition between two colors and can be created with PDF\_shading\_pattern() based on a shading handle created with PDF shading().
- ► pattern: tiling pattern identified by a pattern handle. A tiling pattern contains arbitrary text, vector graphics, or images which are repeatedly tiled across the area to be filled. Tiling patterns can be created with PDF begin pattern ext().

The default color for stroke and fill operations is black. The color space for this default color is selected automatically to match PDF/X and PDF/A color requirements.

**Color options.** Color options can be defined in three different forms: using an RGB color name, hexadecimal RGB values, or a flexible option list for colors in any color space.

Cookbook A full code sample for using RGB color values can be found in the Cookbook topic color/web colornames.

In the first form all valid color names from SVG 1.1 can be supplied directly to specify an RGB color or an sRGB color if the sRGB ICC profile has been selected, e.g.

strokecolor=pink

The color names are case-insensitive. A list of valid RGB color names can be found at the following location:

www.w3.org/TR/SVG11/types.html#ColorKeywords

In the second form a hash '#' character followed by any three pairs of hexadecimal digits *oo-FF* can be supplied to specify an RGB color value, e.g.

strokecolor=#FFCOCB

In the third form an color option list specified a color space and color value. A color option list contains a color space keyword and a list with a variable number of float values depending on the particular color space. Table 1.2 contains descriptions of color space keywords with examples. As detailed in the respective function descriptions, a particular option list may support only a subset of the color space keywords.

Cookbook A full code sample can be found in the Cookbook topic color/starter color.

Table 1.2 Keywords for the color data type in option lists

keyword	additional values	example
gray	single float value for the grayscale color space	{ gray 0.5 }
rgb	three float values for the RGB color space	{ rgb 1 0 0 }
(no keyword)	HTML color name or hexadecimal values for an RGB color	pink #FFCOCB
cmyk	four float values for the CMYK color space	{ cmyk 0 1 0 0 }
lab	three float values for the Lab color space	{ lab 100 50 30 }
spot	spot color handle created with PDF_makespotcolor(), followed by a float specifying the tint value	{ spot <handle> 0.8 }</handle>

Table 1.2 Keywords for the color data type in option lists

keyword	additional values	example
spotname	(up to 63 bytes; fewer Unicode characters depending on format and encoding) spot color name and a float specifying the tint value in the range o1	{ spotname {PANTONE 281 U} 0.5 }
spotname	Similar to the simple form of spotname above, but a color value can be added to specify the alternate color for a custom spot color (i.e. a spot color name which is not known internally to PDFlib). If multiple options define the same custom spot color name all definitions must be consistent (i.e. define the same alternate color).	{ spotname {PDFlib Blue} 0.5 { lab 100 50 30 } }
devicen	DeviceN color space handle created with PDF_create_devicen() followed by N float values for the tint values of the colorants in the range o1.	{ devicen <handle> 0.8 0.9 } { devicen <handle> 0 0 0.1 0.2}</handle></handle>
iccbased	ICC profile handle or keyword srgb, plus 1, 3 or 4 color values depending on the type of ICC profile (gray, RGB, or CMYK). The srgb keyword must not be used in document scope.	<pre>{ iccbased <handle> 0.5 } { iccbased <handle> 0 0 0.75 } { iccbased srgb 0 0 0.75 } { iccbased <handle> 0 0 0.3 1 }</handle></handle></handle></pre>
iccbasedgray	single float value referring to an ICC profile selected with the option iccprofilegray	{ iccbasedgray 0.5 }
iccbasedrgb	three float values value referring to an ICC profile selected with the option {\it iccprofilergb}	{ iccbasedrgb 1 0 0 }
iccbasedcmyk	four float values value referring to an ICC profile selected with the option {\it iccprofilecmyk}	{ iccbasedcmyk 0 1 0 0 }
pattern	shading pattern handle created with PDF_shading_pattern()	{ pattern <handle> }</handle>
pattern	tiling pattern handle created with PDF_begin_pattern_ext()	{ pattern <handle> }</handle>
none	specifies the absence of color	none

## 1.1.5 Geometric Data Types

**Line.** A line is a list of four float values specifying the x and y coordinates of the start and end point of a line segment. The coordinate system for interpreting the coordinates (default or user coordinate system) varies depending on the option, and is documented separately:

```
line = {10 40 130 90}
```

**Polyline.** A polyline is a list containing an even number n of float values with n>2. Each pair in the list specifies the x and y coordinates of a point; these points will be connected by line segments. The coordinate system for interpreting the coordinates (default or user coordinate system) varies depending on the option, and is documented separately:

```
polyline = {10 20 30 40 50 60}
```

The following option lists are equivalent:

```
polyline = {10 20 30r 40r 50r 60r}
polyline = {10 20 40 60 90 120}
```

Quadrilaterals are a special type of polylines: these are rectangles which may be rotated and for which exactly four points must be specified.

Another special type are polygons: these are polylines which will automatically be closed by a line segment.

**Rectangle.** A rectangle is a list of four float values specifying the *x* and *y* coordinates of the lower left and upper right corners of a rectangle. The coordinate system for interpreting the coordinates (default or user coordinate system) varies depending on the option, and is documented separately. Some options accept percentages, where the basis for the percentage depends on the context (e.g. the fitbox of a Textflow). Relative coordinates can be supplied by adding the suffix *r* immediately after a number. Within a coordinate list a relative coordinate relates to the previous *x* or *y* coordinate. Relative coordinates at the beginning of a list relate to the origin, i.e. they are absolute coordinates. Examples:

```
cropbox={ 0 0 500 600 }
box={40% 30% 50% 70%}
```

The following options are equivalent:

```
box={12 34 56r 78r}
box={12 34 68 112}
```

**Circle.** A circle is specified as a list of four float values where the first pair specifies the *x* and *y* coordinates of the center, and the second pair specifies the *x* and *y* coordinates of an arbitrary point on the circle. The coordinate system for interpreting the coordinates (default or user coordinate system) varies depending on the option, and is documented separately:

```
circle={200 325 200 200}
```

**Curve list.** A curve list consists of two or more connected third-order Bézier curve segments. A Bézier curve is specified by four control points. The first control point is the starting point and the fourth point is the end point of the curve. The second and third point control the shape of the curve. In a curve list the last point of a segment serves as the first point for the next segment:

```
curve={200 700 240 600 80 580 400 660 400 660 440 620}
```

The last control point will become the new current point after drawing the curves.

# 1.2 Function Scopes

PDFlib applications must obey certain structural rules which are easy to understand. For example, you obviously begin a document before ending it. PDFlib enforces correct ordering of function calls with a strict scoping system. The scope definitions can be found in Table 1.3. All API function descriptions specify the allowed scope for each function. Calling a function outside of the allowed scopes results in an exception. You can query the current scope with the *scope* keyword of *PDF get\_option()*.

Table 1.3 Function scope definitions

scope name	definition
path	started by one of PDF_moveto(), PDF_circle(), PDF_arc(), PDF_arcn(), PDF_rect(), PDF_ellipse() or PDF_elliptical_arc(); terminated by any of the functions in Section 7.5, »Painting and Clipping«, page 149
page	between PDF_begin_page_ext() and PDF_end_page_ext(), but outside of path scope
template	between PDF_begin_template_ext() and PDF_end_template_ext(), but outside of path scope
pattern	between PDF_begin_pattern_ext() and PDF_end_pattern(), but outside of path scope
font	between PDF_begin_font() and PDF_end_font(), but outside of glyph scope
glyph	between PDF_begin_glyph_ext() and PDF_end_glyph(), but outside of path scope
document	between PDF_begin_document() and PDF_end_document(), but outside of page, path, glyph, template, pattern, and font scope
object	during the lifetime of the PDFlib object, but outside of document scope; in the C, Cobol and RPG language bindings between PDF_new() and PDF_delete(), but outside of document scope

# 1.3 Logging

The logging feature can be used to trace API calls. The contents of the log file may be useful for debugging purposes, or may be requested by PDFlib GmbH support. Logging options can be supplied in the following ways:

► As an option list for the global *logging* option of *PDF\_set\_option()*, e.g.:

```
p.set_option("logging={filename=trace.log remove}");
```

► In an environment variable called *PDFLIBLOGGING*. This will activate the logging output starting with the very first call to one of the API functions.

Table 1.4 Suboptions for the logging option

option	description			
(empty list)	Enable log output			
disable	(Boolean) Disable logging output			
enable	(Boolean) Enable logging output			
filename	(String) Name of the log file; stdout and stderr will be recognized as special names. On CICS this option will be ignored, and logging output will always be written to stderr. Output will be appended to any existing contents. Default:  pdflog on z/OS  PDFlib.log on OS X/macOS and iSeries  \PDFlib.log on Windows  /tmp/PDFlib.log on all other systems  The log file name can alternatively be supplied in an environment variable called PDFLIBLOGFILE.			
flush	(Boolean) If true, the log file will be closed after each output, and reopened for the next output to make sure that the output will actually be flushed. This may be useful when chasing program crashes where the log file is truncated, but significantly slows down processing. If false, the log file will be opened only once. Default: false			
includepid	(Boolean; not on MVS) Include the process id in the log file name. This should be enabled if multiple processes use the same log file name. Default: false			
includetid	(Boolean; not on MVS) Include the thread id in the log file name. This should be enabled if multiple threads in the same process use the same log file name. Default: false			
includeoid	(Boolean; not on MVS) Include the object id in the log file name. This should be enabled if multiple PDFlib objects in the same thread use the same log file name. Default: false			
remove	(Boolean) If true, an existing log file will be deleted before writing new output. Default: false			
removeon- success	(Boolean) Remove the generated log file in PDF_delete() unless an exception occurred. This may be useful for analyzing occasional problems in multi-threaded applications or problems which occur only sporadically. It is recommended to combine this option with includepid/includetid/includeoid as appropriate.			
stringlimit	(Integer) Limit for the number of characters per line, or o for unlimited. Default: o			

Table 1.4 Suboptions for the logging option

		2 2 2 2 2 2 2 2 2 2 2 2 2 2 2 2 2 2 2 2		
option	description			
classes	(Option list) List containing options of type integer, where each option describes a logging class and the corresponding value describes the granularity level. Level o disables a logging class, positive numbers enable a class. Increasing levels provide more and more detailed output. The following options are provided (default: {api=1 warning=1}):			
	api Log all API calls with their function parameters and results. If api=2 a timestamp will be created in front of all API trace lines, and deprecated functions and options will be marked.			
	filesearch Log all attempts related to locating files via SearchPath or PVF.			
	resource	Log all attempts at locating resources via Windows registry, UPR definitions as well as the results of the resource search.		
	tagging	Structure element (tag) operations		
	user	User-specified logging output supplied with the userlog option.		
	warning	Log all PDFlib warnings, i.e. error conditions which can be ignored or fixed internally. If warning=2 messages from functions which do not throw any exception, but hook up the message text for retrieval via PDF_get_errmsg(), and the reason for all failed attempts at opening a file (searching for a file in searchpath) will also be logged.		

# **2 General Functions**

# 2.1 Exception Handling

Table 2.1 details the relevant option for this section. This option is supported by many functions as indicated in the corresponding option list descriptions. It can also be supplied as global option to *PDF* set option() (see Section 2.3, »Global Options«, page 25).

Table 2.1 Exception-related option for PDF\_set\_option()

Table 2.1 Exception-related option for PDF_set_option()			
option	description		
errorpolicy	can be ov	t) Controls the error behavior of functions which return a value. The global option errorpolicy verridden by the errorpolicy option of many functions, and serves as default for this option. It is default: legacy):	
	legacy	(Deprecated) Some functions return an error code, while others throw an exception according to the respective API description.	
	return	If a processing error occurs the function will return. Functions which can return an error code (e.g. PDF_load_image()) return -1 (in PHP: o). Functions which return result strings (e.g. PDF_fit_table()) return the string_error. Application developers must check the return value against -1 (in PHP: o) or _error to detect error situations. In case of an error a detailed description can be queried with PDF_get_errmsg(). This setting is recommended for new applications.  Even with errorpolicy=return an exception is thrown if a syntactic error in an option list is found or the PDF output cannot be written.	
	exception	If an error occurs the function will throw an exception. The exception must be caught in client code. The partial PDF output generated so far is unusable and must be discarded (this can be automated with the removefragments document option).	

C++ Java C# int get errnum()

Perl PHP int get\_errnum()

C int PDF\_get\_errnum(PDF \*p)

Get the number of the last thrown exception or the reason of a failed function call.

*Returns* The error code of the most recent error condition.

Scope Between an exception thrown by PDFlib and the death of the PDFlib object. Alternatively, this function may be called after a function returned a -1 (in PHP: o) error code, but

before calling any other function except those listed in this section.

Bindings In C++, Java, Objective-C, .NET, PHP and REALbasic/Xojo this function is also available as

get errnum() in the PDFlibException object.

C++ Java C# String get errmsg() Perl PHP string get errmsg() C const char \*PDF get errmsg(PDF \*p) Get the text of the last thrown exception or the reason of a failed function call. Returns Text containing the description of the most recent error condition. Scope Between an exception thrown by PDFlib and the death of the PDFlib object. Alternatively, this function may be called after a function returned a -1 (in PHP: o) error code, but before calling any other function except those listed in this section. Bindings In C++, Java, Objective-C, .NET, PHP and REALbasic/Xojo this function is also available as get errmsq() in the PDFlibException object. C++ Java C# String get apiname() Perl PHP string get apiname() C const char \*PDF get apiname(PDF \*p) Get the name of the API function which threw the last exception or failed. The name of the API function which threw an exception, or the name of the most re-Returns cently called function which failed with an error code. Between an exception thrown by PDFlib and the death of the PDFlib object. Alternatively, this function may be called after a function returned a -1 (in PHP: o) error code, but before calling any other function except those listed in this section. In C++, Java, Objective-C, .NET, PHP and REALbasic/Xojo this function is also available as Bindings *get apiname()* in the *PDFlibException* object. C++ void \*get opaque() C void \*PDF get opaque(PDF \*p) Fetch the opaque application pointer stored in PDFlib. Returns The opaque application pointer stored in PDFlib which has been supplied in the call to PDF new2(). Details PDFlib never touches the opaque pointer, but supplies it unchanged to the client. This may be used in multi-threaded applications for storing private thread-specific data within the PDFlib object. It is especially useful for thread-specific exception handling. Scope any

Bindings Only available in the C and C++ bindings.

#### 2.2 Unicode Conversion

C++ string convert to unicode(string input format, string input, string optlist)

Java string convert to unicode(string inputformat, byte[] input, string optlist)

Perl PHP string convert\_to\_unicode(string inputformat, string input, string optlist)

C const char \*PDF convert to unicode(PDF \*p,

const char \*inputformat, const char \*input, int inputlen, int \*outputlen, const char \*optlist)

Convert a string in an arbitrary encoding to a Unicode string in various formats.

inputformat Unicode text format or encoding name specifying interpretation of the input string:

- ▶ Unicode text formats: utf8, ebcdicutf8, utf16, utf16le, utf16be, utf32
- ► Only if the font option is specified: builtin, glyphid
- ► All internally known 8-bit encodings, encodings available on the host system, and the CJK encodings cp932, cp936, cp949, cp950
- ► The keyword *auto* specifies the following behavior: if the input string contains a UTF-8 or UTF-16 BOM it will be used to determine the appropriate format, otherwise the current system codepage is assumed.

*input* String (in COM: Variant; in REALbasic/Xojo: MemoryBlock) to be converted to Unicode.

*inputlen* (C language binding only) Length of the input string in bytes. If *inputlen=o* a null-terminated string must be provided.

outputlen (C language binding only) C-style pointer to a memory location where the length of the returned string (in bytes) will be stored.

optlist An option list specifying options for input interpretation and Unicode conversion:

- ► Text filter options according to Table 4.6: *charref, escapesequence*
- ► Unicode conversion options according to Table 2.2: bom, errorpolicy, font, inflate, outputformat

A Unicode string created from the input string according to the specified parameters and options. If the input string does not conform to the specified input format (e.g. invalid UTF-8 string) an empty output string will be returned if errorpolicy=return, and an exception will be thrown if *errorpolicy=exception*.

Details This function may be useful for general Unicode string conversion. It is provided for the benefit of users who work in environments without suitable Unicode converters.

Scope any

Bindings

C binding: the returned strings will be stored in a ring buffer with up to 10 entries. If more than 10 strings are converted, the buffers will be reused, which means that clients must copy the strings if they want to access more than 10 strings in parallel. For example, up to 10 calls to this function can be used as parameters for a printf() statement since the return strings are guaranteed to be independent if no more than 10 strings are used at the same time.

Non-Unicode-capable language bindings: this function can be used to create name strings and option lists in non-Unicode aware language bindings. It creates the required BOM with the options <code>bom=optimize</code> and <code>outputformat=utf8</code>.

C++ binding: The parameters *inputformat* and *optlist* must be passed as *wstrings* as usual, while *input* and returned data must have type *string*.

Table 2.2 Options for PDF\_convert\_to\_unicode()

option	description	
bom	(Keyword; will be ignored for outputformat=utf32) Policy for adding a byte order mark (BOM) to the output string. Supported keywords (default: none):	
	add Add a BOM.	
	keep Add a BOM if the input string has a BOM.	
	none Don't add a BOM.	
	optimize Add a BOM except if output format=utf8 or ebcdicutf8 and the output string contains only characters in the range < U+007F.	
errorpolicy	(Keyword) Behavior in case of conversion errors (default: the value of the errorpolicy global option, see Table 2.1):	
	<b>return</b> The replacement character will be used if a character reference cannot be resolved or a code or glyph ID doesn't exist in the specified font. An empty string will be returned in case of conversion errors.	
	exception An exception will be thrown in case of conversion errors.	
font	(Font handle; required for inputformat=builtin and glyphid) Apply font-specific conversion according to the specified font.	
inflate	(Boolean; only for inputformat=utf8) If true, an invalid UTF-8 input string will not trigger an exception, but rather an inflated byte string in the specified output format will be generated. The inflated string contains Unicode characters which correspond to the ASCII interpretation of the bytes in the input string. This may be useful for debugging. Default: false	
output- format	(Keyword) Unicode text format of the generated string: utf8, ebcdicutf8, utf16, utf16le, utf16be, utf32. An empty string is equivalent to utf16. Default: utf16	
	Unicode-capable language bindings: the output format will be forced to utf16.	
	C++ language binding: only the following output formats are allowed: ebcdicutf8, utf8, utf16, utf32.	

## 2.3 Global Options

PDFlib offers various global options for controlling the library and the appearance of the PDF output. These options retain their settings across the life span of the PDFlib object, or until they are explicitly changed by the client.

C++ Java C# void set\_option(String optlist)

Perl PHP set\_option(string optlist)

C void PDF\_set\_option(PDF \*p, const char \*optlist)

Set one or more global options.

*optlist* An option list specifying global options according to Table 2.3. The following options can be used:

- ► Options for resource handling and resource categories according to Table 2.3: CMap, Encoding, enumeratefonts, FontAFM, FontnameAlias, FontOutline, FontPFM, HostFont, ICCProfile, resourcefile, saveresources, searchpath
- ► Options for file handling and licensing according to Table 2.3: avoiddemostamp, filenamehandling, license, licensefile
- ► Text filter options according to Table 2.3: charref,escapesequence, glyphcheck, stringformat, textformat
- Options for interactive elements according to Table 2.3: hypertextencoding, hypertextformat, usehypertextencoding, usercoordinates
- ► Other options according to Table 2.3: asciifile, autospace, compress, kerning, logging, shutdownstrategy, usehostfonts, userlog
- ► Option for error handling according to Table 2.1: errorpolicy
- ► Options for color handling according to Table 2.3 and Table 8.2: iccprofilecmyk, iccprofilegray, iccprofilergb

Details Except for resource category options new values override previously set option values.

The following options provide default values for the same-named text options (see Table 4.6 and Table 4.7):

charref, escapesequence, glyphcheck, kerning, textformat

At the same time these options change the options of the same name in the current text state. It is recommended to set options for content strings only in PDF\_set\_text\_option() to avoid unwanted side effects.

Scope any, but restricted scopes apply to some options

Table 2.3 Global options for PDF\_set\_option()

option	description
asciifile	(Boolean; only supported on i5/iSeries and zSeries). Expect text files (PFA, AFM, UPR, encodings) in ASCII encoding. Default: true on i5/iSeries; false on zSeries
autospace	If true and the current font contains a glyph for U+0020, PDFlib will automatically add a space character after each text output. This may be useful for generating Tagged PDF. Note that adding spaces changes the current text position. Default: false
avoiddemo- stamp	(Boolean) If true, an exception will be thrown when no valid license key was found; if false, a demo stamp will be created on all pages. This option must be set before the first call to PDF_begin_document(). Default: false

Table 2.3 Global options for PDF set option()

Table 2.3 Glob	al options for PDF_set_option()
option	description
charref	(Boolean) If true, enable substitution of numeric and character entity references and glyph name references for all content, name and hypertext strings. In order to avoid character reference substitution in places where it is not desired (e.g. file names) it is recommended to set this option for content strings only in PDF_set_text_option(); see PDFlib Tutorial for details. Default: false
СМар	(List of pairs of name strings) List of key/value pairs for a resource definition separated by whitespace or equal signs '=' (see PDFlib Tutorial for details). Multiple calls add new entries to the internal list.
compress	(Integer) Compression level from 0=no compression, 1=best speed, etc. to 9=best compression. This option does not affect image data handled in passthrough mode. Default: 6. Scope: any except object
Encoding	(List of pairs of name strings) List of key/value pairs for a resource definition separated by whitespace or equal signs '=' (see PDFlib Tutorial for details). Multiple calls add new entries to the internal list.
enumerate- fonts	(Boolean) If true, PDFlib will search for font outline files in all directories which can be accessed via the SearchPath resource. This may take significant time if a large number of fonts is accessible, and should therefore be used with care. The generated resource list can be saved to a file with the saveresources option. The recommended strategy is to create and save the resource list only if the number of accessible fonts has changed, and not for each generated document or for each PDFlib object.  For each valid font outline file PDFlib determines the font-family, font-weight and font-style names and synthesizes an API font name according to the following scheme: <font-family>[, <font-weight>][, font-style]  PDFlib creates a FontOutline resource of the form <fontname>=<pathname> which connects the artificial font name with the full path name of the font. For PostScript Type 1 fonts the corresponding FontAFM or FontPFM resource will be created as well. In addition to the API font name PDFlib creates a Fontname-Alias resource with the PostScript name of the font if it is different from the artificial name:  <postscript fontname="">=<a contains="" corresponding="" fontname="" texture="" the=""></a></postscript></pathname></fontname></font-weight></font-family>
	As a result, the font can be loaded via the artificial font name or its PostScript name. Default: false
escape- sequence	(Boolean) If true, enable substitution of escape sequences in all content, name and hypertext strings. In order to avoid escape sequence substitutions in places where it is not desired (e.g. file names) it is recommended to set this option for content strings only in PDF_set_text_option(); Default: false
filename- handling	(Keyword) Indicates the encoding of file names. File names supplied as function parameters without UTF-8 BOM in non-Unicode aware language bindings are interpreted according to this option to guard against characters which would be illegal in the file system and to create a Unicode version of the file name. An error occurs if the file name contains characters outside the specified encoding. Default: unicode on Windows and OS X/macOS, auto on i5/iSeries, otherwise honorlang:  ascii 7-bit ASCII  basicebcdic Basic EBCDIC according to code page 1047, but only Unicode values <= U+007E  basicebcdic_37  Basic EBCDIC according to code page 0037, but only Unicode values <= U+007E  honorlang (Not on i5/iSeries) The environment variables LC_ALL, LC_CTYPE and LANG are interpreted The codeset specified in LANG is applied to file names if it is available.  legacy Use host encoding to interpret the file name  unicode Unicode encoding in (EBCDIC-) UTF-8 format  all valid encoding names  Any encoding recognized by PDFlib (see Table 4.2) except CMaps, glyphid and builtin
FontAFM	(List of pairs of name strings) List of key/value pairs for a resource definition separated by whitespace or
	equal signs '=' (see PDFlib Tutorial for details). Multiple calls add new entries to the internal list.
Fontname- Alias	(List of pairs of name strings) List of key/value pairs for a resource definition separated by whitespace or equal signs '=' (see PDFlib Tutorial for details). Multiple calls add new entries to the internal list.

Table 2.3 Global options for PDF set option()

Table 2.3 Global options for PDF_set_option()	
option	description
FontOutline	(List of pairs of name strings) List of key/value pairs for a resource definition separated by whitespace or equal signs '=' (see PDFlib Tutorial for details). Multiple calls add new entries to the internal list.
FontPFM	(List of pairs of name strings) List of key/value pairs for a resource definition separated by whitespace or equal signs '=' (see PDFlib Tutorial for details). Multiple calls add new entries to the internal list.
glyphcheck	(Keyword) See Table 4.6 for a description. It is recommended to set this option for content strings only in PDF_set_text_option(); see PDFlib Tutorial for details. Default: replace
HostFont	(List of pairs of name strings) List of key/value pairs for a resource definition separated by whitespace or equal signs '=' (see PDFlib Tutorial for details). Multiple calls add new entries to the internal list.
hypertext- encoding	(String; only for non-Unicode-capable language bindings) Encoding for hypertext strings. An empty string is equivalent to unicode. Default: auto
hypertext- format	(Keyword; only for non-Unicode-capable language bindings) Format for hypertext strings as function parameters. Supported keywords are bytes, utf8, ebcdicutf8, utf16, utf16le, utf16be, and auto. Default: auto
ICCProfile	(List of pairs of name strings) List of key/value pairs for a resource definition separated by whitespace or equal signs '=' (see PDFlib Tutorial for details). Multiple calls add new entries to the internal list.
iccprofilecmyk iccprofilegray iccprofilergb	(ICC profile handle) ICC profile which specifies a CMYK, Gray, or RGB color space for use with the icc-basedcmyk/gray/rgb color options. Default: no ICC color space
kerning	$(Boolean) \ If \verb true , enable  kerning  for fonts  which have been opened  with the \verb teadkerning  option; disable  kerning  otherwise. Default: \verb true $
license	(String) License key for PDFlib, PDFlib+PDI, or PPS (see PDFlib Tutorial for details). The key can be set before the first call to PDF_begin_document(). Use the avoiddemostamp option to make sure that missing license keys will not accidentally result in a demo stamp.
licensefile	(Name string) Name of a file containing the license key (see PDFlib Tutorial for details). The license file can only be set once before the first call to PDF_begin_document().
logging	(Option list) Logging options according to Table 1.4
maxfile- handles	(Unsupported; implemented on Windows only) New maximum for the number of simultaneously open files (in the C runtime). The number must be greater or equal than 20 and less or equal than 2048. An exception will be thrown if the new value is not accepted by the C runtime. Scope: object
resourcefile	(Name string) Relative or absolute file name of the PDFlib UPR resource file. The resource file will be loaded immediately before the first access to any resource. Existing resources will be kept; their values are overridden by new ones if they are set again.
saveresources	(Option list) Save the current resource list to a file. The following option is supported:  filename The name of the resource file to which the resource list will be saved. Default: pdflib.upr
searchpath	(List of name strings) One or more relative or absolute path name(s) of directories containing files to be read. The search path can be set multiply; the entries will be accumulated and used in least-recently-set order (see PDFlib Tutorial for details). It is recommended to use double braces even for a single entry to avoid problems with directory names containing space characters. An empty string list (i.e. {{}} ) deletes all existing search path entries including the default entries. On Windows the search path can also be set via a registry entry. Default: platform-specific, see PDFlib Tutorial

Table 2.3 Global options for PDF set option()

option	description
shutdown- strategy	(Integer) Strategy for releasing global resources which are allocated once for all PDFlib objects. Each global resource is initialized on demand when it is first needed. This option must be set to the same value for all PDFlib objects in a process; otherwise the behavior is undefined (default: o):
	• A reference counter keeps track of how many PDFlib objects use the global resources. When the last PDFlib object is deleted the resources are released.
	The resources are kept until the end of the process. This may slightly improve performance, but requires more memory after the last PDFlib object is deleted.
stringformat	(Keyword; only for non-Unicode-capable language bindings) Format used to interpret all strings at the API, i.e. name strings, content strings, hypertext strings and option lists. Supported keywords (default: legacy):
	ebcdicutf8 (Only on 15/iSeries and zSeries) All strings and option lists are expected in EBCDIC-UTF-8 format with or without BOM.
	<b>legacy</b> Name strings, content strings, hypertext strings and option lists are treated according to the textformat, hypertextformat and hypertextencoding options.
	(Not on i5/iSeries and zSeries) All strings and option lists are expected in UTF-8 format with or without BOM. The options textformat, hypertextformat and hypertextencoding are not allowed. The Textflow option fixedtextformat is forced to true. Legacy CJK CMaps can not be used for loading fonts. In the C language binding name strings as function parameters are still interpreted as UTF-16 strings if the length parameter is supplied with a value larger than o. Use PDF_convert_to_unicode() to convert strings in 8-bit encodings to UTF-8.
user- coordinates	(Boolean) If false, coordinates for hypertext rectangles are expected in the default coordinate system; otherwise the current user coordinate system will be used. Default: false
userlog	String which will be copied to the log file
usehostfonts	(Boolean) If true, host fonts are included in the font search. Default: true
usehypertext- encoding	(Boolean; only for non-Unicode-capable language bindings) If true, the encoding specified in the hypertextencoding option will also be used for name strings. If false, the encoding for name strings without UTF-8 BOM is host. Default: false
textformat	(Keyword; only for non-Unicode capable language bindings) Format used to interpret content strings. Supported keywords: bytes, utf8, ebcdicutf8 (only on i5/iSeries and zSeries), utf16, utf16le, utf16be, and auto. Default: auto

\_C++ Java C# double get\_option(String keyword, String optlist)

Perl PHP float get\_option(string keyword, string optlist)

C double PDF\_get\_option(PDF \*p, const char \*keyword, const char \*optlist)

Retrieve some option or other value.

**keyword** Keyword specifying the option to retrieve. The keywords below are supported; see description of *PDF\_set\_option()*, *PDF\_set\_text\_option()* and *PDF\_set\_graphics\_option()* regarding their meaning. Keywords for which no corresponding option exists are described in Table 2.4:

- ► Keywords for the string index of the *n*-th entry of the specified resource, where *n* corresponds to the *resourcenumber* option:

  Encoding FontASM Fontage Align FontOutling FontBSM HastFont ICCProfile
  - Encoding, FontAFM, FontnameAlias, FontOutline, FontPFM, HostFont, ICCProfile, searchpath
- Keywords for Boolean option values return 1 for true or o for false:
   asciifile, autospace, avoiddemostamp, charref, decorationabove, escapesequence, fakebold,

- kerning, overline, pdi, preserveoldpantonenames strikeout, tagged, topdown, underline, usercoordinates, usehostfonts, usehypertextencoding
- ► Keywords for integer and float option values: charspacing, compress, ctm\_a, ctm\_b, ctm\_c, ctm\_d, ctm\_e, ctm\_f, currentx, currenty, icccomponents, flatness, font, fontsize, horizscaling, iccprofilecmyk, iccprofilegray, iccprofilergb, italicangle, leading, linecap, linejoin, linewidth, major, maxfilehandles, minor, miterlimit, pageheight, pagewidth, revision, scope, textrendering, textrise, textx, texty, underlineposition, underlinewidth, wordspacing
- ► Keywords returning a string index for an option value or -1 if the string value is not available: cliprule, errorpolicy, filenamehandling, fillrule, glyphcheck, hypertextencoding, hypertext-format, resourcefile, scope, textformat
- ► Keywords for querying the current structure element (only in Tagged PDF mode): activeitemid, activeitemindex, activeitemisinline, activeitemkidcount, activeitemname, activeitemstandardname

Table 2.4 Additional keywords for PDF\_get\_option()

keyword	description
activeitemid	(Integer) Item id of the currently active structure item. This may be used with PDF_activate_item() or the parent suboption of PDF_begin_item() and the tag option1 is returned if no root element has been created yet. Scope: document, page
activeitem- index	(Integer) Zero-based index of the currently active structure item within its parent. This may be used with the index tag option. If the current item is a pseudo element or the root element or no root element has been created yet -1 is returned. Scope: document, page
activeitem- isinline	(Integer) 1 if the currently active structure item is an inline element, o otherwise Scope: document, page
activeitem- kidcount	(Integer) Number of child elements of the currently active structure element created up to this point (not counting pseudo elements)1 is returned if no root element has been created yet. Scope: document, page
activeitem- name	String index for the type name of the currently active structure element or pseudo element, or -1 if no root element has been created yet. Scope: document, page
activeitem- standard- name	String index for the standard element type name to which the currently active item is role mapped, or -1 if no root element has been created yet or the current item is a custom element for which no role mapping is available. If no rolemap is active the original type name is returned. Scope: document, page
ctm_a ctm_b ctm_c ctm_d ctm_e ctm_f	(Float) The components of the current transformation matrix (CTM) for vector graphics. Scope: page, pattern, template, glyph, path
currenty	(Float) The x or y coordinate (in units of the current coordinate system), respectively, of the current point. Scope: page, pattern, template, glyph, path
icccomponents	(Integer) Number of color components in the ICC profile referenced by the handle provided in the iccprofile option
major minor revision	(Integer) Major, minor, or revision number of PDFlib, respectively. Scope: any, null <sup>1</sup>
pageheight pagewidth	(Float) Page size of the current page (dimensions of the MediaBox), template or glyph. Scope: any except object

Table 2.4 Additional keywords for PDF get option()

keyword	description
pdi	(Integer) Returns 1 if PDI has been included when building the underlying library. This is true for all combined PDFlib, PDFlib+PDI, and PPS binaries distributed by PDFlib GmbH, regardless of the license key. Otherwise it returns o. Scope: any, null <sup>1</sup>
scope	(Integer) String index for the name of the current scope (see Table 1.3)
textx texty	(Float) The x or y coordinate of the current text position. Scope: page, pattern, template, glyph

<sup>1.</sup> C language binding: may be called with a PDF \* argument of NULL or o

optlist Option list specifying an option according to Table 2.5.

Returns The value of some option as requested by *keyword*. If no value for the requested keyword is available, the function returns -1. If the requested keyword produces text, a string index is returned, and the corresponding string must be retrieved with PDF\_get\_string().

Scope any, but restricted scopes apply to some keywords

Table 2.5 Options for PDF\_get\_option()

option	description
textstate	(Boolean) If true, the values of the following options will be retrieved from the current text state, otherwise from the global options, (default: false): charref, escapesequence, glyphcheck, kerning, textformat
iccprofile	(ICC profile handle; must not refer to an output intent ICC profile) ICC profile for use with the icccomponents keyword
resource- number	(Integer) Number of the resource to be retrieved; resources are numbered starting with 1. Default: 1

C++ Java C# String get\_string(int idx, String optlist)

Perl PHP string get string(int idx, string optlist)

C const char \*PDF get string(PDF \*p, int idx, const char \*optlist)

Retrieve a string value.

idx String index returned by one of the PDF\_get\_option() or PDF\_info\_\*() functions, or-1 if an option is supplied.

optlist An option list specifying options according to Table 2.6.

Returns The value of some string as requested by idx and optlist.

*Scope* Depends on the requested option.

Bindings C: The returned string is valid until the next call to any API function.

Table 2.6 Option for PDF\_get\_string()

option	description
version	(Boolean) Full PDFlib version string in the format <major>.<minor>.<revision>, possibly suffixed with additional qualifiers such as beta, rc, etc. Scope: any, null<sup>1</sup></revision></minor></major>

1. C language binding: may be called with a PDF  $^{\ast}$  argument of NULL or o

## 2.4 Creating and Deleting PDFlib Objects

#### C PDF \*PDF\_new(void)

Create a new PDFlib object.

Details This function creates a new PDFlib object, using PDFlib's internal default error handling and memory allocation routines.

Returns A handle to a PDFlib object which is to be used in subsequent PDFlib calls. If this function doesn't succeed due to unavailable memory it returns NULL or throws an exception.

Scope null; this function starts object scope, and must always be paired with a matching PDF\_delete() call.

Bindings C: In order to load the PDFlib DLL dynamically at runtime use PDF\_new\_dl(). PDF\_new\_dl() returns a pointer to a PDFlib\_api structure filled with pointers to all PDFlib API functions. If the DLL cannot be loaded, or a mismatch of major or minor version number is detected, NULL will be returned.

Other language bindings: this function is not available since it is hidden in the PDFlib constructor.

C PDF \*PDF\_new2(void (\*errorhandler)(PDF \*p, int errortype, const char \*msg), void\* (\*allocproc)(PDF \*p, size\_t size, const char \*caller), void\* (\*reallocproc)(PDF \*p, void \*mem, size\_t size, const char \*caller), void (\*freeproc)(PDF \*p, void \*mem), void \*opaque)

Create a new PDFlib object with client-supplied error handling and memory allocation routines.

**errorhandler** Pointer to a user-supplied error-handling function. The error handler will be ignored in PDF\_TRY/PDF\_CATCH sections.

*allocproc* Pointer to a user-supplied memory allocation function.

*reallocproc* Pointer to a user-supplied memory reallocation function.

**freeproc** Pointer to a user-supplied free function.

**opaque** Pointer to some user data which may be retrieved later with PDF\_get\_opaque().

Returns A handle to a PDFlib object which is to be used in subsequent PDFlib calls. If this function doesn't succeed due to unavailable memory it will return NULL in C or throw an exception in C++.

Details This function creates a new PDFlib object with client-supplied error handling and memory allocation routines. Unlike PDF\_new(), the caller may optionally supply own procedures for error handling and memory allocation. The function pointers for the error handler, the memory procedures, or both may be NULL. PDFlib will use default routines in these cases. Either all three memory routines must be provided, or none.

Scope null; this function starts object scope, and must always be paired with a matching PDF\_delete() call.

Bindings C++: this function is indirectly available via the PDF constructor. Not all function arguments must be given since default values of NULL are supplied. All supplied functions must be »C« style functions, not C++ methods.

#### C void PDF\_delete(PDF \*p)

Delete a PDFlib object and free all internal resources.

This function deletes a PDFlib object and frees all document-related PDFlib-internal resources. This function must only be called once for a given PDFlib object. PDF\_delete() should also be called for cleanup when an exception occurred. PDF\_delete() itself is guaranteed to not throw any exception. If more than one PDF document will be generated it is not necessary to call PDF\_delete() after each document, but only when the complete sequence of PDF documents is done.

*Scope* any; no more API function calls with the same PDFlib object are allowed with the PDF object after this call.

Bindings C: If the PDFlib DLL has been loaded dynamically at runtime with PDF\_new\_dl(), use PDF delete dl() to delete the PDFlib object.

C++: this function is indirectly available via the PDF destructor.

Java: this function is automatically called by the wrapper code. However, it can explicitly be called from client code in order to overcome shortcomings in Java's finalizer system.

Objective-C: this function is called when the PDFlib object's *release* method is called. Perl and PHP: this function is automatically called when the PDFlib object goes out of scope.

# 2.5 PDFlib Virtual File System (PVF)

Cookbook A full code sample can be found in the Cookbook topic general/starter\_pvf.

C++ void create\_pvf(string filename, const void \*data, size\_t size, string optlist)

Java C# void create\_pvf(String filename, byte[] data, String optlist)

Perl PHP create\_pvf(string filename, string data, string optlist)

C void PDF\_create\_pvf(PDF \*p,

const char \*filename, int len, const void \*data, size\_t size, const char \*optlist)

Create a named virtual read-only file from data provided in memory.

**filename** (Name string) The name of the virtual file. This is an arbitrary string which can later be used to refer to the virtual file in other PDFlib calls. The name of the virtual file will be subject to the <code>SearchPath</code> mechanism if it uses only slash '/' characters as directory or file name separators.

*len* (C language binding only) Length of *filename* (in bytes). If *len=o* a null-terminated string must be provided.

**data** A reference to the data for the virtual file. In C and C++ this is a pointer to a memory location. In Java this is a byte array. In Perl, Python, and PHP this is a string. In COM this is a variant. In REALbasic/Xojo this is a MemoryBlock.

size (C and C++ only) The length in bytes of the memory area containing the data.

optlist An option list according to Table 2.7. The following option can be used: copy

Details

The virtual file name can be supplied to any API function which uses input files. Use the *createpvf* option of *PDF\_begin\_document()* to create a PVF file which contains the generated PDF output. Some of these functions may set a lock on the virtual file until the data is no longer needed. Virtual files will be kept in memory until they are deleted explicitly with *PDF\_delete\_pvf()*, or automatically in *PDF\_delete()*.

Each PDFlib object will maintain its own set of PVF files. Virtual files cannot be shared among different PDFlib objects, but they can be used for creating multiple documents with the same PDFlib object. Multiple threads working with separate PDFlib objects do not need to synchronize PVF use. If *filename* refers to an existing virtual file an exception will be thrown. This function does not check whether *filename* is already in use for a regular disk file.

Unless the *copy* option has been supplied, the caller must not modify or free (delete) the supplied data before a corresponding successful call to *PDF\_delete\_pvf()*. Not obeying to this rule will most likely result in a crash.

Scope any

Table 2.7 Option for PDF create pvf()

option	description
сору	(Boolean) If true, PDFlib, creates an internal copy of the supplied data. In this case the caller may dispose of the supplied data immediately after this call. Default: false for C and C++, but true for all other language bindings

C++ Java C# int delete pvf(String filename)

Perl PHP int delete pvf(string filename)

C int PDF\_delete\_pvf(PDF \*p, const char \*filename, int len)

Delete a named virtual file and free its data structures.

**filename** (Name string; will be interpreted according to the global *filenamehandling* option (see Table 2.3) The name of the virtual file as supplied to *PDF\_create\_pvf()*.

*len* (C language binding only) Length of *filename* (in bytes). If *len=o* a null-terminated string must be provided.

Returns -1 (in PHP: 0) if the virtual file exists but is locked, and 1 otherwise.

Details If the file isn't locked, PDFlib will immediately delete the data structures associated with filename. If filename does not refer to a valid virtual file this function will silently do nothing. After successfully calling this function filename may be reused. All virtual files will automatically be deleted in PDF delete().

The detailed semantics depend on whether or not the *copy* option has been supplied to the corresponding call to *PDF\_create\_pvf()*: If the *copy* option has been supplied, both the administrative data structures for the file and the actual file contents (data) will be freed; otherwise, the contents will not be freed, since the client is supposed to do so.

Scope any

C++ Java C# double info\_pvf(String filename, String keyword)

Perl PHP float info\_pvf(string filename, string keyword)

C double PDF\_info\_pvf(PDF \*p, const char \*filename, int len, const char \*keyword)

Query properties of a virtual file or the PDFlib Virtual File system (PVF).

*filename* (Name string) The name of the virtual file. The filename may be empty if keyword=filecount.

*len* (C language binding only) Length of *filename* (in bytes). If *len=o* a null-terminated string must be provided.

keyword A keyword according to Table 2.7.

Table 2.8 Keywords for PDF info pvf()

keyword	description
filecount	Total number of files in the PDFlib Virtual File system maintained for the current PDFlib object. The filename parameter will be ignored.
exists	1 if the file exists in the PDFlib Virtual File system (and has not been deleted), otherwise o
size	(Only for existing virtual files) Size of the specified virtual file in bytes.
iscopy	(Only for existing virtual files) 1 if the copy option was supplied when the specified virtual file was created, otherwise o
lockcount	(Only for existing virtual files) Number of locks for the specified virtual file set internally by PDFlib func- tions. The file can only be deleted if the lock count is o.

Returns The value of some file parameter as requested by keyword. Details This function returns various properties of a virtual file or the PDFlib Virtual File system (PVF). The property is specified by keyword. Scope any

# 2.6 PDF Object Creation API (POCA)

**Object types and frozen objects.** The PDF object creation API (POCA) is a low-level interface for creating PDF objects. POCA supports the following object types:

- ► simple object types: boolean, integer, name, float, string;
- ► container object types: array, dictionary, stream;
- ► specific types for PDFlib Blocks: percentage, color.

The generated PDF objects can be used as follows:

- with the dpm option of PDF\_begin/end\_dpart() to create document part metadata for PDF/VT:
- with the blocks option of PDF\_begin/end\_page\_ext() to create PDFlib Blocks for use with PPS;
- ► with the *richmediaargs* option of *PDF\_create\_action()* to specify arguments for the ActionScript or JavaScript associated with a rich media annotation.

Supplying a PDF container object to any of the options listed above freezes the container object itself as well as all objects referenced from the container directly or indirectly, i.e. the full object tree created by the container will be frozen. Frozen objects can be used again with the options above, but they can no longer be modified with PDF\_poca\_insert() or PDF\_poca\_remove().

C++ Java C# int poca\_new(String optlist)

Perl PHP int poca\_new(string optlist)

C int PDF\_poca\_new(PDF \*p, const char \*optlist)

Create a new PDF container object of type dictionary, array, or stream and insert objects.

*optlist* An option list for creating and populating a container.

- ► Options for creating a container according to Table 2.9: containertype, usage
- ► Options for inserting objects in the container according to Table 2.11: direct, hypertextencoding, index, key, type, value, values

Returns A POCA container handle which can be used until it is deleted with PDF poca delete().

Details This function creates an empty PDF container object of the specified container type. The container can immediately be populated in the same call or later calls to PDF\_poca\_insert().

PDF/VT A POCA container handle for an object of type dictionary with usage=dpm can be supplied as Document Part Metadata (DPM) with the dpm option of PDF\_begin/end\_dpart().

Scope any

Table 2.9 Options for PDF poca\_new()

option	description		
container- type	(Keyword; required) Type of the container: dict, array, or stream. Unspecified array slots and array slots which have been removed without inserting a new object will contain the keyword null in the PDF output. Note: containertype=stream is not yet implemented.		

Table 2.9 Options for PDF poca\_new()

Table 2.	9 Options for PC	P_poca_new()		
option	descript	description		
usage		d; required) Context in which the new container will be used. This option enables some checks to re that the container is suited for the intended use:		
	blocks	(Only relevant for containertype=dict; only in the PPS product) The Block dictionary (the container which will be supplied to the blocks option of PDF_begin/end_page_ext()) must contain one or more PDFlib Block definitions. The option usage=blocks must also be supplied to all container objects which will directly or indirectly be inserted into the new dictionary.		
	dpm	(Only relevant for containertype=dict) All keys in the new dictionary or any dictionary contained in it must consist of ASCII characters, must conform to the rules of an XML NMTOKEN. This ensures that the dictionary can be used as Document Part Metadata (DPM) dictionary for PDF/VT. The option usage=dpm must also be supplied to all container objects which will directly or indirectly be inserted into the new dictionary.		
	richmed	(Only for containertype=array) The array can contain objects of type string, integer, float, or Boolean. However, the following is recommended to pass parameters from PDF to Flash: if a parameter for an ActionScript function parameter has type string, number, or int, use type=string in POCA (i.e. numbers must be wrapped within strings); if the parameter is declared as Boolean, use type=boolean in POCA (i.e. do not wrap boolean values as string). The POCA types integer and float should not be used since Acrobat does not pass them correctly to ActionScript.		

-C++ Java C# void poca delete(int container, String optlist)

Perl PHP poca\_delete(int container, string optlist)

C void PDF\_poca\_delete(PDF \*p, int container, const char \*optlist)

Delete a PDF container object.

**container** A valid POCA container handle retrieved with PDF poca new().

*optlist* An option list according to Table 2.10. The following option can be used: *recursive* 

Details The container will be deleted and can no longer be used. If the container is referenced from another dictionary or array all dictionary references to the deleted container are removed, and all array references to the deleted container are replaced with the *null* object. POCA container objects are not automatically deleted in *PDF* end document().

Scope any; must always be paired with a matching PDF poca new() call.

Table 2.10 Options for PDF\_poca\_delete()

option	description
recursive	(Boolean) If true, the container object itself and all objects referenced from it will be deleted recursively. This may be useful as a shortcut for deleting a full object tree which is no longer needed. Default: false

C++ Java C# void poca insert(int container, String optlist)

Perl PHP poca insert(int container, string optlist)

C void PDF\_poca\_insert(PDF \*p, int container, const char \*optlist)

Insert a simple or container object in a PDF container object.

**container** A valid POCA container handle retrieved with PDF\_poca\_new(). Frozen containers (see »Object types and frozen objects«, page 37) are not allowed since they can no longer be modified.

**optlist** An option list according to Table 2.11. The following options can be used: direct, hypertextencoding, index, key, type, values

Details This function inserts an object in a container. The order in which objects are inserted in a container is not significant. Inserted containers may be populated after insertion; it is not required that inserted containers be complete at the time of insertion.

Inserting an object into a container must not create a loop of direct objects within the object graph. For example, a directly inserted dictionary cannot include a direct reference to its container. In order to create cyclic references use *direct=false* to create indirect objects which can reference arbitrary other objects.

Table 2.11 Options for PDF\_poca\_new(), PDF\_poca\_insert() and PDF\_poca\_remove()

option	description		
direct <sup>1</sup>	(Boolean; only for type=array and dict; ignored for other types) If true, the object will be inserted directly in the container; if false, an indirect PDF object will be created and a reference to the indirect PDF object will be inserted in the container. Indirect objects are useful to save space in the generated PDF if an object is used more than once. Default: true		
hypertext- encoding	(Keyword) Specifies the encoding for the key, value, and values options. An empty string is equivalent unicode. Default: value of the global hypertextencoding option		
index	(Integer; only for containers with type=array; required for PDF_poca_remove()) The zero-based index at which the value(s) will be inserted or deleted in the array. The value -1 can be used to insert the element as the new last item. The array will grow as necessary to include an element with the specified index. If the array already contains a value at the specified index it will be replaced with the new value. Default for PDF_poca_new() and PDF_poca_insert(): -1		
key	(Hypertext string; only for containers with type=dict and stream; required for type=dict) The key under which the value will be inserted in the dictionary container or the dictionary associated with the stream container. The key must not include the leading '/' slash character. The key must conform to the conditions specified in the dictionary's usage option. If the dictionary already contains an entry with the same key it will be replaced with the new value.  For type=stream the key must be different from Length and Filter.		
type <sup>1</sup>	(Keyword; required except for stream containers without the key option) Type of the inserted object: array, boolean, dict, integer, name, float, stream, string, percentage, color  The following types are not allowed if the container has been created with usage=dpm: name (use type=string instead), stream  The following types are only allowed if the container has been created with usage=blocks: color, percentage		

Table 2.11 Options for PDF poca new(), PDF poca insert() and PDF poca remove()

### option

### description

value<sup>1</sup>

(Data type according to the type option; exactly one of the options value and values must be provided) The value of the inserted object, subject to the container type and the type option:

For array and dictionary containers:

If type=boolean the value must have option type string, and must contain one of the strings true or false.

If type=string or name the value must have option type Hypertext string, and must contain the target directly. Values for type=name are limited to 127 bytes in UTF-8 representation, and must not include the leading '/' slash character.

If type=integer the value must have option type integer, and must contain the target directly. If type=float the value must have option type float or integer, and must contain the target directly. If type=array, dict, or stream the value must have option type POCA container handle (i.e. created with poca new()) and must specify the inserted container. The inserted object must have been created with the same usage option as the container.

For type=percentage the value must have option type number. It will be interpreted as a percentage value and must include the percent sign (e.g. 50%). It will be written as Block data type percentage For type=color the value must have option type color (see Table 1.2, page 14). It will be written as Block data type color. The following color space keywords are not allowed: iccbased, iccbasedgray, iccbasedrgb, iccbasedcmyk, pattern, devicen

In order to pass arbitrary strings with this option the option list syntax described in »Unquoted string values«, page 10, may be useful.

#### values1

(List of one or more values according to the type option; only for containers with type=array; exactly one of the options value and values must be provided) One or more values of the same type which will be inserted in the array at the position specified by the index option. See option value regarding the conditions for specific types. If the specified list contains only a single element, the effect is equivalent to the value option. If the list contains more than one element, all elements in the list will be inserted in the array sequentially, possibly overriding existing elements. The array will grow as necessary to include all elements in the specified list.

1. Only for PDF poca new() and PDF poca insert()

C++ Java C# void poca\_remove(int container, String optlist))

Perl PHP poca remove(int container, string optlist)

C void PDF\_poca\_remove(PDF \*p, int container, const char \*optlist)

Remove a simple or container object from a PDF container object.

container A valid POCA dictionary or array handle retrieved with PDF poca new(). Frozen containers (see »Object types and frozen objects«, page 37) are not allowed since they can no longer be modified.

*optlist* The following options of *PDF poca insert()* in Table 2.11 can be used: hypertextencoding, index, key

Details This function removes an object from a container of type array or dictionary. Nothing happens if the specified object doesn't exist in the container.

# **3 Document and Page Functions**

# 3.1 Document Functions

C++ Java C# int begin\_document(String filename, String optlist)

Perl PHP int begin\_document(string filename, string optlist)

C int PDF\_begin\_document(PDF \*p, const char \*filename, int len, const char \*optlist)

C++ void begin\_document\_callback(size\_t (\*writeproc) (^PDF \*p, void \*data, size\_t size), string optlist)

C void PDF\_begin\_document\_callback(PDF \*p,

size\_t (\*writeproc) (PDF \*p, void \*data, size\_t size), const char \*optlist)

Create a new PDF document subject to various options.

**filename** (Name string; will be interpreted according to the global *filenamehandling* option, see Table 2.3) Absolute or relative name of the PDF output file to be generated. If *filename* is empty, the PDF document will be generated in memory instead of on file, and the generated PDF data must be fetched by the client with the PDF\_get\_buffer() function. On Windows it is OK to use UNC paths or mapped network drives.

*len* (C language binding only) Length of *filename* (in bytes). If *len=o* a null-terminated string must be provided.

**writeproc** (Only for C and C++) C callback function which will be called by PDFlib in order to submit (portions of) the generated PDF data. The supplied *writeproc* must be a C-style function, not a C++ method.

optlist An option list specifying document options:

- ► General options: *errorpolicy* (see Table 2.1) and *hypertextencoding* (see Table 2.3)
- ► Document options according to Table 3.1. Some of these options can also be specified in PDF\_end\_document(); in this case they have precedence over identical options specified in PDF\_begin\_document(): associatedfiles, attachments, autoxmp, destination, groups, labels, linearize, metadata, moddate, objectstreams, openmode, optimize, pagelayout, portfolio, search, uri, viewer-preferences
- Options for PDF compatibility and standards according to Table 3.2: compatibility, limitcheck, nodenamelist, pdfa, pdfua, pdfvt, pdfx, recordlevel, usestransparency
- Options for Tagged PDF according to Table 3.3: checktags, lang, rolemap, structuretype, tag, tagged
- Security options according to Table 3.4:
   attachmentpassword, masterpassword, permissions, userpassword
- ► Output processing options according to Table 3.5: createoutput, createpvf, filemode, flush, inmemory, recordsize, removefragments, tempdirname, tempfilenames

Returns -1 (in PHP: 0) on error, and 1 otherwise. If *filename* is empty this function will always succeed, and never return the error value.

Details This function creates a new PDF file using the supplied *filename*. PDFlib will attempt to open a file with the given name, and close the file when the PDF document is finished.

*PDF\_begin\_document\_callback()* opens a new PDF document, but instead of writing to a disk file it calls a client-supplied callback function to deliver the PDF output data. The function supplied as *writeproc* must return the number of bytes written. If the return value doesn't match the *size* argument supplied by PDFlib, an exception will be thrown. The frequency of *writeproc* calls is configurable with the *flush* option.

*PDF/VT* The following option is not allowed: *groups*.

Scope object; this function starts document scope if the file could successfully be opened, and must always be paired with a matching PDF\_end\_document() call.

Bindings ASP: the MapPath facility should be used to construct full path names to be passed to this function.

### -C++ Java C# void end\_document(String optlist)

Perl PHP end document(string optlist)

C void PDF\_end\_document(PDF \*p, const char \*optlist)

Close the generated PDF document and apply various options.

*optlist* An option list specifying document processing options:

- ► General option: hypertextencoding (see Table 2.3)
- Document options according to Table 3.1. Options specified in PDF\_end\_document() have precedence over identical options specified in PDF\_begin\_document(). The following options can be used:
  - action, associatedfiles, attachments, autoxmp, destination, destname, labels, metadata, moddate, openmode, pagelayout, portfolio, search, uri, viewerpreferences

Details This function finishes the generated PDF document, frees all document-related resources, and closes the output file if the PDF document has been opened with PDF\_begin\_document(). This function must be called when the client is done generating pages, regardless of the method used to open the PDF document.

When the document was generated in memory (as opposed to on file), the document buffer will still be kept after this function is called (so that it can be fetched with PDF\_get\_buffer()), and will be freed in the next call to PDF\_begin\_document(), or when the PDFlib object goes out of scope.

Scope document; this function terminates document scope, and must always be paired with a matching call to one of PDF\_begin\_document() or PDF\_begin\_document\_callback().

Table 3.1 Document options for PDF_begin_document() and PDF_end_document()			
option	description		
action <sup>1</sup>	(Action list; not for PDF/A) List of document actions for one or more of the following events (default: empty list):		
	<b>open</b> Actions to be performed when the document is opened. Due to the execution order in Acrobat document-level JavaScript must not be used for open actions.		
	didprint/didsave/willclose/willprint/willsave JavaScript actions to be performed after printing/after saving/before closing/before printing/ before saving the document.		
associated- files <sup>1</sup>	(List of asset handles; only for PDF 2.0 and PDF/A-3) Asset handles for associated files. The files must have been loaded with PDF_load_asset() and type=attachment.		
attachments	(List of option lists or list of asset handles; not for PDF/X-1a/3 and PDF/A-1; PDF/A-2: only PDF/A-1 and PDF/A-2 documents can be attached; PDF/A-3: not allowed, use associatedfiles instead) Specifies document-level file attachments which have been loaded with PDF_load_asset() and type=attachment. It is OK to supply file attachments both in PDF_begin_document() and PDF_end_document(). However, asset handles can only be supplied in PDF_end_document(). Supported suboptions: see Table 13.6		
autoxmp	(Boolean; forced to true for PDF/X-3/4/5 and PDF/A) If true, PDFlib will create XMP document metadata from document info fields (see Section 14.2, »XMP Metadata«, page 261). Default: false		
destination	(Option list; will be ignored if an open action has been specified) An option list specifying the document open action according to Table 12.10.		
destname <sup>1</sup>	(Hypertext string; will be ignored if the destination option has been specified) The name of a destination which has been defined with $\begin{subarray}{c} PDF\_add\_nameddest(), and will be used as the document open action to the context of the c$		
groups <sup>2</sup>	(List of strings; not allowed in PDF/VT mode or if a document part hierarchy is created) Define the name and ordering of the page groups used in the document. Page groups keep pages together (useful e.g. for attaching page labels); pages can be assigned to one of the page groups defined in the document, and referenced within the respective group. If page groups are defined for a document, all pages must be as signed to a page group.		
labels	(List of option lists) A list containing one or more option lists according to Table 3.6 specifying symbolic page names. The page name will be displayed as a page label (instead of the page number) in Acrobat's status line. The combination of style/prefix/start must be unique within a document. Default: no page labels		
linearize	(Boolean; only for PDF_begin_document(); forces objectstreams=none) If true, the output document will be linearized. On z/OS this option cannot be combined with an empty filename. Default: false		
metadata	(Option list) Supply XMP document metadata (see Section 14.2, »XMP Metadata«, page 261). Individual XMP properties may be overridden with document info fields supplied with PDF_set_info(). In PDF/A mode the supplied XMP metadata must conform to additional requirements (see PDFlib Tutorial).		
moddate	(Boolean) If true, the ModDate (modification date) document info key will be created for compliance with some preflight tools. Default: false		

option	ment options for PDF_begin_document() and PDF_end_document()  description			
	(List of keywords; PDF 1.5; will be forced to none if optimize or linearize is true) Generate compressed object streams which significantly reduce output file size (default: {other nodocinfo}): bookmarksCompress bookmark objects.			
	docinfo	Compress doc	ument info fields.	
	dpartarrays	Compress dict	tionaries related to the document part hierarchy.	
	dpartdicts	Compress arro	ays related to the document part hierarchy.	
	fields	Compress for	n fields.	
	names	Compress obj	ects for named destinations.	
	none	Don't generat enabled after	te any compressed object streams (except for categories which are explicitly this option).	
	other		which are not explicitly disabled after this keyword, plus other object types ave their own keyword.	
	pages	Compress the	objects comprising the page tree.	
	роса	Compress all	simple objects created with the POCA interface.	
	tags	Compress ma	rked content tags.	
	xref		mpressed xref stream. This category will automatically be enabled if at least ner categories is enabled.	
	Except for none and other, all keywords can be prefixed with no (e.g. nodocinfo) to disable compression for the specified category. If at least one such negative keyword is supplied, the keyword other will be prepended to the list.			
openmode	(Keyword) Set the appearance when the document is opened. Default: bookmarks if the document contains any bookmarks, otherwise none.			
	none	Oį	pen with no additional panel visible.	
	bookmarks	s Op	pen with the bookmark panel visible.	
	thumbnail	s Op	pen with the thumbnail panel visible.	
	fullscreen	Oį	oen in fullscreen mode (does not work in the browser).	
	layers		DF 1.5) Open with the layer panel visible.	
	attachmen	ets (P	DF 1.6) Open with the attachments panel visible.	
optimize²	(Boolean; forces objectstreams=none)) If true, the output document will be optimized in a separate pass after generating it. Optimization reduces file size by eliminating redundant duplicate objects. In general optimization will not have any significant effect except for inefficient client code (e.g. loading the same image or ICC profile multiply instead of reusing the handle). On z/OS this option cannot be combined with in-core generation (i.e. an empty filename). Default: false			
pagelayout			ut to be used when the document is opened (default: default) : ne default setting of the PDF viewer.	
	singlepage		splay one page at a time.	
	onecolumn		splay the pages continuously in one column.	
	twocolum		splay the pages in two columns, odd pages on the left.	
	twocolum	-	splay the pages in two columns, odd pages on the right	
	twopagele	ft (P	DF 1.5) Display the pages two at a time, with odd-numbered pages on the left.	
	twopageri	ght (P	DF 1.5) Display the pages two at a time, with odd-numbered pages on the right.	
portfolio¹	(Option list	t; PDF 1.7) Subc	ptions for creating a PDF portfolio according to Table 12.13	
search	(Option list		ecause not part of ISO 32000-1) Instruct Acrobat to attach a search index when	

opening the document. The following suboptions are supported:

**filename** (Hypertext string; required) Name of a file containing a search index  ${\it indextype} \ \ ({\it Name string}) \ {\it Type of the index; must be PDX for Acrobat. Default: PDX}$ 

Table 3.1 Document options for PDF_begin_document() and PDF_end_document()			
option	description		
uri	(String) Set the document's base URL. This is useful when a document with relative Web links is moved to a different location. Adjusting the base URL makes sure that relative links will still work. Default: no base URI		
viewer- preferences	(Option list) Option list specifying various viewer preferences according to Table 3.7. Default: empty		
1. Only for PDF_end_document() 2. Only for PDF_begin_document() and PDF_begin_document_callback()			
Table 2.2. Ontions for DDE compatibility and standards in DDE begin, document()			

Table 3.2 Options for PDF compatibility and standards in PDF_begin_document()			
option	description		
compatibility	none) Set t ation featu 1.4 1.5 1.6 1.7 1.7ext3 1.7ext8	ignored if one of the pdfa, pdfua, pdfvt or pdfx options is used with a value different from the document's PDF version to one of the keywords below. This option affects which PDF creares are available and which PDF documents can be imported with PDFlib+PDI (default: 1.7): PDF 1.4 requires Acrobat 5 or above. PDF 1.5 requires Acrobat 6 or above. PDF 1.6 requires Acrobat 7 or above. PDF 1.7 is specified in ISO 32000-1 and requires Acrobat 8 or above. PDF 1.7 extension level 3 requires Acrobat 9 or above. PDF 1.7 extension level 8 requires Acrobat X or above.	
	2.0	PDF 2.0 is specified in ISO 32000-2.	
limitcheck		limit for the number of indirect PDF objects (8.388.607) is enforced in PDF/A-1/2/3 and PDF/X- Default: true	
nodenamelist	(List of name strings; required for pdfvt=PDF/VT-1 and pdfvt=PDF/VT-2) Names for all levels of the document part hierarchy. All names must consist of ASCII characters and must conform to the rules of an XML NMTOKEN. The first string specifies the name for level 0 in the document part hierarchy.		
pdfa	(Keyword) Set the PDF/A conformance level to one of the following (default: none):  PDF/A-1a:2005, PDF/A-1b:2005 (implies compatibility=1.4)  PDF/A-2a, PDF/A-2b, PDF/A-2u (implies compatibility=1.7)  PDF/A-3a, PDF/A-3b, PDF/A-3u (implies compatibility=1.7)  none  PDF/A1-a:2005, PDF/A-2a, and PDF/A-3a imply tagged=true. PDF/A can simultaneously conform to other standards as follows:  pdfx=PDF/X-1a:2003, PDF/X-3:2003, PDF/X-4  pdfvt=PDF/VT-1  pdfua=PDF/UA-1  If multiple options for PDF standards are specified the lowest compatibility value is used.		
pdfua	PDF/UA-1	Set the PDF/UA conformance level to one of the following (default: none): Implies compatibility=1.7 and tagged=true. No PDF/UA output	
pdfvt	PDF/VT-1	Set the PDF/VT conformance level to one of the following (default: none): Implies pdfx=PDF/X-4; any other value for the pdfx option is an error. The pdfx option must specify one of PDF/X-4p, PDF/X-5g, PDF/X-5pg; any other value for the pdfx option is an error. No PDF/VT output	

Table 3.2 Options for PDF compatibility and standards in PDF\_begin\_document()

option	description		
pdfx	(Keyword) Set the PDF/X conformance level to one of the following (default: none):		
	PDF/X-1a:2003 (implies compatibility=1.4) PDF/X-3:2003 (implies compatibility=1.4) PDF/X-4, PDF/X-4p <sup>1</sup> (implies compatibility=1.6) PDF/X-5g, PDF/X-5pg <sup>1</sup> , PDF/X-5n <sup>1</sup> (implies compatibility=1.6) none		
recordlevel	(Non-negative integer; only relevant if a document part hierarchy is created) Zero-based level of the document part hierarchy which corresponds to recipient records.		
uses- transparency	(Boolean; only for PDF/VT) If false, none of the pages in the generated document will contain any transparent objects. PDFlib will throw an exception if this assertion is violated. Setting this option to false is allowed only for documents without transparency, and facilitates generation of encapsulated XObjects for PDF/VT since all XObjects will unconditionally be marked as encapsulated. Default: true		

 $<sup>{\</sup>it 1.}\ The\ PDF lib\ Tutorial\ contains\ an\ important\ note\ about\ Acrobat\ problems\ with\ referenced\ ICC\ profiles.$ 

Table 3.3 Options for Tagged PDF in PDF\_begin\_document()

option	description	
checktags	(Keyword; must be strict in PDF/UA-1 mode) Specifies whether the structure element nesting rules (see PDFlib Tutorial) are checked for elements created with PDF_begin_item() or the tag option of various functions. This option is only provided as a migration aid. It does not affect the tags in imported pages (see option checktags of PDF_open_pdi_document()). Supported keywords (default: strict):  none  Tag nesting rules are not enforced. This setting may result in an invalid structure hierarchy and is therefore not recommended.  relaxed  Similar to strict except that a few rules are not enforced (see PDFlib Tutorial).  strict  If a tag violates the nesting rules an exception will be thrown.	
lang	(String; recommended if tagged=true) Set the primary language of the document as a two-character ISO 639 language code (examples: DE, EN, FR, JA), optionally followed by a hyphen and a two-character ISO 3166 country code (examples: EN-US, EN-GB, ES-MX). Case is not significant.  The language specification can be overridden for individual structure items on all levels of the structure tree, but should be set initially for the document as a whole.  PDF/UA-1: the natural language must be specified with this option or with the lang suboption of individual structure elements.	
rolemap	(List of string lists; the first element in each string list is a name string, the second element is a string; only for Tagged PDF; required if custom element types are used) Mapping of custom element types to standard element types. Each sublist contains the name of a standard or custom element type, and the name of the standard element type to which the first type will be mapped. Inline and pseudo element types are not allowed for the second entry in a sublist. Standard element type names also can be mapped to other standard element types in order to assign different semantics to existing element types. Indirect mappings are allowed, i.e. a custom type is mapped to another custom type which is then mapped to a standard type. Pairs with identical entries are silently ignored. See Section 14.3, »Tagged PDF«, page 262, regarding the use of custom element types in Tagged PDF. Custom element type names must not start with the reserved prefix Plib.  In PDF/UA-1 it is not allowed to remap standard element types.	

Table 3.3 Options for Tagged PDF in PDF\_begin\_document()

	<del></del>		
option	description		
structuretype	Keyword; only for PDF/UA-1) Type of document structure. Supported keywords (default: weak):  trong  The document is strongly structured, i.e. the structure tree reflects the document's logical organization. The only allowed structure type for headings is H, while H1, H2, etc. are not allowed. Each node in the structure tree contains at most one H tag plus one or more paragraph tags P.  The document is weakly structured, i.e. the structure tree is only a few levels deep with all headings, paragraph etc. as immediate children. Logical structure may be expressed with heading tags H1, H2, etc., while H is not allowed. Headings may not have any descendants.		
tag	(Option list) Tagging options according to Table 14.4. The specified structure element comprises the document structure root and will be closed automatically in PDF_end_document(). Only grouping elements are allowed for the tagname suboption.		
tagged	Boolean) If true, generate Tagged PDF output. Proper structure information must be provided by the clint in Tagged PDF mode (see Section 14.3, »Tagged PDF«, page 262). If PDF/A-1a:2005, PDF/A-2a, PDF/A-a or PDF/UA-1 mode is active this option is automatically set to true. Default: false		

Table 3.4 Security options for PDF begin document(); not allowed for PDF/A and PDF/X

iabie 3.4 Secur	ity options for PDF_begin_aocument( ); not allowed for PDF/A and PDF/X
option	description
attachment- password <sup>1</sup>	(String <sup>2</sup> ; PDF 1.6; will be ignored if userpassword or masterpassword are set; can not be combined with the linearize and optimize options; not for PDF/A and PDF/X) File attachments will be encrypted using the supplied string as password. The rest of the document will not be encrypted. On EBCDIC platforms the password is expected in ebcdic encoding or EBCDIC-UTF-8.
master- password <sup>1</sup>	(String; required if permissions has been specified; not for PDF/A and PDF/X) The master password for the document. If it is empty no master password will be applied. On EBCDIC platforms the password is expected in ebcdic encoding or EBCDIC-UTF-8. Default: empty
permissions	(Keyword list; not for PDF/A and PDF/X) The access permission list for the output document. It contains any number of the following keywords (default: empty):  noprint Acrobat will prevent printing the file.  nohiresprint Acrobat will prevent high-resolution printing. If noprint isn't set, printing is restricted to the "print as image" feature which prints a low-resolution rendition of the page.  nomodify Acrobat will prevent editing or cropping pages and creating or changing form fields.  noassemble (Implies nomodify) Acrobat will prevent inserting, deleting, or rotating pages and creating bookmarks and thumbnails.  noannots Acrobat will prevent creating or changing annotations and form fields.  noforms (implies nomodify and noannots) Acrobat will prevent form field filling.  nocopy Acrobat will prevent copying and extracting text or graphics; the accessibility interface will be controlled by noaccessible.  noaccessible (Deprecated in PDF 2.0; not allowed in PDF/UA-1) Acrobat will prevent extracting text or graphics for accessibility (e.g. a screenreader).  plainmetadata (PDF 1.5) Keep XMP document metadata unencrypted even in an encrypted document.
user- password <sup>1</sup>	(String; not for PDF/A and PDF/X) The user password for the document. If it is empty no user password will be applied. On EBCDIC platforms the password is expected in ebcdic encoding or EBCDIC-UTF-8. Default: empty

<sup>2.</sup> Characters outside of Winansi encoding are only allowed in passwords for compatibility=1.7ext3 or above

Table 3.5 Outp	ut processing options for PDF_begin_document()
option	description
createoutput	$(Boolean)\ If\ {\tt false}, the\ {\tt filename}\ parameter\ is\ ignored\ and\ no\ output\ file\ or\ memory\ area\ is\ created.\ This\ option\ implies\ compress=0,\ {\tt linearize=false}\ and\ optimize={\tt false}\ .\ Default:\ {\tt true}$
createpvf	(Boolean) If true, generate the PDF file in memory instead of on file. The supplied file name is the name of a virtual file which will be created with the call of PDF_end_document(). In this case PDF_get_buffer() cannot be called to fetch the PDF output data; instead, the name of the generated PVF file can be supplied to other PDFlib functions. This may be useful when generating documents which will be included in a PDF Portfolio. Default: false
filemode	(String, z/OS and USS only) Parameter string for setting the file mode of the document file and any temporary file (e.g. with the linearize option). The supplied string is appended to the default file mode of wwb, «. The option recordsize must be consistent with the parameters specified in this option. Default: empty, or recfm=v for unblocked output (which is default, see option recordsize)  Example strings: recfm=fb,lrecl=80,space=(cyl,(1,5)  Honor attributes of the dataset if it has already been allocated: recfm=*
flush	(Keyword; only for PDF_begin_document_callback()) Set the flushing strategy (default: page):  none flush only once at the end of the document  page flush at the end of each page  content flush after all fonts, images, file attachments, and pages  heavy always flush when the internal 64 KB document buffer is full
inmemory	(Boolean; not for PDF_begin_document_callback()) If true and the linearize or optimize option is true as well, PDFlib will not create any temporary files for linearization, but will process the file in memory. This can result in tremendous performance gains on some systems (especially z/OS), but requires memory twice the size of the document. If false, a temporary file will be created for linearization and optimization. Default: false
recordsize	(Integer; z/OS and USS only) The record size of the output file, and any temporary file which may have to be created for the linearize and optimize options. Default: o (unblocked output)
remove- fragments	If true, a partial PDF output document which exists after an exception will be removed in PDF_delete(). Such PDF fragments are never usable as documents. This option has no effect if an empty filename has been specified, i.e. for in-memory PDF generation. Default: false
tempdirname	(String; not for PDF_begin_document_callback()) Directory where temporary files for the linearize and optimize options will be created. If this option is missing, PDFlib will generate temporary files in the current directory. This option will be ignored if the tempfilenames option has been supplied. Default: not present
temp- filenames	(List of two strings; only for z/OS and USS) Full file names for two temporary files required for the linearize and optimize options. If empty, PDFlib will generate unique temporary file names. The user is responsible for deleting the temporary files after PDF_end_document(). If this option is supplied the filename parameter must not be empty. Default: not present

Table 3.6 Suboptions for the labels option in PDF\_begin/end\_document() and label option in PDF\_begin/end\_page\_ext()

	ptions for the Tabel's option in For_beginnena_abeament() and Tabel option in For_beginnena_page_ext		
option	description		
group	(String; only for PDF_begin_document(); required if the document uses page groups, but not allowed otherwise) The label will be applied to all pages in the specified group and all pages in all subsequent groups until a new label is applied. The group name must have been defined with the groups option in PDF_begin_document().		
hypertext- encoding	(Keyword) Specifies the encoding for the prefix option. An empty string is equivalent to unicode. Default: value of the global hypertextencoding option.		
pagenumber	(Integer; only for PDF_end_document(); required if the document does not use page groups, but not allowed otherwise) The label will be applied to the specified page and subsequent pages until a new label is applied.		
prefix	(Hypertext string) The label prefix for all labels in the range. Default: none		
start	(Integer >= 1) Numeric value for the first label in the range. Subsequent pages in the range will be numbered sequentially starting with this value. Default: 1		
style	(Keyword) The numbering style to be used. Default: none.  none no page number; labels will only consist of the prefix.  D decimal arabic numerals (1, 2, 3,)  R uppercase roman numerals (I, II, III,)  r lowercase roman numerals (i, ii, iii,)  A uppercase letters (A, B, C,, AA, BB, CC,)  a lowercase letters (a, b, c,, aa, bb, cc,)		

Table 3.7 Suboptions for the viewerpreferences option in PDF begin document() and PDF end document()

iable 3.7 Subo	ptions for the viewerpreferences option in PDF_begin_document() and PDF_end_document()		
option	description		
centerwindow	(Boolean) If true, position the document's window in the center of the screen. Default: false		
direction	(Keyword) The reading order of the document, which affects the scroll ordering in double-page view and the side (left/right) of the first page for double-page layout in Acrobat (default 12x):    Left to right   Right to left (including vertical writing systems)		
displaydoctitle	(Boolean; only true allowed in PDF/UA-1 mode) Display the Title document info field in Acrobat's title bar (true) or the file name (false). Default: true for PDF/UA-1, otherwise false		
duplex	(Keyword; PDF 1.7) Paper handling option for the print dialog (default: none):  DuplexFlipShortEdge		
fitwindow	(Boolean) Specifies whether to resize the document's window to the size of the first page. Default: false		
hidemenubar¹	(Boolean) Specifies whether to hide Acrobat's menu bar. Default: false		
hidetoolbar <sup>1</sup>	(Boolean) Specifies whether to hide Acrobat's tool bars. Default: false		
hide- windowui <sup>1</sup>	(Boolean) Specifies whether to hide Acrobat's window controls. Default: false		
nonfullscreen- pagemode	(Keyword; only relevant if the openmode option is set to fullscreen) Specifies how to display the document on exiting full-screen mode (default: none):  bookmarks display page and bookmark pane thumbnails display page and thumbnail pane layers display page and layer pane none display page only		
numcopies	(Integer in the range 1-5, PDF 1.7) The number of copies for the print dialog. Default: viewer-specific		
picktrayby- pdfsize	(Boolean; PDF 1.7; no effect on X/macOS) Specifies whether the PDF page size is used to select the input paper tray in the print dialog. Default: viewer-specific		
printscaling	(Keyword; PDF 1.6) Page scaling option to be selected when a print dialog is presented for the document. Supported keywords (default: appdefault):  none No page scaling; this may be useful for printing page contents at their exact sizes.  appdefault Use the current print scaling as specified in Acrobat.		
printpage- range	(List with pairs of integers; PDF 1.7) Page numbers for the print dialog. Each pair denotes the start and end page numbers of a page range to be printed (first page is 1). Default: viewer-specific		
printarea printclip viewarea viewclip	(Keyword; for PDF/X only media and bleed are allowed) The type of the page boundary box representing the area of a page to be displayed or clipped when viewing the document on screen or printing it. Acrobat ignores this setting, but it may be useful for other applications. Supported keywords (default: crop):  art Use the ArtBox bleed Use the BleedBox crop Use the CropBox media Use the MediaBox trim Use the TrimBox		

<sup>1.</sup> Acrobat does not support the combination of hidemenubar, hidetoolbar, and hidewindowui (i.e. all user interface elements hidden). The menu bar will still be visible if all three elements are set to hidden.

# 3.2 Fetching PDF Documents from Memory

If a non-empty *filename* parameter has been supplied to *PDF\_begin\_document()* PDFlib writes PDF documents to a named disk file. Alternatively, PDF document data are generated in memory if the *filename* parameter is empty. In this case the PDF document data must be fetched from memory with *PDF\_get\_buffer()*. This is especially useful when shipping PDF from a Web server.

```
C++ const char *get_buffer(long *size)

Java C# byte[] get_buffer()

Perl PHP string get_buffer()

C const char * PDF_get_buffer(PDF *p, long *size)
```

Get the contents of the PDF output buffer.

**size** (C and C++ language bindings only) C-style pointer to a memory location where the length of the returned data in bytes will be stored.

Returns A buffer full of binary PDF data for consumption by the client. The function returns a language-specific data type for binary data. The returned buffer must be used by the client before calling any other PDFlib function.

Details Fetch the full or partial buffer containing the generated PDF data. If this function is called between page descriptions, it will return the PDF data generated so far. If generating PDF into memory, this function must at least be called after PDF\_end\_document(), and will return the remainder of the PDF document. It can be called earlier to fetch partial document data. If there is only a single call to this function which happens after PDF\_end\_document() the returned buffer is guaranteed to contain the complete PDF document in a contiguous buffer.

Since PDF output contains binary characters, client software must be prepared to accept non-printable characters including null values.

Scope object, document (in other words: after PDF\_end\_page\_ext() and before PDF\_begin\_page\_ext(), or after PDF\_end\_document() and before PDF\_delete(). This function can only be used if an empty filename has been supplied to PDF\_begin\_document().

If the *linearize* option in *PDF\_begin\_document()* has been set to *true*, the scope is restricted to *object*, i.e. this function can only be called after *PDF\_end\_document()*.

*Bindings* C and C++: the *size* parameter is only used for C and C++ clients.

COM: Most COM clients will use a Variant type to hold the buffer contents. JavaScript with COM does not allow to retrieve the length of the returned variant array (but it does work with other languages and COM).

Other bindings: an object of appropriate length will be returned, and the *size* parameter must be omitted.

# 3.3 Page Functions

C++ Java C# void begin\_page\_ext(double width, double height, String optlist)

Perl PHP begin\_page\_ext(float width, float height, string optlist)

C void PDF\_begin\_page\_ext(PDF \*p, double width, double height, const char \*optlist)

Add a new page to the document and specify various options.

width, height The width and height parameters are the dimensions of the new page in points (or user units, if the userunit option has been specified). They can be overridden by the options with the same name (the dummy value o can be used for the parameters in this case). A list of commonly used page formats can be found in Table 3.8. The PDFlib Tutorial lists applicable page size limits in Acrobat. See also Table 3.9 for more details (options width and height).

Table 3.8 Common ISO standard page size dimensions in points<sup>1</sup>

format	width	height	format	width	height	format	width	height
ao	2380	3368	а4	595	842	letter	612	792
a1	1684	2380	a5	421	595	legal	612	1008
a2	1190	1684	a6	297	421	ledger	1224	792
аз	842	1190	b5	501	709	11X17	792	1224

<sup>1.</sup> Note that ISO B5 is different from JIS B5. More information about ISO, Japanese, and U.S. standard formats can be found atwww.cl.cam.ac.uk/~mgk25/iso-paper.html

optlist An option list with page options according to Table 3.9. These options have lower priority than identical options specified in PDF\_end\_page\_ext(): action, artbox, associatedfiles, bleedbox, blocks, cropbox, defaultcmyk, defaultgray, defaultrgb, duration, group, height, label, mediabox, metadata, pagenumber, rotate, separationinfo, taborder, topdown, transition, transparencygroup, trimbox, userunit, viewports, width

Details This function resets all text, graphics, and color state parameters to their default values, and establishes a coordinate system according to the topdown option.

*PDF/A* Restrictions apply to the *transparencygroup* option.

*PDF/VT* The following options are not allowed: *group*, *pagenumber*.

*PDF/X* Restrictions apply to the *transparencygroup* and *defaultgray/rgb/cmyk* options.

Scope document; this function starts page scope, and must always be paired with a matching PDF end page ext() call.

C++ Java C# void end\_page\_ext(String optlist)

Perl PHP end\_page\_ext(string optlist)

C void PDF\_end\_page\_ext(PDF \*p, const char \*optlist)

Finish a page and apply various options.

optlist An option list according to Table 3.9. Options specified in PDF end page ext() have priority over identical options specified in PDF begin page ext(). The following options can be used:

associatedfiles, action, artbox, bleedbox, blocks, cropbox, defaultcmyk, defaultgray, defaultrgb, duration, group, height, label, mediabox, metadata, rotate, taborder, transition, transparencygroup, trimbox, userunit, viewports, width

Scope page; this function terminates page scope, and must always be paired with a matching PDF begin page ext() call. In Tagged PDF mode all inline and pseudo items must be closed before calling this function.

Table 3.9 Page options for PDF begin page ext() and PDF end page ext()

Tuble 3.9 Tuge	options for FDF_begin_page_ext() and FDF_end_page_ext()		
option	description		
action	(Action list; not for PDF/A) List of page actions for one or more of the following events (default: empty list):		
	openActions to be performed when the page is opened.closeActions to be performed when the page is closed.		
associatedfiles	(List of asset handles; only for PDF 2.0 and PDF/A-3) Asset handles for associated files. The files must have been loaded with $PDF\_load\_asset()$ and $type=attachment$ .		
artbox bleedbox cropbox	(Rectangle) Specify the ArtBox, BleedBox, or CropBox for the current page, respectively. The coordinates are specified in the default coordinate system. Default: no box entries		
blocks	(POCA container handle; may be supplied to PDF_begin_page_ext() or PDF_end_page_ext(), but not to both functions for the same page; only available in PPS) Handle for a dictionary container created with PDF_poca_new() which contains PDFlib Block definitions for the PDFlib Personalization Server (PPS). The specified Blocks will be attached to the page. The dictionary must have been created with the option usage=blocks. Default: no Blocks		
defaultgray¹ defaultrgb¹ defaultcmyk¹	(ICC handle or keyword; not for PDF/X-1a) Set a default gray, RGB, or CMYK color space for the page according to the supplied ICC profile handle. The option defaultrgb also supports the keyword srgb. The specified color space is used to map device-dependent gray, RGB, or CMYK colors on the page.		
duration	(Float) Set the page display duration in seconds for the current page if openmode=fullscreen (see Table 3.1). Default: 1		
group <sup>1</sup>	(String; required if the document uses page groups, but not allowed otherwise; not allowed in PDF/VT mode or if a document part hierarchy is created) Name of the page group to which the page will belong. This name can be used to keep pages together in a page group and to address pages with PDF_resume_page(). The group name must have been defined with the groups option in PDF_begin_document().		

Table 3.9 Page options for PDF begin page ext() and PDF end page ext()

height  (Float or keyword; not allowed if the topdown option is true) Dimensions of the new page in points (or we wise runits, if the userunit option has been specified). In order to produce landscape pages use width height or the rotate option. PDFilb uses width and height to construct the page's MediaBox can also explicitly be set using the mediabox option. The vidth and height options override the parameters with the same name.  The following symbolic ISO page size names can be used as keywords by appending .width or .height (e.g. 44.width, 44.height):  a0, 31, 32, 33, 34, 35, 36, b5, letter, legal, ledger, 11x17  label  (Option list) An option list according to Table 3.6 specifying symbolic page names. The page name will be displayed as a page label (instead of the page number) in Acrobat's status line. The specified numbering scheme will be used for the current and subsequent pages until it is changed again. The combination of style/prefix/start values must be unique within a document.  (Rectangle; not allowed if the topdown option is true) Change the MediaBox for the current page. The coordinates are specified in the default coordinate system. By default, the MediaBox will be created by using the width and height parameters. The mediabox option overrides the width and height options and parameters.  (Option list) Metadata for the page (see Section 14.2. »XMP Metadata*, page 261)  pagenumber/  with a value n, the page will be inserted before the existing page n within the page group specified in the group option for the document if the document death for the page groups). If this option is specified the page will be inserted at the end of the group.  rotate  (Integer) The page rotation value. The rotation will affect page display, but does not modify the coordinate system. Possible values are 0, 90, 186, 270. Default: 0  separation-info'  (Rectangle; not allowed in third-party software for identifying and correctly previewing separated pages in a pre-separated workflow: pages in the set must appea will be	Table 3.9 Page	options for PDF_begin_page_ext() and PDF_end_page_ext()
user units, if the userunit option has been specified). In order to produce landscape pages use width he height to the rotate option. PDFilib uses with the and height to construct the page's MediaBox, but the MediaBox can also explicitly be set using the mediabox option. The width and height options override the parameters with the same name.  The following symbolic ISO page size names can be used as keywords by appending .width or .height (e.g. a4. width, a4. height): a0, a1, a2, a3, a4, a5, a6, b5, letter, legal, ledger, 11x17  Iabel (Option list) An option list according to Table 3.6 specifying symbolic page names. The page name will be displayed as a page label (listed of the page number) in Acrobat's status line. The specified numbering scheme will be used for the current and subsequent pages until it is changed again. The combination of style-prefix/statr values must be unique within a document.  mediabox (Rectangle; not allowed if the topdown option is true) Change the MediaBox for the current page. The coordinates are specified in the default coordinate system. By default, the MediaBox will be created by using the width and height parameters. The mediabox option overrides the width and height options and parameters.  metadata (Option list) Metadata for the page (see Section 14.2, "XMP Metadataw, page 261)  pagenumber (Integer, not allowed in PDF/VT mode or if a document part hierarchy is created) if this option is specified with a value n, the page will be inserted before the existing page n within the page group specified in the group option (or the document if the document doesn't use page groups). If this option is not specified the page will be inserted before the existing page n within the page group specified in the group option (or the document if the document doesn't use page groups). If this option is not specified with a value n, the page will be inserted before the existing page n within the page group specified in the group option (or the document if the document doesn't use page groups). If	option	description
displayed as a page label (instead of the page number) in Acrobat's status line. The specified numbering scheme will be used for the current and subsequent pages until it is changed again. The combination of style/prefix/start values must be unique within a document.  Mediabox (Rectangle; not allowed if the topdown option is true) Change the MediaBox for the current page. The coordinates are specified in the default coordinate system. By default, the MediaBox will be created by using the width and height parameters. The mediabox option overrides the width and height options and parameters.  Metadata (Option list) Metadata for the page (see Section 14.2, "XMP Metadata", page 261)  pagenumber (Integer; not allowed in PDF/VT mode or if a document part hierarchy is created) if this option is specified with a value n, the page will be inserted before the existing page n within the page group specified in the group option (or the document if the document doesn't use page groups). If this option is not specified the page will be inserted at the end of the group.  Totate (Integer) The page rotation value. The rotation will affect page display, but does not modify the coordinate system. Possible values are 0, 90, 180, 270. Default: 0  Separation- info' (Option list) An option list containing color separation details for the current page. This will be ignored in Acrobat, but may be useful in third-party software for identifying and correctly previewing separated pages in a pre-separated workflow:  pages (Integer, required for the first page of a set of separation pages, but not allowed for subsequent pages of the same set) The number of pages which belong to the same set of separation pages comprising the color data for a single composite page. All pages in the set must appear sequentially in the file.  spotname (String; required unless spotcolor has been supplied) The name of the colorant for the current page.  spotcolor (Spot color handle) A color handle describing the colorant for the current page.  spotcolor (Spot co	height	user units, if the userunit option has been specified). In order to produce landscape pages use width > height or the rotate option. PDFlib uses width and height to construct the page's MediaBox, but the MediaBox can also explicitly be set using the mediabox option. The width and height options override the parameters with the same name.  The following symbolic ISO page size names can be used as keywords by appending .width or .height (e.g. a4.width, a4.height):
coordinates are specified in the default coordinate system. By default, the MediaBox will be created by using the width and height parameters. The mediabox option overrides the width and height options and parameters.  metadata (Option list) Metadata for the page (see Section 14.2, "XMP Metadata", page 261)  pagenumber (Integer; not allowed in PDF/VT mode or if a document part hierarchy is created) If this option is specified with a value n, the page will be inserted before the existing page n within the page group specified in the group option (or the document if the document doesn't use page groups). If this option is not specified the page will be inserted at the end of the group.  rotate (Integer) The page rotation value. The rotation will affect page display, but does not modify the coordinate system. Possible values are 0, 90, 180, 270. Default: 0  separation-info' (Option list) An option list containing color separation details for the current page. This will be ignored in Acrobat, but may be useful in third-party software for identifying and correctly previewing separated pages in a pre-separated workflow:  pages (Integer; required for the first page of a set of separation pages, but not allowed for subsequent pages of the same set) The number of pages which belong to the same set of separation pages comprising the color data for a single composite page. All pages in the set must appear sequentially in the file.  spotname (String; required unless spotcolor has been supplied) The name of the colorant for the current page.  spotcolor (Spot color handle) A color handle describing the colorant for the current page.  taborder (Keyword; PDF 1.5; only structure allowed in PDF/UA-1) Keyword specifying the tab order for form fields and annotations (Default: structure in Tagged PDF mode for PDF 1.5 and above, otherwise none):  column Column by column from top to bottom, where columns are ordered as specified by the direction suboption of the viewerpreferences option of PDF_begin/end_document().  none The tab orde	label	displayed as a page label (instead of the page number) in Acrobat's status line. The specified numbering scheme will be used for the current and subsequent pages until it is changed again. The combination of
pagenumber' (Integer; not allowed in PDF/VT mode or if a document part hierarchy is created) If this option is specified with a value n, the page will be inserted before the existing page n within the page group specified in the group option (or the document if the document doesn't use page groups). If this option is not specified the page will be inserted at the end of the group.  rotate (Integer) The page rotation value. The rotation will affect page display, but does not modify the coordinate system. Possible values are 0, 90, 180, 270. Default: 0  Separation (Option list) An option list containing color separation details for the current page. This will be ignored in Acrobat, but may be useful in third-party software for identifying and correctly previewing separated pages in a pre-separated workflow:  pages (Integer; required for the first page of a set of separation pages, but not allowed for subsequent pages of the same set) The number of pages which belong to the same set of separation pages comprising the color data for a single composite page. All pages in the set must appear sequentially in the file.  spotname (String; required unless spotcolor has been supplied) The name of the colorant for the current page.  spotcolor (Spot color handle) A color handle describing the colorant for the current page.  taborder (Keyword; PDF 1.5; only structure allowed in PDF/UA-1) Keyword specifying the tab order for form fields and annotations (Default: structure in Tagged PDF mode for PDF 1.5 and above, otherwise none):  column Column by column from top to bottom, where columns are ordered as specified by the direction suboption of the viewerpreferences option of PDF_begin/end_document().  none The tab order is unspecified.  structure Form fields and annotations are visited in the order in which they appear in the structure tree.  row Row by row starting at the topmost row, where the direction within a row is as specified by the direction suboption of the viewerpreferences option of PDF_begin/end_document().	mediabox	coordinates are specified in the default coordinate system. By default, the MediaBox will be created by using the width and height parameters. The mediabox option overrides the width and height options
with a value n, the page will be inserted before the existing page n within the page group specified in the group option (or the document if the document doesn't use page groups). If this option is not specified the page will be inserted at the end of the group.  rotate (Integer) The page rotation value. The rotation will affect page display, but does not modify the coordinate system. Possible values are o, 90, 180, 270. Default: o  separation- info' (Option list) An option list containing color separation details for the current page. This will be ignored in Acrobat, but may be useful in third-party software for identifying and correctly previewing separated pages in a pre-separated workflow:  pages (Integer; required for the first page of a set of separation pages, but not allowed for subsequent pages of the same set) The number of pages which belong to the same set of separation pages comprising the color data for a single composite page. All pages in the set must appear sequentially in the file.  spotname (String; required unless spotcolor has been supplied) The name of the colorant for the current page.  spotcolor (Spot color handle) A color handle describing the colorant for the current page.  taborder (Keyword; PDF 1.5; only structure allowed in PDF/UA-1) Keyword specifying the tab order for form fields and annotations (Default: structure in Tagged PDF mode for PDF 1.5 and above, otherwise none):  column Column by column from top to bottom, where columns are ordered as specified by the direction suboption of the viewerpreferences option of PDF begin/end_document().  none The tab order is unspecified.  structure Form fields and annotations are visited in the order in which they appear in the structure tree.  row Row by row starting at the topmost row, where the direction within a row is as specified by the direction suboption of the viewerpreferences option of PDF_begin/end_document().  (Boolean) If true, the origin of the coordinate system at the beginning of the page will be assumed in the top left corn	metadata	(Option list) Metadata for the page (see Section 14.2, »XMP Metadata«, page 261)
separation- info¹  (Option list) An option list containing color separation details for the current page. This will be ignored in Acrobat, but may be useful in third-party software for identifying and correctly previewing separated pages in a pre-separated workflow:  pages (Integer; required for the first page of a set of separation pages, but not allowed for subsequent pages of the same set) The number of pages which belong to the same set of separation pages comprising the color data for a single composite page. All pages in the set must appear sequentially in the file.  spotname (String; required unless spotcolor has been supplied) The name of the colorant for the current page.  spotcolor (Spot color handle) A color handle describing the colorant for the current page.  taborder (Keyword; PDF 1.5; only structure allowed in PDF/UA-1) Keyword specifying the tab order for form fields and annotations (Default: structure in Tagged PDF mode for PDF 1.5 and above, otherwise none):  column Column by column from top to bottom, where columns are ordered as specified by the direction suboption of the viewerpreferences option of PDF_begin/end_document().  none The tab order is unspecified.  structure Form fields and annotations are visited in the order in which they appear in the structure tree.  row Row by row starting at the topmost row, where the direction within a row is as specified by the direction suboption of the viewerpreferences option of PDF_begin/end_document().  topdown¹ (Boolean) If true, the origin of the coordinate system at the beginning of the page will be assumed in the top left corner of the page, and y coordinates will increase downwards; otherwise the default coordinate	pagenumber <sup>1</sup>	with a value n, the page will be inserted before the existing page n within the page group specified in the group option (or the document if the document doesn't use page groups). If this option is not speci-
Acrobat, but may be useful in third-party software for identifying and correctly previewing separated pages in a pre-separated workflow:  pages (Integer; required for the first page of a set of separation pages, but not allowed for subsequent pages of the same set) The number of pages which belong to the same set of separation pages comprising the color data for a single composite page. All pages in the set must appear sequentially in the file.  spotname (String; required unless spotcolor has been supplied) The name of the colorant for the current page.  spotcolor (Spot color handle) A color handle describing the colorant for the current page.  (Keyword; PDF 1.5; only structure allowed in PDF/UA-1) Keyword specifying the tab order for form fields and annotations (Default: structure in Tagged PDF mode for PDF 1.5 and above, otherwise none):  column Column by column from top to bottom, where columns are ordered as specified by the direction suboption of the viewerpreferences option of PDF_begin/end_document().  none The tab order is unspecified.  structure Form fields and annotations are visited in the order in which they appear in the structure tree.  row Row by row starting at the topmost row, where the direction within a row is as specified by the direction suboption of the viewerpreferences option of PDF_begin/end_document().  topdown¹ (Boolean) If true, the origin of the coordinate system at the beginning of the page will be assumed in the top left corner of the page, and y coordinates will increase downwards; otherwise the default coordinate	rotate	
spotname (String; required unless spotcolor has been supplied) The name of the colorant for the current page.  spotcolor (Spot color handle) A color handle describing the colorant for the current page.  (Keyword; PDF 1.5; only structure allowed in PDF/UA-1) Keyword specifying the tab order for form fields and annotations (Default: structure in Tagged PDF mode for PDF 1.5 and above, otherwise none):  column Column by column from top to bottom, where columns are ordered as specified by the direction suboption of the viewerpreferences option of PDF_begin/end_document().  none The tab order is unspecified.  structure Form fields and annotations are visited in the order in which they appear in the structure tree.  row Row by row starting at the topmost row, where the direction within a row is as specified by the direction suboption of the viewerpreferences option of PDF_begin/end_document().  topdown¹ (Boolean) If true, the origin of the coordinate system at the beginning of the page will be assumed in the top left corner of the page, and y coordinates will increase downwards; otherwise the default coordinate		Acrobat, but may be useful in third-party software for identifying and correctly previewing separated pages in a pre-separated workflow:  pages (Integer; required for the first page of a set of separation pages, but not allowed for subsequent pages of the same set) The number of pages which belong to the same set of separation pages comprising the color data for a single composite page. All pages in the set must
taborder  (Keyword; PDF 1.5; only structure allowed in PDF/UA-1) Keyword specifying the tab order for form fields and annotations (Default: structure in Tagged PDF mode for PDF 1.5 and above, otherwise none):  column  Column by column from top to bottom, where columns are ordered as specified by the direction suboption of the viewerpreferences option of PDF_begin/end_document().  none  The tab order is unspecified.  structure  Form fields and annotations are visited in the order in which they appear in the structure tree.  row  Row by row starting at the topmost row, where the direction within a row is as specified by the direction suboption of the viewerpreferences option of PDF_begin/end_document().  topdown¹  (Boolean) If true, the origin of the coordinate system at the beginning of the page will be assumed in the top left corner of the page, and y coordinates will increase downwards; otherwise the default coordinate		<b>spotname</b> (String; required unless spotcolor has been supplied) The name of the colorant for the current page.
and annotations (Default: structure in Tagged PDF mode for PDF 1.5 and above, otherwise none):  column  Column by column from top to bottom, where columns are ordered as specified by the direction suboption of the viewerpreferences option of PDF_begin/end_document().  none  The tab order is unspecified.  structure  Form fields and annotations are visited in the order in which they appear in the structure tree.  row  Row by row starting at the topmost row, where the direction within a row is as specified by the direction suboption of the viewerpreferences option of PDF_begin/end_document().  topdown¹  (Boolean) If true, the origin of the coordinate system at the beginning of the page will be assumed in the top left corner of the page, and y coordinates will increase downwards; otherwise the default coordinate		<b>spotcolor</b> (Spot color handle) A color handle describing the colorant for the current page.
none The tab order is unspecified.  structure Form fields and annotations are visited in the order in which they appear in the structure tree.  row Row by row starting at the topmost row, where the direction within a row is as specified by the direction suboption of the viewerpreferences option of PDF_begin/end_document().  topdown¹ (Boolean) If true, the origin of the coordinate system at the beginning of the page will be assumed in the top left corner of the page, and y coordinates will increase downwards; otherwise the default coordinate	taborder	and annotations (Default: structure in Tagged PDF mode for PDF 1.5 and above, otherwise none):  column Column by column from top to bottom, where columns are ordered as specified by the
structure  form fields and annotations are visited in the order in which they appear in the structure tree.  row  Row by row starting at the topmost row, where the direction within a row is as specified by the direction suboption of the viewerpreferences option of PDF_begin/end_document().  topdown¹  (Boolean) If true, the origin of the coordinate system at the beginning of the page will be assumed in the top left corner of the page, and y coordinates will increase downwards; otherwise the default coordinate		
the direction suboption of the viewerpreferences option of PDF_begin/end_document().  topdown¹ (Boolean) If true, the origin of the coordinate system at the beginning of the page will be assumed in the top left corner of the page, and y coordinates will increase downwards; otherwise the default coordinate		structure Form fields and annotations are visited in the order in which they appear in the structure
top left corner of the page, and y coordinates will increase downwards; otherwise the default coordinate		
	topdown <sup>1</sup>	top left corner of the page, and y coordinates will increase downwards; otherwise the default coordinate

Table 3.9 Page options for PDF\_begin\_page\_ext() and PDF\_end\_page\_ext()

iabie 3.9 Pag	e options Joi	r PDF_begin_page_ext() and PDF_ena_page_ext()			
option	descriptio	n			
transition	(Keyword) Set the page transition for the current page in order to achieve special effects which may be useful when displaying the PDF in Acrobat's full-screen mode as presentations if openmode=fullscreen (see Table 3.1). Default: replace				
	split	Two lines sweeping across the screen reveal the page			
	blinds	Multiple lines sweeping across the screen reveal the page			
	box	A box reveals the page			
	wipe	A single line sweeping across the screen reveals the page			
	dissolve	The old page dissolves to reveal the page			
	glitter	The dissolve effect moves from one screen edge to another			
	replace	The old page is simply replaced by the new page			
	fly	(PDF 1.5) The new page flies into the old page.			
	push	(PDF 1.5) The new page pushes the old page off the screen			
	cover	(PDF 1.5) The new page slides on to the screen and covers the old page.			
	uncover	(PDF 1.5) The old page slides off the screen and uncovers the new page.			
	fade	(PDF 1.5) The new page gradually becomes visible through the old one.			
trans- parency-		st or keyword; not for PDF/A-1 and PDF/X-1a/3; restrictions apply to PDF/A-2/3 and PDF/X-4/5) transparency group for the page. The following keywords are supported (default: auto):			
group	auto	If transparent objects are present on the page itself or on an imported PDF page, graphics or template, the transparencygroup option is automatically created with a suitable color space; otherwise no transparency group is created.			
	none	(Not allowed for PDF/A-2/3 without output intent and PDF/X-5n if transparency is used on the page) Don't create any transparency group for the page.			
	The follov	ving suboptions can be used to explicitly create a transparency group:			
	colorspac	e (Keyword or ICC profile handle; required for PDF/A-2/3 without output intent and PDF/X-5n if transparency is used on the page) Blending color space for the page (default: none):  DeviceCMYK PDF/A-2/3 and PDF/X-4/5g/pg: only allowed with a CMYK output intent or if the defaultcmyk option has been supplied.  PDF/X-5n: only allowed if the output intent contains the Colorants Cyan, Magenta, Yellow and Black or if the defaultcmyk option has been supplied.			
		DeviceGray PDF/A-2/3 and PDF/X-4/5g/pg: only allowed with a gray or CMYK output intent or if the defaultgray option has been supplied.  PDF/X-5n: only allowed if the output intent contains the Colorant Black or if the			
		defaultcmyk option has been supplied.  DeviceRGB PDF/A-2/3 and PDF/X-4/5g/pg: only allowed with an RGB output intent or if the defaultrgb option has been supplied.  PDF/X-5n: only allowed if the defaultrgb option has been supplied.			
		none (Not allowed for PDF/A-2/3 without output intent and PDF/X-5n if transparency is used on the page) No color space is emitted for the transparency group.			
		srgb Keyword for selecting the sRGB color space			
	isolated	(Boolean) Specifies whether the transparency group is isolated. Default: false			
	knockout	(Boolean) Specifies whether the transparency group is a knockout group. Default: false			
trimbox		e) Specify the TrimBox for the current page. The coordinates are specified in the default coordi- em. Default: no TrimBox entry			
userunit	one of the	keyword; PDF 1.6) A number in the range 175 000 specifying the size of a user unit in points, or e keywords mm, cm, or m which scales to the respective unit. User units don't change the actual tents; they are only a hint to Acrobat which is used when printing the page or using the mea- tools. Default: 1 (i.e. one unit is one point)			

Table 3.9 Page options for PDF begin page ext() and PDF end page ext()

option	description
viewports	(List of option lists; PDF 1.7ext3) Specifies one or more georeferenced areas (viewports) on the page; see Section 12.7, »Geospatial Features«, page 243, for details.
	Viewports allow different geospatial references (specified by the georeference option) to be used on different areas of the page, e.g. for multiple maps. The ordering of the option lists in the viewports list is relevant for overlapping viewports: the last viewport which contains a point will be used for that point.
width	(Float or keyword; not allowed if the topdown option is true) See height option.

1. Only for PDF begin page ext()

### C++ Java C# void suspend\_page(String optlist)

Perl PHP suspend\_page(string optlist)

C void PDF suspend page(PDF \*p, const char \*optlist)

Suspend the current page so that it can later be resumed.

optlist An option list for future use.

Details The full graphics, color, text and layer states of the current page are saved internally. The page can later be resumed with PDF\_resume\_page() to add more content. Suspended pages must be resumed before they can be closed.

Scope page; this function starts document scope, and must always be paired with a matching PDF\_resume\_page() call. In Tagged PDF mode all inline and pseudo items must be closed before calling this function.

### C++ Java C# void resume\_page(String optlist)

Perl PHP resume\_page(string optlist)

C void PDF\_resume\_page(PDF \*p, const char \*optlist)

Resume a page to add more content to it.

*optlist* An option list according to Table 3.10. The following options can be used: *group, pagenumber* 

Details The page must have been suspended with PDF\_suspend\_page(). It will be opened again so that more content can be added. All suspended pages must be resumed before they can be closed, even if no more content has been added.

In Tagged PDF mode it must be kept in mind that resuming a page does not restore any structure item. Instead, the item which is active when <code>PDF\_resume\_page()</code> is called will be the current item for subsequent page contents. It is recommended to use <code>PDF\_activate\_item()</code> to restore a specific structure element on the page as parent for subsequently generated contents.

Scope document; this function starts page scope, and must always be paired with a matching PDF\_suspend\_page() call.

Table 3.10 Options for PDF\_resume\_page()

option	description
group	(String; required if the document uses page groups, but not allowed otherwise) Name of the page group of the resumed page. The group name must have been defined with the groups option in PDF_begin_document().
pagenumber	(Integer) If this option is supplied, the page with the specified number within the page group chosen in the group option (or in the document if the document doesn't use page groups) will be resumed. If this option is missing the last page in the group will be resumed.

### 3.4 Layers

Cookbook A full code sample can be found in the Cookbook topic graphics/starter layer.

C++ Java C# int define\_layer(String name, String optlist)

Perl PHP int define layer(string name, string optlist)

C int PDF\_define\_layer(PDF \*p, const char \*name, int len, const char \*optlist)

Create a new layer definition (requires PDF 1.5).

*name* (Hypertext string) The name of the layer.

**len** (C language binding only) Length of *name* (in bytes). If len = o a null-terminated string must be provided.

optlist An option list with layer settings:

- ► General options: *hypertextencoding and hypertextformat* (see Table 2.3)
- ► Layer control options according to Table 3.11: creatorinfo, defaultstate, initialexportstate, initialprintstate, initialviewstate, intent, language, onpanel, pageelement, printsubtype, removeunused, zoom

Returns A layer handle which can be used in calls to PDF\_begin\_layer() and PDF\_set\_layer\_dependency() until the end of the enclosing document scope.

Details PDFlib will issue a warning if a layer was defined but hasn't been used in the document. Layers which are used on multiple pages should be defined only once (e.g. before creating the first page). If PDF\_define\_layer() is called repeatedly on multiple pages, the layer definitions will accumulate (even if they have the same name), which is usually not desired.

*PDF/A*-1: this function must not be called. PDF/A-2/3: some options are restricted.

PDF/X-1a/2/3: this function must not be called. PDF/X-4/5: some options are restricted.

PDF/UA Some options are restricted.

Scope any except object

Table 3.11 Options for PDF define layer()

option	description	
creatorinfo	(Option list; not for PDF/A-2/3, PDF/X-4/5, and PDF/UA-1) An option list describing the content and the creating application. Both of the following entries are required if this option is used:  creator (Hypertext string) The name of the application which created the layer  subtype (String) The type of content. Suggested values are Artwork and Technical.	
defaultstate	(Boolean) Specifies whether or not the layer is visible by default. Default: true	
initial- exportstate	(Boolean; not for PDF/A-2/3, PDF/X-4/5, and PDF/UA-1) Specifies the layer's recommended export state. If true, Acrobat includes the layer when converting/exporting to older PDF versions or other document formats. Default: true	
initial- printstate	(Boolean; not for PDF/A-2/3, PDF/X-4/5, and PDF/UA-1) The layer's recommended printing state. If true, Acrobat includes the layer when printing the document. Default: true	

Table 3.11 Options for PDF\_define\_layer()

option	description		
initial- viewstate	(Boolean; not for PDF/A-2/3, PDF/X-4/5, and PDF/UA-1) The layer's recommended viewing state. If true, Acrobat displays the layer when opening the document. Default: true		
intent	(Keyword) Intended use of the graphics: View or Design. Default: View		
language	(Option list; not for PDF/A-2/3, PDF/X-4/5, and PDF/UA-1) Specifies the language of the layer:  lang (String; required) The language and possibly locale in the format described in Table 3.1 for the lang option  preferred (Boolean) If true this layer is used if there is only a partial match between the layer and the system language. Default: false		
onpanel	(Boolean; not for PDF/A-2/3, PDF/X-4/5, and PDF/UA-1) If false, the layer name will not be visible in Acrobat's layer panel, and therefore cannot be manipulated by the user. Default: true		
pageelement	(Keyword; not for PDF/A-2/3, PDF/X-4/5, and PDF/UA-1) Specifies that the layer contains a pagination artifact: one of HF (header/footer), FG (foreground image or graphic), BG (background image or graphic), or L (logo).		
printsubtype	(Option list; not for PDF/A-2/3, PDF/X-4/5, and PDF/UA-1) Specifies whether the layer is intended for printing:  subtype (Keyword) One of Trapping, PrintersMarks, or Watermark specifying the kind of content in the layer.  printstate (Boolean) If true, Acrobat activates the layer contents upon printing.		
removeunused	(Boolean) If true and the layer is not used on a page, the layer will not be included in the page's layer list. A layer is considered used on a page if it has been supplied to PDF_begin_layer() at least once on that page. Default: false		
zoom	(List of floats or percentages; not for PDF/A-2/3, PDF/X-4/5, and PDF/UA-1) One or two values specifying the layer's visibility depending on the zoom factor (1.0 means a zoom factor of 100 percent). If one value is provided, it will be used as the maximum zoom factor at which the layer should be visible; if two values are provided they specify the minimum and maximum zoom factor. The keyword maxzoom can be used to specify the largest possible zoom factor.		

### C++ Java C# void set\_layer\_dependency(String type, String optlist)

Perl PHP set\_layer\_dependency(string type, string optlist)

C void PDF\_set\_layer\_dependency(PDF \*p, const char \*type, const char \*optlist)

Define layer relationships (requires PDF 1.5).

*type* The type of dependency or relationship according to Table 3.12.

Table 3.12 Dependency and relationship types for layers

type	notes; options specific for this type
GroupAllOn	The layer specified in the depend option will be visible if all layers specified in the group option are visible. Options specific for this type: depend, group
GroupAnyOn	The layers specified in the depend option will be visible if any layer specified in the group option is visible. Options specific for this type: depend, group
GroupAllOff	The layer specified in the depend option will be visible if all layers specified in the group option are invisible. Options specific for this type: depend, group
GroupAnyOff	The layer specified in the depend option will be visible if any layer specified in the group option is invisible. Options specific for this type: depend, group

Table 3.12 Dependency and relationship types for layers

type	notes; options specific for this type
Lock	(PDF 1.6) The layers specified in the group option are locked, i.e. their state cannot be changed interactively in Acrobat. Options specific for this type: group
Parent	Specify a hierarchical relationship between the layer specified in the parent option and the layers specified in the children option. Setting the parent to invisible automatically sets its children to invisible. A layer cannot belong to more than one parent layer. Options specific for this type: children, parent
Radiobtn	Specify a radio button relationship between the layers specified in the group option. This means that at most one layer in the group is visible at a time, which is particularly useful for multiple language layers. Option specific for this type: group
Title	The layer specified in the parent option does not control any page contents directly, but serves as a hierarchical separator for the layers specified in the children option. Options specific for this type: children, parent

### optlist An option list for layer dependencies:

- ► General option: *hypertextencoding* (see Table 2.3)
- ► Layer dependency options according to Table 3.13: *children, depend, group, parent*

# Details Layer relationships specify the presentation of layer names in Acrobat's layer pane as well as the visibility of one or more layers when the user interactively enables or disables layers.

PDF/A PDF/A-1: this function must not be called.

PDF/X PDF/X-1a/2/3: this function must not be called.

*Scope* any except *object*; Layer relationships should be specified after all layers have been defined.

Table 3.13 Options for PDF\_set\_layer\_dependency()

option	description
children	(List of layer handles; only for type=Parent and Title) One or more layer handles specifying the layers subordinate to the provided parent layer.
depend	(Layer handle; only for type=GroupAllOn, GroupAnyOn, GroupAllOff, and GroupAnyOff) The layer which is controlled by the layers specified in the group option.
group	(List of layer handles; only for type=GroupAllOn, GroupAnyOn, GroupAllOff, GroupAnyOff, Lock, and Radiobtn) One or more layer handles comprising the group. For type=Lock all layers in the group will be locked.
parent	(Layer handle; only for type=Parent and Title) The layer which is the parent of the layers specified in the children option.

### C++ Java C# void begin\_layer(int layer)

Perl PHP begin\_layer(int layer)

C void PDF\_begin\_layer(PDF \*p, int layer)

Start a layer for subsequent output on the page (requires PDF 1.5).

layer The layer's handle, which must have been retrieved with PDF\_define\_layer().

Details All content placed on the page after this call, but before any subsequent call to PDF\_begin\_layer() or PDF\_end\_layer() will be part of the specified layer. The content's visibility depends on the layer's settings.

This function activates the specified layer, and deactivates any layer which may be currently active.

Layers for annotations, images, graphics, templates, and form fields can be controlled with the *layer* option of the respective functions.

Scope page

C++ Java C# void end layer()

Perl PHP end\_layer()

C void PDF\_end\_layer(PDF \*p)

Deactivate all active layers (requires PDF 1.5).

Details Content placed on the page after this call will not belong to any layer. All layers must be closed at the end of a page.

In order to switch from layer A to layer B a single call to <code>PDF\_begin\_layer()</code> is sufficient; it is not required to explicitly call <code>PDF\_end\_layer()</code> to close layer A. <code>PDF\_end\_layer()</code> is only required to create unconditional content (which is always visible), and to close all layers at the end of a page.

Scope page

# **4 Font and Text Functions**

# 4.1 Font Handling

C++ Java C# int load\_font(String fontname, String encoding, String optlist)

Perl PHP int load\_font(string fontname, string encoding, string optlist)

C int PDF\_load\_font(PDF \*p, const char \*fontname, int len, const char \*encoding, const char \*optlist)

Search for a font and prepare it for later use.

**fontname** (Name string) Name of the font. It can alternatively be provided via the *fontname* option which overrides this parameter. See option *fontname* in Table 4.2 for details.

**len** (C language binding only) Length of *fontname* in bytes. If len = o a null-terminated string must be provided.

**encoding** Name of the encoding. It can alternatively be provided via the *encoding* option which overrides this parameter. See option *encoding* in Table 4.2 for details. Note the following common encoding-related problems:

- ► An 8-bit encoding was supplied but the font does not contain any glyph for this encoding, or the font is a standard CJK font.
- ► The encoding *builtin* was supplied, but the font does not contain any internal encoding. This can only happen for TrueType fonts.
- ► A CMap was supplied but doesn't match the font.

*optlist* An option list with the following options:

- ► General option: *errorpolicy* (see Table 2.1)
- ► Font loading options according to Table 4.2: ascender, autosubsetting, capheight, descender, dropcorewidths, embedding, encoding, fallbackfonts, fontname, initialsubset, keepfont, keepnative, linegap, metadata, optimize-invisible, preservepua, readfeatures, readkerning, readselectors, readshaping, readvertical-metrics, replacementchar, simplefont, skipembedding, skipposttable, subsetlimit, subsetminsize, subsetting, unicodemap, vertical, xheight

Returns A font handle for later use with PDF\_info\_font(), text output functions, and the font text appearance option. If the requested font/encoding combination cannot be loaded due to a configuration problem (e.g. a font, metrics, or encoding file could not be found, or a mismatch was detected), an error code of -1 (in PHP: o) will be returned or an exception raised. The error behavior can be changed with the errorpolicy option.

If the function returns an error you can request the reason of the failure with PDF\_get\_errmsg(). Otherwise, the value returned by this function can be used as font handle when calling other font-related functions. The returned handle doesn't have any significance to the user other than serving as a font handle.

The returned font handle is valid until the font is closed with PDF\_close\_font(). Finishing the document with PDF\_end\_document() closes each open font handle unless the option keepfont has been supplied in the respective PDF\_load\_font() call, or the font has been loaded in object scope (i.e. outside of any document).

Details This function prepares a font for later use.

Repeated calls: when this function is called again with the same font name, the same encoding, and the same options, the same font handle as in the first call will be returned. Exceptions: if one of the following options has been specified in the first call, but not in the subsequent call, the second font handle will nevertheless be identical to the first font handle: <code>embedding, readkerning, replacementchar, fallbackfonts, metadata</code>. Similarly, the <code>initialsubset</code> option will be ignored when comparing fonts, e.g. if the font has first been loaded without <code>initialsubset</code> and is loaded again with <code>initialsubset</code>, a handle to the first font will be returned and <code>initialsubset</code> will not have any effect.

Trying to load a font again will fail if *embedding=false* in the first call and *embedding=true* in the second call. This situation usually points to a problem in the application.

Implicit font loading: in addition to explicitly loading a font with <code>PDF\_load\_font()</code>, some API functions (e.g. <code>PDF\_add/create\_textflow()</code> or <code>PDF\_fill\_textblock()</code>) can implicitly load a font for which the font name and encoding have been specified in an option list. A new font handle will be created unless the font has already been loaded earlier.

Some text output features are not available for certain encodings (see Table 4.1). In non-Unicode language bindings, the option *textformat=auto* behaves as follows (note that all UTF formats are allowed for both cases):

- ► Wide character encodings: text in the loaded font is expected in text format *utf16* (for *encoding=qlyphid* surrogates will not be interpreted)
- Byte- and multibyte encodings: text in the loaded font is expected in text format bytes.

PDF/A All fonts must be embedded.

PDF/UA All fonts must be embedded.

*PDF/X* All fonts must be embedded.

Table 4.1 Availability of PDFlib features for various encodings

. , ,	, ,	9		
feature	unicode and Unicode CMaps	8-bit encodings	legacy CMaps, cp936 etc.	glyphid
Textflow	yes	yes	yes¹	yes
glyph replacement	yes²	yes	yes¹	-
fallback fonts	yes²	yes	yes¹	-
shaping	yes²	-	yes¹	yes
OpenType layout features	yes	_	yes¹	yes

<sup>1.</sup> This feature is not available for CJK fonts with keepnative=true.

<sup>2.</sup> This feature is not available for standard CJK fonts with Unicode CMaps or keepnative=true.

Table 4.2 Font loading options for PDF load font() and implicit font loading

iabie 4.2 Font	t loading options for PDF_load_font( ) and implicit font loading		
option	description		
ascender	(Integer between -2048 and 2048) Force the corresponding typographic property to the specified value. This will override any values found in the font, and is especially useful if the font does not contain any such information (e.g. Type 3 fonts). Default: the value in the font if present, or an estimated value otherwise (which can be queried with PDF_info_font())		
auto- subsetting	(Boolean) Dynamically decide whether or not the font will be subset, subject to the subsetlimit and subsetminsize options and the actual usage of glyphs. This option will be ignored if the subsetting option has been supplied. Default: true		
capheight	(Integer between -2048 and 2048) See ascender above.		
descender	(Integer between -2048 and 2048) See ascender above.		
dropcore- widths	(Boolean; unsupported; forced to false for PDF/A, PDF/UA, and PDF/X) The widths for unembedded core fonts will not be emitted in the generated PDF. The slightly reduces output file size, but may create incorrect text rendering for certain characters. It is strongly recommended to keep this option at its default value. Default: false		
embedding	(Boolean; must be true for PDF/A, PDF/UA and PDF/X; will be ignored for SING and Type 3 fonts which are always embedded) Controls whether or not the font will be embedded. If a font is to be embedded, the font outline file must be available in addition to the metrics information (this is irrelevant for TrueType and OpenType fonts), and the actual font outline definition will be included in the PDF output. If a font is not embedded, only general information about the font is included in the PDF output.		
	Default: generally false, but true in certain situations involving TrueType and OpenType fonts with encodings which result in conversion to a CID font. Although PDFlib will automatically embed such fonts, font embedding can be prevented by setting embedding to false. In this case the font must be installed on the system where the PDF documents are viewed or printed.		
	The option embedding=false will be ignored if the same font has already been loaded earlier with embedding=true. The embedding behavior for fonts with invisible text can be modified with the optimizeinvisible option even for embedding=true.		
	Font embedding can also be controlled with the skipembedding option.		
encoding	(String; required for implicit font loading if the text appearance option font is not specified) Encoding in which incoming text for this font is interpreted:  Wide character encodings:  ► unicode or the name of a Unicode CMap  ► Identity-H or Identity-V for CID addressing  ► glyphid: all glyphs in the font can be addressed by their font-specific ID		
	Byte and multibyte encodings:  ► one of the predefined 8-bit encodings winansi, macroman, macroman_apple, ebcdic, ebcdic 37,		

- one of the predefined 8-bit encodings winansi, macroman, macroman\_apple, ebcdic, ebcdic\_37, pdfdoc, iso8859-X, or cpXXXX, and non-Unicode (legacy) CMaps
- ► (not for Unicode-capable language bindings) cp932, cp936, cp949, or cp950 for CJK codepages
- ▶ host or auto or the name of a user-defined encoding or an encoding known to the operating system
- ▶ builtin to select the font's internal encoding (mostly for symbolic fonts);

PDF\_load\_font(): this option can alternatively be provided as function parameter.

PDF\_fill\_textblock(): this option is required unless the string in the text parameter is empty and the defaulttext property is used, or the font option has been supplied.

Table 4.2 Font loading options for PDF load font() and implicit font loading

### option

### description

fallbackfonts (List of option lists according to Table 4.3) Specify one or more fallback fonts for the loaded font. Each fallback font must be defined by a font handle in the font suboption or suitable suboptions for implicit font loading. Fallback fonts are not supported for some combinations of font type and encoding (see Table 4.1).

> If glyphcheck=replace and the text contains a character which is not part of the base font's 8-bit encoding, or the base font does not contain a glyph for the character, or glyph replacement is forced via the forcechars suboption, PDFlib will search a glyph for this character in all specified fallback fonts in the order in which they are listed. If a suitable glyph is found in one of the fallback fonts, the character will be rendered with this glyph; otherwise the usual glyph replacement mechanism applies.

### fontname

(Name string; required for implicit font loading except for PDF fill textblock() if the text appearance option font is not specified) Real or alias name of the font (case is significant). This name will be used to find the font data. On Windows, font style names can be appended to the font name after a comma (see PDFlib Tutorial for details). If fontname starts with an "@' character the font will be applied in vertical writing mode.

PDF\_load\_font(): the font name can alternatively be provided as function parameter.

### fontstyle

(Keyword; deprecated) Controls the creation of artificial font styles. Possible keywords are normal, bold, italic, bolditalic. All text created with this font will be styled with the fakebold and/or italicangle text appearance options as appropriate. Unless another value of italicangle has been set, -12 is used. If this option is applied to one of the core fonts, the appropriate bold, italic, or bolditalic font variant will be selected instead of faking the font style. If no such font is available (e.g. applying bold to Times-Bold), the option is ignored. Default: normal

### initialsubset

(List of Unichars or Unicode ranges, or list of keywords; only relevant for embedding=true and subsetting=true) Specify the Unicode values for which glyphs will be included in the initial font subset. This can be used to reduce the PDF output file size by creating identical subsets, which facilitates later optimizations when merging multiple documents. The Unicode values can be specified explicitly by Unichars or Unicode ranges, or implicitly by the name of an 8-bit encoding. Unichars and Unicode ranges have precedence over encoding names. Supported keywords (default: empty):

empty

The initial font subset will be empty; the contents of the subset will be determined by the text in the document.

### any 8-bit encoding name

All Unicode values found in the encoding will be included in the initial subset. Glyphs for additional characters will be added to the subset automatically if required by the text in the document or by the features and shaping text options.

### keepfont

(Boolean; not allowed for Type 3 fonts) If false the font will be deleted automatically in PDF end document(). If true the font can also be used in subsequent documents until PDF close font() has been called. Default: true if PDF load font() is called in object scope, otherwise false

### keepnative

(Boolean; only relevant for unembedded CJK fonts with a predefined CMap; will be ignored for other fonts or custom CMaps; will be forced to false if embedding=true) If false, text in this font will be converted to CID values when creating PDF output. The text supplied to API functions must still match the selected CMap (e.g. Shift-JIS). However, the font can be used in Textflow and all simple text output functions (but not in form fields). Except for glyph replacement and fallback fonts which are unavailable, a font with Unicode CMaps will behave as with encoding=unicode.

If true, text in this font will be written to the PDF output in its native format according to the specified CMap. The font can be used in form fields and all simple text output functions, but not in Textflow. Default: false for TrueType fonts or embedding=true, and true otherwise.

### linegap

(Integer between -2048 and 2048) See ascender above.

### metadata

(Option list) Supply metadata for the font (see Section 14.2, »XMP Metadata«, page 261)

Table 4.2 Font loading options for PDF_load_font() and implicit font loading			
option	description		
monospace	(Integer between 1 and 2048; not for PDF/A and PDF/UA; deprecated) Forces all glyphs in the font to use the specified width (in the font coordinate system: 1000 units equal the font size). For Type 3 fonts all glyph widths which are different from 0 will be modified. This option should only be used for standard CJK fonts, and is not supported for core fonts; it will be ignored if the font is embedded. Default: absent (metrics from the font will be used)		
optimize- invisible	(Boolean; not for PDF/X-1/2/3) If true, fonts which are exclusively used for invisible text (i.e. text-rendering=3) will not be embedded even if embedding=true. This may be useful to avoid font embedding for PDF/A output with invisible text containing OCR results. Even if the font is not embedded, font files must be configured as usual since PDFlib decides about non-embedding only at the end of the document. Default: false		
preservepua	(Boolean) If true, characters which are mapped to a Unicode value in the Private Use Area (PUA) in the font retain their PUA value in the PDF output. This may be useful if the PUA characters carry locally defined semantics such as Japanese Gaiji/EUDC characters. If false, PUA characters are mapped to U+FFFD (Unicode replacement character) in the ToUnicode CMap in the PDF output. Default: false		
readfeatures	(Boolean; only relevant for TrueType and OpenType fonts and encoding=unicode, glyphid, or Unicode CMaps) Specifies whether the feature tables of a TrueType or OpenType font will be read from the font. Actually applying OpenType features to text is controlled by the features option (see Table 5.4). Setting this option to false may speed up font loading if OpenType features are not required. Default: true		
readkerning	(Boolean) Controls whether or not kerning values will be read from the font. Actually applying the kerning values to text is controlled by the kerning text option (see Table 4.7). Setting this option to false may speed up font loading if kerning is not required. Default: true for horizontal writing mode, false for vertical writing mode		
readselectors	s (Boolean; only relevant for TrueType and OpenType fonts) If true, the variation selectors will be read from the font if available. This is required for automatically substituting Ideographic Variation Sequence (IVS) within Unicode text. Default: true		
readshaping	(Boolean; only relevant for TrueType and OpenType fonts and the encodings unicode and glyphid) Specifies whether the shaping tables of a TrueType or OpenType font will be read, which is a requirement for complex script shaping. Actually shaping text is controlled by the shaping option (see Table 5.4). Setting readfeatures to false can save memory if shaping is not required. Default: true		
readvertical- metrics	(Boolean) If true and the option vertical is also true the vertical metrics of a TrueType or OpenType font (if present) is used for formatting the text output. Default: false		
replace- mentchar	(Unichar or keyword; only relevant for glyphcheck=replace; ignored for fonts loaded with a code CMap or glyphid encoding) Glyphs which are not available in the selected font and whe be substituted by fallback fonts or typographically similar characters will be replaced with the Unicode value. If the font doesn't contain any glyph for the specified Unicode character, the auto will be applied. U+0000 can be used to specify the font's »missing glyph« symbol. For sfonts loaded with encoding=builtin the byte code must be supplied instead of the Unicode following keywords can be used as an alternative to a Unicode character (default: auto):		
	auto	The first character from the following list for which a glyph is available in the font will be used as a replacement character: U+00A0 (NO-BREAK SPACE), U+0020 (SPACE), U+0000 (missing glyph symbol).	
	drop	No output will be created for the character.	
	error	An exception will be thrown if a typographically similar character is not available. This may be used to avoid unreadable text output.	
simplefont	(Boolean; only relevant for TrueType fonts with an 8-bit encoding) If this option is true, the font is emited as simple font instead of as a CID font. For some PDF viewers (particularly Acrobat) this is required jsuccessful font substitution if the font is not installed on the viewing machine. The value true is reconmended when loading fonts for use in form fields. Default: false		

Table 4.2 Font loading options for PDF\_load\_font() and implicit font loading

Tuble 4.2 Full	odding options for PDF_load_font( ) and in	iplicit Joht loading	
option	description		
skip- embedding	one or more of the conditions specified in t	ing=true) Silently ignore font embedding if the font satisfies the list. This may be useful in situations where font embedding ont is preferable for specific kinds of fonts or error situations.	
		Type font and cannot be embedded because it doesn't permit Type flag in the font's OS/2 table.	
	<b>hostfont</b> The font was loaded as a host j	ont.	
	latincore The font is included in the set of be embedded because no font	f 14 Latin core fonts (see PDFlib Tutorial for full list), but cannot outline file is available.	
	metricsonly		
	Only the PFM or AFM metrics for because no font outline (PFA, P	le for the font is available, but the font cannot be embedded FB) file is available.	
	standardcjk		
	The font is included in the set of cannot be embedded because i	f standard CJK fonts (see PDFlib Tutorial for full list), but no font outline file is available.	
	Default: empty list		
	In PDF/A, PDF/X and PDF/UA only an empt	y list is allowed.	
skippost- table	(Boolean; unsupported; only relevant for TrueType and OpenType fonts) Specifies whether the post table of TrueType/OpenType fonts will be parsed to determine glyph names. Setting this option to true can speed up font loading, but glyph name references to glyphs with non-standard names will not work for the font (this mainly affects symbolic fonts, but usually not text fonts). Default: false		
subsetlimit	(Float or percentage; ignored for Type 3 fonts) Disable automatic font subsetting if the percentage of glyphs used in the document related to the total number of glyphs in the font exceeds the provided percentage. Default: 100%		
subsetminsize	(Float; ignored for Type 3 fonts) Disable automatic font subsetting if the size of the original font file is less than the provided value in KB. Default: 50		
subsetting	(Boolean) Controls whether or not the font will be subset. Subsetting for Type 3 fonts requires a two-pass definition of the font (see PDFlib Tutorial), and the subsetting option must be provided in the first call to PDF_load_font(). Default: subsetting is enabled automatically based on the subsetlimit/subsetmin-size settings.		
unicodemap	(Boolean; must not be set to false for PDF nicode CMaps. This option will be ignored	F/A-1a/2a/2u/3a/3u and PDF/UA-1) Controls generation of ToU- in Tagged PDF mode. Default: true	
vertical	(Boolean; only for TrueType and OpenType fonts; will be ignored for predefined CMaps, and will be forced to true if the font name starts with @) If true, the font will be prepared for vertical writing mode.		
xheight	(Integer between -2048 and 2048) See ascender above.		

Table 4.3 Suboptions for the fallbackfonts option of PDF load font()

option	description		
font loading options	If the font is specified implicitly (i.e. via the fontname and encoding options, as opposed to the font option), all font loading options according to Table 4.2 except fallbackfonts can be supplied as suboptions. Fonts loaded with a non-Unicode CMap can not be used as fallback fonts.		
font	(Font handle) A font handle returned by a call to PDF_load_font() without the fallbackfonts option. If this option is supplied, all font loading options (including fontname and encoding) will be ignored. The font must not be a standard CJK font with embedding=false and keepnative=true.		
fontsize	(Float or percentage) Size of the fallback font in user coordinates or as a percentage of the current font size. This option can be used to adjust the size of the fallback font if the design size of the fallback font doesn't match that of the base font. Default: 100%		
forcechars	(List of Unichars or Unicode ranges, or single keyword) Specify characters which are always rendered with glyphs from the fallback font (regardless of the glyphcheck setting). The fallback font must contain glyphs for the specified characters (if individual characters are specified), or at least glyphs for the first and last characters in the specified Unicode range. Unicode values can be specified for this option even if an 8-bit encoding has been specified for the base font.  One of the following keywords can be supplied:  gaiji		
textrise	(Float or percentage) Text rise value (see Table 4.7). Percentages are based on the size specified for the fall-back font (i.e. after applying the fontsize suboption if present). This option can be used to adjust the position of text in the fallback font if the design size of the fallback font doesn't match that of the base font. Default: o		

### C++ Java C# void close\_font(int font)

Perl PHP close font(int font)

C void PDF close font(PDF \*p, int font)

Close an open font handle which has not yet been used in the document.

**font** A font handle returned by PDF\_load\_font() which has not already been used in the document or closed.

Details This function closes a font handle, and releases all resources related to the font. The font handle must not be used after this call. Usually fonts will automatically be closed at the end of a document. However, closing a font is useful in the following situations:

- ► After querying font properties with PDF\_info\_font() it was determined that the font will not be used in the current PDF document.
- ► A font was retained across document boundaries (with the *keepfont* option of *PDF\_load font())*, but now it should be disposed because it is no longer required.

If the font has already been used in the current document it must not be closed.

C++ Java C# double info\_font(int font, String keyword, String optlist)

Perl PHP float info font(int font, string keyword, string optlist)

C double PDF\_info\_font(PDF \*p, int font, const char \*keyword, const char \*optlist)

Query detailed information about a loaded font.

**font** A font handle returned by **PDF** load font(), or -1 (in PHP: 0) for some keywords.

**keyword** A keyword specifying the requested information according to Table 4.5. The following keywords can be used:

- ► Keywords for glyph mapping: cid, code, glyphid, glyphname, unicode
- ► Font metrics: ascender, capheight, descender, italicangle, linegap, xheight
- ► Font file, name, and type: cidfont, familyname, fontfile, fontname, fonttype, metricsfile, outlineformat, singfont, standardfont, supplement
- ► Technical font information: feature, featurelist, hostfont, kerningpairs, numglyphs, shapingsupport, vertical
- Keywords for Ideographic Variation Selectors: maxuvsunicode, minuvsunicode, selector, selectorlist
- ► Font/encoding relationship: codepage, codepagelist, encoding, fallbackfont, keepnative, maxcode, numcids, numusableglyphs, predefcmap, replacementchar, symbolfont, unicodefont, unmappedglyphs
- Results of font processing for the current document: numusedglyphs, usedglyph, willembed, willsubset

*optlist* An option list which additionally qualifies the selected keyword. The following options can be used:

- ► Keyword-specific options which are detailed along with the corresponding keyword in Table 4.5.
- Mapping options according to Table 4.4 for specifying glyphs:
   cid, code, glyphid, glyphname, selector, unicode.
   These options define the source value for the mapping keywords cid, code, glyphid, glyphname, and unicode. The mapping options are mutually exclusive. The code, glyphname, and unicode options can be combined with the encoding option.

Table 4.4 Options for specifying glyphs in PDF info font()

option	description	
cid	(Number) CID value of the glyph; only reasonable if cidfont=1	
code	(Number in the range o255; only for fonts with 8-bit encoding) Encoding slot	
glyphid	(Number in the range o65535) Internal glyph id	
glyphname	(String) Name of a glyph; not reasonable if cidfont=1	
selector	(Unichar) Unicode value of a variation selector in the range U+0xFE00U+FE0F or U+E0100U+E01EF. All values returned by the selector keyword can be supplied here.	
unicode	(Unichar) Unicode character	

Returns The value of some font or encoding property as requested by *keyword* and in some cases auxiliary options. For unspecified combinations of keyword and options -1 (in PHP: o)

will be returned. If the requested keyword produces text, a string index is returned, and the corresponding string must be retrieved with <code>PDF\_get\_string()</code>.

*Details* This function supplies information from the following distinct sources:

- ► If a valid font handle is supplied it returns information gathered from the font. Examples: font metrics, name, or type; *unicode* value for a particular *glyphid*.
- ► If font = -1 (in PHP: o) and the encoding option is supplied it returns information about this encoding. Example: unicode value for a code in the encoding.
- ► If font = -1 (in PHP: o) and the encoding option is not supplied it returns information gathered from PDFlib's internal tables. Example: unicode value for a particular glyphname.

Table 4.5 Keywords and options for PDF\_info\_font()

keyword	description		
ascender	Metrics va faked fontsize	lue for the ascender. Supported options (default: fontsize=1000): (Boolean) 1 if the value had to be estimated because it was not available in the font or metrics file, otherwise o (Fontsize) Value will be scaled to the specified font size	
capheight	Metrics value for the capheight. See ascender.		
cid	CID for the	e specified glyph, or -1 if not available. Supported options: cid, glyphid, unicode, selector	
cidfont	1 if the fon	t will be embedded as a CID font, otherwise o	
code	Number in the range o255 specifying an encoding slot or -1 if no such slot was found in the font or in the encoding (if the encoding option was supplied and font=-1 (in PHP: 0)). Supported options are the mapping options code, glyphid, glyphname, unicode plus the following:  encoding (String) Name of an 8-bit encoding		
codepage	of TrueTyp <b>name</b>	ether the font supports a specific codepage. The information will be taken from the OS/2 table te/OpenType fonts if available. Supported option:  (String; required) Name of a codepage in the form cpXXXX, where XXXX indicates the decimal number of a codepage (e.g. cp437, cp1252)  ving return values indicate whether the specified codepage is supported by the font:  Unknown because the font is not a TrueType or OpenType font.  Font does not support the specified codepage.  Font supports the specified codepage.	
codepagelist	String index of a space-separated list of all codepages supported by the font (in the form cpXXXX), or -1 if the codepage list is unknown because the font is not a TrueType or OpenType font (see codepage).		
descender	Metrics value for the descender. See ascender.		
encoding	String inde api actual	ex of the name of the font's encoding or CMap. Supported options (default: actual): (Boolean) If true, the encoding name as specified in the API (Boolean) If true, the name of the actual encoding used for the font	
fallbackfont	tion. This of	the base or fallback font which will be used to render the character specified in the unicode op- can be used to check which font in the chain of fallback fonts actually provides the glyph used ccified character. If the character cannot be rendered with any of the base or fallback fonts, -1 urned. Supported option: unicode	
familyname	String inde	ex of the name of the font family, or -1 if unavailable	

Table 4.5 Keyw	vords and options for PDF_info_font()			
keyword	description			
feature	Check whether the font contains a specific OpenType feature table which is supported by PDFlib. Supported options:			
	language (Keyword; only if script is supplied) Specifies the language name. Default: _none			
	name (Keyword; required) Specifies the four-character name of an OpenType feature table, e.g. liga (standard ligatures), ital (italic forms in CJK fonts), vert (vertical writing). Feature kern can not be queried.			
	script (Keyword) Specifies the script name. Default: _none			
	An exception is thrown if an unknown keyword for language, name, or script is supplied; see PDFlib Tutorial for lists of known keywords. The following return values indicate whether the specified OpenType feature table is present in the font and supported by PDFlib:			
	-1 No feature tables are available in the font.			
	<b>o</b> The feature is not available for the specified specified script and language in the font, or is not known to PDFlib.			
	The feature is available for the specified script and language.			
featurelist	String index of a space-separated list of all features which are available in the font and supported by PDFlib, or -1 if no feature tables are available.			
fontfile	String index of the path name for the font outline file, or -1 if unavailable			
fontname	String index of the font name, or -1 if unavailable. Supported options (default: acrobat):			
	acrobat (Boolean) If true, the font name as displayed in Acrobat			
	api (Boolean) If true, the font name as specified in the API			
	full (Boolean) If true, the /FontName entry in the PDF font descriptor			
fontstyle	String index for the value of the fontstyle option (normal, bold, italic, or bolditalic)			
fonttype	String index of the font type, or -1 if unavailable. Known font types are Multiple Master, OpenType, TrueType, TrueType (CID), Type 1, Type 1 (CID), Type 1 CFF, Type 1 CFF (CID), Type 3			
glyphid	Number in the range o65535 specifying the font-internal id (GID) of the specified glyph, or -1 if no such glyph was found. Supported options are the mapping options cid, code, glyphid, glyphname, unicode, selector.			
glyphname	String index of the name of the specified glyph, or -1 if no such glyph was found in the font or in the specified encoding (if the encoding option was supplied and font=-1 (in PHP: 0)). Supported options are the mapping options code, glyphid, glyphname, unicode plus the following:  encoding (String) Name of an 8-bit encoding			
hostfont	1 if the font is a host font, 0 otherwise			
italicangle	Italic angle of the font (ItalicAngle in the PDF font descriptor)			
keepnative	The resulting value of the keepnative option			
kerningpairs	Number of kerning pairs in the font			
linegap	Metrics value for the linegap. See ascender.			
maingid	Glyph ID of the main glyph (member mainGID of SING table).			
maxcode	Highest code value for the font's encoding, in particular: oxFF for single-byte encodings, numglyphs-1 for encoding=glyphid, and the highest Unicode value in the encoding otherwise.			
metricsfile	String index of the path name for the font metrics file (AFM or PFM), or -1 if unavailable			
maxuvs- unicode	Largest Unicode value which may be contained in a valid Ideographic Variation Sequence (IVS).			

Table 4.5 Keywords and options for PDF info font()

iabie 4.5 Keyw	vords and options for PDF_info_font()
keyword	description
minuvs- unicode	Smallest Unicode value which may be contained in a valid Ideographic Variation Sequence (IVS).
monospace	(Deprecated) Value of the monospace option, or o if it hasn't been supplied
numcids	Number of CIDs if the font uses a standard CMap, otherwise -1
numglyphs	$Number\ of\ glyphs\ in\ the\ font\ (including\ the\ . notdef\ glyph).\ Since\ GIDs\ start\ at\ o\ the\ highest\ possible\ GID\ value\ is\ one\ smaller\ than\ numglyphs.$
numusable- glyphs	Number of glyphs in the font which can be reached by the encoding supplied in PDF_load_font()
numused- glyphs	Number of glyphs used in generated text so far.
outlineformat	Font format; one of PFA, PFB, LWFN, TTF, OTF. For TTC and WOFF fonts the keyword for the underlying base font format is returned, e.g. TTF. For CEF fonts the returned string is OTF.
predefcmap	String index of the name of a predefined CMap which was specified as encoding for the font, or -1 if unavailable.
replace- mentchar	Unicode value of the character specified in the replacement char option. For symbolic fonts loaded with encoding=builtin the code will be returned instead of the Unicode value.
selector	Unicode value of the variation selector with the number specified in the index option. If the index option is not specified or the specified selector is not available in the font, -1 is returned. Supported option: index (Non-negative Integer) Index of a selector.
selectorlist	String index of a string containing a space-separated list of the Unicode values of all variation selectors in the font. Each value is provided in the form hhhhh where h is a hexadecimal digit.
shaping- support	1 if the font supports shaping and the readshaping option was supplied when loading the font, otherwise o
singfont	ı if the font is a SING (gaiji) font, otherwise o
standardfont	ı if the font is a PDF core font or a standard CJK font, otherwise o
supplement	Supplement number of the character collection for fonts with a standard CJK CMap, otherwise o
symbolfont	1 if the font is a symbolic font, o otherwise (symbol flag in the PDF font descriptor)
unicode	Unicode UTF-32 value for the specified glyph, or -1 if no Unicode value was found in the font or encoding (if the encoding option was supplied and font=-1 (in PHP: o)). Supported options are the mapping options cid, code, glyphid, glyphname, unicode, selector plus the following:  encoding (String) Name of an 8-bit encoding
unicodefont	1 if the font/encoding combination provides Unicode mapping for the glyphs, otherwise o. CJK fonts with non-Unicode CMaps and keepnative=true will return o.
unmapped- glyphs	Number of glyphs in the font which are mapped to Unicode PUA values, regardless of whether the PUA value was already present in the font or has been assigned by PDFlib.
usedglyph	1 if the specified glyph ID was used in the text, otherwise o. Supported option: glyphid
vertical	1 if the font is for vertical writing mode, otherwise o
weight	Font weight in the range 100900; 400=normal, 700=bold
willembed	1 if the font will be embedded (via the embedding option or forced font embedding), otherwise o

Table 4.5 Keywords and options for PDF\_info\_font()

keyword	description
willsubset	1 if a font subset will be created (if autosubsetting=true, the subsetlimit must be reached for subsetting to be activated), otherwise o
xheight	Metrics value for the xheight. See ascender.

### 4.2 Text Filter and Appearance Options

In this section the term *text* designates content strings, i.e. text with a specified appearance (font, color, etc.). In contrast, name strings and hypertext strings (e.g. file names) don't have any appearance; see PDFlib Tutorial for details.

Text options can be used with PDF\_set\_text\_option(), PDF\_fit/info\_textline(), PDF\_fill\_textblock() and PDF\_add/create\_textflow(). Text options also apply to table cells and text Blocks. The following groups of text options are available:

- ► text filter options according to Table 4.6;
- ► text appearance options according to Table 4.7;
- ► shaping and typographic options according to Table 5.4 (not for PDF\_set\_text\_option()).

 $\label{lem:continuous} Table~4.6~~ \textit{Text filter options for PDF\_set\_text\_option(), PDF\_fit/info\_textline(), PDF\_fill\_textblock()} \ and \ PDF\_add/create\_textflow()$ 

	·/		
option	description		
actualtext	(Boolean; only for PDF_set_text_option(), PDF_fit_textline(), and PDF_fill_textblock()) If true, PDFlib creates a marked content Span with suitable ActualText if the Unicode value(s) derived from the ToUnicode CMap wouldn't be correct and no user-provided Alt or ActualText was provided. This ensures correct text extraction for glyphs which are used to represent multiple similar looking Unicode values in a font, e.g. Ohm and Omega. Default: true		
charref	(Boolean) If true, enable substitution of numeric and character entity references and glyph name references in content strings.¹ Default: the global charref option		
escape- sequence	(Boolean) If true, enable substitution of escape sequences in content strings. Default: the global escapes equence option		
glyphcheck	(Keyword) Glyph checking policy: what happens if a code in the text cannot be mapped to a glyph in the selected font (default: the global glyphcheck option) <sup>1</sup> :  error An exception is thrown for unavailable glyphs. A detailed error message can be retrieved with		
	PDF_get_errmsg().		
	<b>none</b> No checking. notdef glyphs trigger an exception in PDF/A, PDF/UA-1 or PDF/X-4/5 mode; otherwise notdef glyphs may appear in the output.		
	replace Try to replace unavailable glyphs with typographically similar characters in the base and fallback fonts and decompose ligatures. If no suitable glyph could be found, the character is handled according to the replacementchar option.		

Table 4.6 Text filter options for PDF\_set\_text\_option(), PDF\_fit/info\_textline(), PDF\_fill\_textblock() and PDF\_add/ create textflow()

option	description		
normalize		rd; ignored for encoding=glyphid and non-Unicode CMaps) Normalize incoming text to one of code normalization forms (default: none):	
	none	Do not apply any normalization. This is the default behavior; the client is responsible for supplying text which can be represented with glyphs from the selected font.	
	nfc	Normalization Form C (NFC): canonical decomposition followed by canonical composition. NFC replaces combining sequences with precomposed characters. This is useful for workflows with combining sequences since fonts usually contain only glyphs for the precomposed character. Without NFC normalization PDFlib emits a sequence of multiple characters instead of the precomposed character.	
	nfkc	Normalization Form KC (NFKC): compatibility decomposition followed by canonical composition. This is useful for workflows which are only interested in the semantics of characters, but not in formatting differences, e.g. convert shaped Arabic characters to their base form, resolve ligatures and fractions, replace vertical forms with horizontal forms, wide characters with regular characters.	
	nfd	Normalization Form D (NFD): canonical decomposition	
	nfkd	Normalization Form KD (NFKD): compatibility decomposition	
	Since NI	FD and NFKD can create combining sequences they are unlikely to be useful in PDFlib workflows.	
textformat	t (Keyword; only for non-Unicode compatible language bindings) Format used to interpret content strin Supported keywords: bytes, utf8, ebcdicutf8 (only on iSeries and zSeries), utf16, utf16le, utf16le and auto.¹ Default: the global textformat option		

<sup>1.</sup> The value may be overridden by a subsequent call to PDF\_set\_option() with the same option.

Table 4.7 Text appearance options for PDF\_set\_text\_option(), PDF\_fit/info\_textline(), PDF\_fill\_textblock() and PDF\_add/create\_textflow()

create_textgre	••()
option	description
charspacing	(Float or percentage) Character spacing, i.e. the shift of the current point after placing individual characters in a string. Float values specify units of the user coordinate system; percentages are based on fontsize. In order to spread characters apart use positive values for horizontal writing mode, and negative values for vertical writing mode. Default: o
dasharray	(List of two non-negative floats or keyword) The lengths of dashes and gaps for stroked (outline) text and decoration. The keyword none can be used to create solid lines. Default: none
decoration- above	(Boolean) If true, the text decoration enabled with the underline, strikeout, and overline options will be drawn above the text, otherwise below the text. Changing the drawing order affects visibility of the decoration lines, i.e. you can control whether the text overprints the lines or vice versa. Default: false
fakebold	(Boolean) If true, simulate bold text by stroking glyph outlines or multiple overprinting. Default: false
fillcolor	(Color) Fill color of the text. <sup>1</sup> Default for simple text output functions and PDF_fit_textline() with inittextstate=false: the corresponding option in the current graphics state.  Default for Textflow and PDF_fit_textline() with inittextstate=true: {gray 0} (in PDF/A mode: {lab 0 0 0})
font	(Font handle) Handle for the font to be used. If this option is supplied, all font loading options (including fontname and encoding) will be ignored. Using the font option instead of implicit font loading with the fontname/encoding options offers performance benefits.  Default: the implicitly loaded font if available, else the font selected with PDF_setfont() for simple text output and PDF_fit_textline() with inittextstate=false. Otherwise no font is available which will trigger an error.

Table 4.7 Text appearance options for PDF\_set\_text\_option(), PDF\_fit/info\_textline(), PDF\_fill\_textblock() and PDF\_add/create\_textflow()

create_textflow()				
option	description			
fontsize	(Fontsize) Size of the font, measured in units of the current user coordinate system. In PDF_fit_textl percentages relate to the box width (for orientate=north and south) or box height (for orientate east and west). In PDF_set_text_option() and Textflow percentages relate to the size of the precedext.  Default: PDF_setfont() sets the default only for simple text output functions and PDF_fit_textline()			
	inittextstate=false. Otherwise no font size is available which will trigger an error.			
gstate	(Gstate handle) Handle for a graphics state retrieved with PDF_create_gstate(). The graphics state affects all text created with this function. Default: no graphics state (i.e. current settings will be used).			
horizscaling	(Float or percentage; must be different from 0) Horizontal text scaling to the given percentage. Text scaling shrinks or expands the text by a given percentage. Text scaling always relates to the horizontal coordinate. Default: 100%			
inittextstate	(Boolean; only for PDF_fit_textline()) If true all text appearance options are initialized with the default values. If false the current text state values are used. Default: false			
italicangle	(Float; not supported for vertical writing mode) The italic (slant) angle of text in degrees (between -90° and 90°). Negative values can be used to simulate italic text when only a plain upright font is available, especially for CJK fonts. Default: 0			
kerning	(Boolean) If true, enable kerning for fonts which have been opened with the readkerning option; disable kerning otherwise. <sup>2</sup> Default: the global option kerning			
leading	(Float or percentage) Specify the leading for multi-line text, i.e. the distance between baselines of adjacent lines of text as absolute value in user coordinates or as a percentage of fontsize. Setting the leading equal to the font size results in dense line spacing. However, ascenders and descenders of adjacent lines generally don't overlap (leading=0 results in overprinting lines). Default: 100%			
	The leading for PDF_add/create_textflow() is determined as follows: if there are option lists at the beginning of a line, the leading is determined by the last relevant option (font, fontsize, leading, etc.). If there are additional option lists on the same line, any options relevant for leading are only taken into account if fixedleading=false. If there are no option lists in the line, the previous leading value is used.			
overline	(Boolean) If true, a line will be drawn above the text. Default: false			
shadow	(Option list; only for PDF_fit_textline(), PDF_fill_textblock(), PDF_add/create_textflow()) Create a shadow effect for the text (default: no shadow):			
	<b>disable</b> (Boolean; only for PDF_add/create_textflow()) If true, a previously specified shadow is disabled. Default: false			
	fillcolor (Color) Fill color of the shadow. Default: {gray 0.8}			
	gstate (Gstate handle) Graphics state created with PDF_create_gstate() which will be applied to the shadow. Default: none			
	offset (List of 2 floats or percentages) The shadow's offset from the reference point of the text in user coordinates or as a percentage of the font size. Default: {5% -5%}			
	strokecolor (Color; only effective if textrendering is set to stroke text) Stroke color of the shadow.  Default: current stroke color			
	strokewidth (Float, percentage or keyword; only effective if textrendering is set to stroke text) Line width for outline text in the shadow (in user coordinates or as a percentage of the font size). The keyword auto or the equivalent value o uses a built-in default. Default: current stroke width if the main text is also set to stroke text, otherwise auto			
	textrendering (Integer) Text rendering mode of the shadow. Default: current value of textrendering			
strikeout	(Boolean) If true, a line will be drawn through the text; see also decorationabove. Default: false			
strokecolor	(Color; only effective for stroked text, see textrendering) Stroke color of the text. Default: see fillcolor			

Table 4.7 Text appearance options for PDF\_set\_text\_option(), PDF\_fit/info\_textline(), PDF\_fill\_textblock() and PDF\_add/create\_textflow()

create_textflov	v()				
option	description				
strokewidth	(Float, percentage, or keyword; only effective if textrendering is set to stroke text) Line width for outline text (in user coordinates or as a percentage of the fontsize). The keyword auto or the equivalent value o uses a built-in default. Default: auto				
tagtrailing- hyphen	(Unichar or keyword; only relevant for Tagged PDF) If the last character in the text (after possibly applying glyph replacements) is equal to the specified Unicode value, it will be tagged as Span with Actual-Text soft hyphen U+ooAD if required by the font, and no autospace will be added. The keyword none results in no tagging for soft hyphens. Default: U+ooAD				
textrendering	g (Integer) Text rendering mode. Only textrendering=3 has an effect on Type 3 fonts (default: o):				
	o P fill text 4 P fill text and add it to the clipping path				
	stroke text (outline)  5 stroke text and add it to the clipping path				
	fill and stroke text  6 pfill and stroke text and add it to the clipping path				
	3 invisible text 7 add text to the clipping path				
	Behavior of textrendering=4/5/6/7 (clipping modes):  ► There is no clipping effect after PDF_fit_textflow(), PDF_fit_table(), PDF_fill_textblock() and PDF_fit_textline() if the textpath option is specified.				
	► Clipping areas can be accumulated across multiple calls to simple text output functions, but not across multiple calls to PDF_fit_textline().				
	► PDF_fit_textline(): the specified fillcolor and strokecolor remain in effect after the function call.				
textrise	(Float or percentage) Textrise value, which specifies the distance between the desired text position and the baseline. Positive values of textrise move the text up. Textrise always relates to the vertical coordinate. This may be useful for superscripts and subscripts. Percentages are based on fontsize. Default: o				
underline	(Boolean) If true, a line will be drawn below the text. Default: false				
underline- position	(Float, percentage, or keyword) Position of the stroked line for underlined text relative to the baseline (absolute values or relative to the fontsize; a typical value is -10%). The keyword auto specifies a font-specific value which will be retrieved from the font metrics or outline file. Default: auto				
underline- width	(Float, percentage, or keyword) Line width for underlined text (absolute value or percentage of the font- size). The keyword auto or the value o uses a font-specific value from the font metrics or outline file if available, otherwise 5%. Default: auto				
wordspacing	(Float or percentage) Wordspacing, i.e. the shift of the current point after placing individual words in a line. In other words, the current point is moved horizontally after each space character (U+0020). The value is specified in user coordinates or a percentage of the fontsize. Default: 0				

<sup>1.</sup> The value may be overridden by a subsequent call to PDF\_setcolor() for simple text output functions and PDF\_fit\_textline() with inittextstate=false.

<sup>2.</sup> The value may be overridden by a subsequent call to PDF\_set\_option() with the same option.

C++ Java C# void set\_text\_option(String optlist)

Perl PHP set text option(string optlist)

C void PDF\_set\_text\_option(PDF \*p, const char \*optlist)

Set one or more text filter or text appearance options for simple text output functions.

*optlist* An option list specifying font and text options as follows:

- ► Text filter options according to Table 4.6: actualtext, charref, escapesequence, glyphcheck, textformat
- ► Text appearance options according to Table 4.7: charspacing, dasharray, decorationabove, fakebold, fillcolor, font, fontsize, gstate, horizscaling, inittextstate, italicangle, kerning, leading, overline, strikeout, strokecolor, strokewidth, tagtrailinghyphen, textrendering, textrise, underline, underlineposition, underlinewidth, wordspacing

Details The values of text options are relevant for all simple text output functions and PDF\_fit\_ textline() with inittextstate=false. Calls to PDF\_set\_text\_option() should not be mixed with calls to PDF\_setfont() and PDF\_setcolor().

All text options are reset to their default values at the beginning of a page, pattern, template, or glyph description, and retain their values until the end of the current *page*, *pattern*, *template*, or *glyph* scope. However, the text options can also be reset with the *inittextstate* option.

Scope page, pattern, template, glyph

### 4.3 Simple Text Output

The functions listed in this section can be used for low-level text output. It is recommended to use the more powerful Textline and Textflow functions for more advanced text output (see Section 5.1, »Single-Line Text with Textlines«, page 89, and Section 5.2, »Multi-Line Text with Textflows«, page 95.

C++ Java C# void PDF\_setfont(int font, double fontsize)

Perl PHP setfont(int font, float fontsize)

C void PDF\_setfont(PDF \*p, int font, double fontsize)

Set the current font in the specified size.

font A font handle returned by PDF load font().

**fontsize** Size of the font, measured in units of the current user coordinate system. The font size must not be 0; a negative font size will result in mirrored text relative to the current transformation matrix.

Details This function sets the font and font size to be used by simple text output functions (e.g. PDF\_show()) and PDF\_fit\_textline(). It is almost equivalent to a call to PDF\_set\_text\_ option() with the option list font=<font> fontsize=<fontsize>. However, unlike PDF\_set\_text option() this function additionally sets the leading text option to fontsize.

The font must be set on each page before calling any of the simple text output functions. Font settings are not retained across pages.

The use of PDF\_set\_text\_option() is recommended over PDF\_setfont(). Calls to PDF\_setfont() should not be mixed with calls to PDF set\_text\_option().

Scope page, pattern, template, glyph

C++ Java C# void set\_text\_pos(double x, double y)

Perl PHP set\_text\_pos(float x, float y)

C void PDF\_set\_text\_pos(PDF \*p, double x, double y)

Set the position for simple text output on the page.

x, y New text position

Details The text position is set to the default value of (o, o) at the beginning of each page. The current point for graphics output and the current text position are maintained separately.

Scope page, pattern, template, glyph

C++ Java C# void show(String text)

Perl PHP show(string text)

C void PDF show(PDF \*p, const char \*text)

C void PDF\_show2(PDF \*p, const char \*text, int len)

Print text in the current font and size at the current text position.

**text** (Content string) The text to be printed. In C text must not contain null bytes when using PDF\_show(), since it is assumed to be null-terminated; use PDF\_show2() for strings which may contain null characters.

**len** (Only for  $PDF\_show2()$ ) Length of text (in bytes). If len = o a null-terminated string must be provided.

Details The font and font size must have been set before with PDF\_setfont() or PDF\_set\_text\_option(). The current text position is moved to the end of the printed text. The charspacing parameter is taken into account after the last glyph.

Scope page, pattern, template, glyph

Bindings PDF\_show2() is only available in C since in all other bindings arbitrary string contents can be supplied with PDF show().

C++ Java C# void show\_xy(String text, double x, double y)

Perl PHP show\_xy(string text, float x, float y)

C void PDF\_show\_xy(PDF \*p, const char \*text, double x, double y)
C void PDF show xy2(PDF \*p, const char \*text, int len, double x, double y)

Print text in the current font at the specified position.

**text** (Content string) The text to be printed. In C *text* must not contain null bytes when using PDF\_show\_xy(), since it is assumed to be null-terminated; use PDF\_show\_xy2() for strings which may contain null characters.

**x**, **y** The position in the user coordinate system where the text will be printed.

*len* (Only for *PDF\_show\_xy2()*) Length of *text* (in bytes). If *len* = *o* a null-terminated string must be provided.

Details The font and font size must have been set before with PDF\_setfont() or PDF\_set\_text\_option(). The current text position is moved to the end of the printed text. The charspacing parameter is taken into account after the last glyph.

Scope page, pattern, template, glyph

Bindings  $PDF\_show\_xy2()$  is only available in C since in all other bindings arbitrary string contents can be supplied with  $PDF\_show\_xy()$ .

C++ Java C# void continue\_text(String text)

Perl PHP continue text(string text)

changed.

C void PDF\_continue\_text(PDF \*p, const char \*text)

C void PDF\_continue\_text2(PDF \*p, const char \*text, int len)

Print text at the next line.

**text** (Content string) The text to be printed. If this is an empty string, the text position will be moved to the next line anyway. In C text must not contain null bytes when using PDF\_continue\_text(), since it is assumed to be null-terminated; use PDF\_continue\_text2() for strings which may contain null bytes.

**len** (Only for  $PDF\_continue\_text2()$ ) Length of text (in bytes). If len = o a null-terminated string must be provided as in  $PDF\_continue\_text()$ .

Details The positioning of text (x and y position) and the spacing between lines is determined by the *leading* text option (which can be set with *PDF\_set\_text\_option()*) and the most recent call to *PDF\_show\_xy()* or *PDF\_set\_text\_pos()*. The current point will be moved to the end of the printed text; the x position for subsequent calls of this function will not be

Scope page, pattern, template, glyph; this function should not be used in vertical writing mode.

Bindings PDF\_continue\_text2() is only available in C since in all other bindings arbitrary string contents can be supplied with PDF continue text().

C++ Java C# double stringwidth(String text, int font, double fontsize)

Perl PHP float stringwidth(string text, int font, float fontsize)

C double PDF stringwidth(PDF \*p, const char \*text, int font, double fontsize)

C double PDF stringwidth2(PDF \*p, const char \*text, int len, int font, double fontsize)

Calculate the width of text in an arbitrary font.

**text** (Content string) The text for which the width will be queried. In C *text* must not contain null bytes when using *PDF\_stringwidth()*, since it is assumed to be null-terminated; use *PDF stringwidth2()* for strings which may contain null bytes.

**len** (Only for  $PDF_stringwidth_2()$ ) Length of text (in bytes). If len = o a null-terminated string must be provided.

**font** A font handle returned by PDF load font().

**fontsize** Size of the font, measured in units of the user coordinate system.

Returns The width of text in a font which has been selected with PDF\_load\_font() and the supplied fontsize. The returned width value may be negative (e.g. when negative horizontal scaling has been set). In vertical writing mode the width of the widest glyph will be returned (use PDF\_info\_textline() to determine the actual height of the text). If character spacing has been specified, it will be applied after the last glyph as well (this behavior differs from PDF\_info\_textline()).

Details The width calculation takes into account the values of the following text options (which can be set with PDF set text option()): horizscaling, kerning, charspacing, and wordspacing.

Scope	any except <i>object</i>		
Bindings	PDF_stringwidth2() is only available in C since in all other bindings arbitrary string contents can be supplied with PDF_stringwidth().		

# 4.4 User-defined (Type 3) Fonts

Cookbook A full code sample can be found in the Cookbook topic fonts/starter\_type3font.

C++ Java C# void begin\_font(String fontname,

double a, double b, double c, double d, double e, double f, String optlist)

Perl PHP begin\_font(string fontname, float a, float b, float c, float d, float e, float f, string optlist)

C void PDF begin font(PDF\*p, const char \*fontname, int reserved,

double a, double b, double c, double d, double e, double f, const char \*optlist)

Start a Type 3 font definition.

**fontname** (Name string) The name under which the font will be registered, and can later be used with PDF\_load\_font().

reserved (C language binding only) Reserved, must be o.

**a**, **b**, **c**, **d**, **e**, **f** (Will be ignored in the second pass of the font definition for Type 3 font subsets) Elements of the font matrix. This matrix defines the coordinate system in which the glyphs will be drawn. The six values make up a matrix in the same way as in PostScript and PDF (see references). In order to avoid degenerate transformations,  $a^*d$  must not be equal to  $b^*c$ . A typical font matrix for a 1000 x 1000 coordinate system is [0.001, 0, 0, 0.001, 0, 0].

**optlist** (Ignored in the second pass for subset fonts) Option list according to Table 4.8. The following options can be used: *colorized, defaultcmyk, defaultgray, defaultrgb, familyname, stretch, weight, widthsonly* 

Details The font may contain an arbitrary number of glyphs. The font can be used until the end of the current document scope.

Scope any except object; this function starts font scope, and must always be paired with a matching PDF\_end\_font() call. For the second pass of subsetted fonts only document scope is allowed.

Table 4.8 Options for PDF\_begin\_font()

option	description
colorized	(Boolean) If true, the font may explicitly specify the color of individual characters. If false, all characters will be drawn with the current color (at the time the font is used, not when it is defined), and the glyph definitions must not contain any color operators or images other than masks. Default: false
defaultgray defaultrgb defaultcmyk	(ICC handle or keyword; only reasonable for colorized=true; not for PDF/X-1a) Set a default gray, RGB, or CMYK color space for the glyph descriptions in the font according to the supplied ICC profile handle. The option defaultrgb also supports the keyword srgb.
familyname <sup>1</sup>	(String; PDF 1.5) Name of the font family
stretch <sup>1</sup>	(Keyword; PDF 1.5) Font stretch value: ultracondensed, extracondensed, condensed, semicondensed, normal, semiexpanded, expanded, extraexpanded, ultraexpanded. Default: normal
weight¹	(Integer or keyword; PDF 1.5) Font weight: 100=thin, 200=extralight, 300=light, 400=normal, 500=medium, 600=semibold, 700=bold, 800=extrabold, 900=black. Default: normal

option description

widthsonly (Boolean) If true (pass 1 for Type 3 font subsetting), only the metrics of the font and glyphs will be de-

fined. No other API functions should be called between PDF\_begin\_glyph\_ext() and PDF\_end\_glyph(). If other functions are called nevertheless, they will not have any effect on the PDF output, and will not raise any exception. If widthsonly=false (pass 2 for Type 3 font subsetting) the actual glyph outlines can be defined. This two-pass definition enables PDFlib to perform subsetting on Type 3 fonts. Default: false

1. These options are strongly recommended when creating Tagged PDF, and will be ignored otherwise.

C++ Java C# void end font()

Perl PHP end\_font()

C void PDF\_end\_font(PDF \*p)

Terminate a Type 3 font definition.

Scope font; this function terminates font scope, and must always be paired with a matching

PDF begin font() call.

C++ Java C# void begin\_glyph\_ext(int uv, String optlist)

Perl PHP begin glyph ext(int uv, string optlist)

C void PDF\_begin\_glyph\_ext(PDF \*p, int uv, const char \*optlist)

Start a glyph definition for a Type 3 font.

**uv** Unicode value for the glyph. Each Unicode value can be supplied only for one glyph description. The glyph with the Unicode value o always gets glyph ID o and glyph name .notdef, regardless of whether or not the glyph was specified.

If *uv*=-1 the Unicode value is derived from the *glyphname* option according to PDFlib's internal glyph name list. If a glyph name is unknown, consecutive PUA values (starting at U+E000) will be assigned. This value can be queried with *PDF* info font().

**optlist** Option list according to Table 4.9. The following options can be used: boundingbox, code, glyphname, width

Details The glyphs in a font can be defined using text, graphics, and image functions. Images, however, can only be used if the font's colorized option is true, or if the image has been opened with the mask option. This function resets all text, graphics, and color state parameters to their default values.

Since the complete graphics state of the surrounding page will be inherited for the glyph definition when the *colorized* option is *true*, the glyph definition should explicitly set any aspect of the graphics state which is relevant for the glyph definition (e.g. *line-width*).

Scope font; this function starts glyph scope, and must always be paired with a matching PDF\_end\_glyph() call. If widthsonly=true in PDF\_begin\_font() all API function calls between PDF begin glyph ext() and PDF end glyph() will be ignored.

Table 4.9 Options for PDF\_begin\_glyph\_ext()

option	description
bounding- box	(List of 4 floats; will be ignored in the second pass of the font definition for Type 3 font subsets and if the font's colorized option is true) If the font's colorized option is false (which is default), the coordinates of the lower left and upper right corners of the glyph's bounding box. The bounding box values must be correct in order to avoid problems with PostScript printing. Default: {0 0 0 0}
code	(Integer) Specify the glyph's slot number, i.e. its byte code in the Type 3 font's builtin encoding. By default the glyphs are numbered sequentially (starting with o) in the order of creation.
glyphname	(String) Name of the glyph. The name for glyph o with Unicode o is forced to .notdef. Default: $G(i)$ for glyph $(i)=1,2,3,$
width	(Float; required; will be ignored in the second pass of the font definition for Type 3 font subsets) Width of the glyph in the glyph coordinate system as specified by the font's matrix.

— C++ Java C# void end\_glyph()

Perl PHP end\_glyph()

C void PDF\_end\_glyph(PDF \*p)

Terminate a glyph definition for a Type 3 font.

*Scope glyph*; this function changes from *glyph* scope to *font* scope, and must always be paired with a matching PDF begin glyph ext() call.

# 4.5 User-defined 8-Bit Encodings

C++ Java C# void encoding\_set\_char(String encoding, int slot, String glyphname, int uv)

Perl PHP encoding\_set\_char(string encoding, int slot, string glyphname, int uv)

C void PDF\_encoding\_set\_char(PDF \*p, const char \*encoding, int slot, const char \*glyphname, int uv)

Add a glyph name and/or Unicode value to a custom 8-bit encoding.

**encoding** The name of the encoding. This is the name which must be used with **PDF\_load\_font()**. The encoding name must be different from any built-in encoding and all previously used encodings.

**slot** The position of the character to be defined, with  $o \le slot \le 255$ . A particular slot must only be filled once within a given encoding.

glyphname The character's name

uv The character's Unicode value

Details

This function is only required for specialized applications which must work with non-standard 8-bit encodings. It can be called multiply to define up to 256 character slots in an encoding. More characters may be added to a particular encoding until it has been used for the first time; otherwise an exception will be raised. Not all code points must be specified; undefined slots will be filled with <code>.notdef</code> and U+0000.

There are three possible combinations of glyph name and Unicode value:

- ► *glyphname* supplied, *uv=o*: this parallels an encoding file without Unicode values;
- uv supplied, but no glyphname supplied: this parallels a codepage file;
- ► *qlyphname* and *uv* supplied: this parallels an encoding file with Unicode values.

It is strongly recommended to supply each glyph name/Unicode value only once in an encoding (with the exception of <code>.notdef/U+0000</code>). If slot o is used, it should contain the <code>.notdef</code> character.

If the encoding is intended for use with Type 3 fonts it is recommended to specify the encoding slots only with glyph names.

The defined encoding can be used until the end of the current *object* scope.

Scope any

# 5 Text and Table Formatting

# 5.1 Single-Line Text with Textlines

Cookbook A full code sample can be found in the Cookbook topic text output/starter textline.

C++ Java C# void fit\_textline(String text, double x, double y, String optlist)

Perl PHP fit\_textline(string text, float x, float y, string optlist)

C void PDF\_fit\_textline(PDF\*p, const char \*text, int len, double x, double y, const char \*optlist)

Place a single line of text at position (x, y) subject to various options.

*text* (Content string) The text to be placed on the page.

*len* (C language binding only) Length of *text* (in bytes). If *len* = *o* a null-terminated string must be provided.

*x, y* The coordinates of the reference point in the user coordinate system where the text will be placed, subject to various options. See Section 6.1, »Object Fitting«, page 123, for a description of the fitting algorithm.

*optlist* An option list specifying font, text, and formatting options. The following options are supported:

- ► General option: *errorpolicy* (see Table 2.1)
- ► Font loading options according to Table 4.2 for implicit font loading (i.e. font option in the text appearance group not supplied):

  ascender, autosubsetting, capheight, descender, embedding, encoding, fallbackfonts, fontname, fontstyle, keepnative, linegap, metadata, monospace, readfeatures, replacementchar, subsetlimit, subsetminsize, subsetting, unicodemap, vertical, xheight
- ► Text filter options according to Table 4.6: actualtext, charref, escapesequence, glyphcheck, normalize, textformat
- ► Text appearance options according to Table 4.7: charspacing, dasharray, decorationabove, fakebold, fillcolor, font, fontsize, gstate, horizscaling, inittextstate, italicangle, kerning, leading, overline, shadow, strikeout, strokecolor, strokewidth, textrendering, textrise, underline, underlineposition, underlinewidth, wordspacing
- ► Options for Textline formatting according to Table 5.1: justifymethod, leader, textpath, xadvancelist
- ► Shaping and typographic options according to Table 5.4: features, language, script, shaping
- ► Fitting options according to Table 6.1: alignchar, blind, boxsize, fitmethod, margin, matchbox, orientate, position, rotate, stamp, showborder, shrinklimit
- Option for abbreviated structure element tagging according to Table 14.5 (only allowed in page scope): tag

Details If inittextstate=false (which is the default), the current text and graphics state options are used to control the appearance of the text output unless they are explicitly overridden by options.

If inittextstate=true the default values of the text and graphics state options are used to control the appearance of the text output unless they are explicitly overridden by options. The Textline options will not affect any output created after this call to PDF fit textline().

The current text and graphics state are not modified by this function (in particular, the current font will be unaffected). However, the textx/texty options are adjusted to point to the end of the generated text output. The *charspacing* parameter is not taken into account after the last glyph.

The reference point for PDF\_continue\_text() is not set to the beginning of the text. In order to use PDF\_continue\_text() after PDF\_fit\_textline() you must query the starting point with <a href="PDF\_info\_textline">PDF\_info\_textline</a>() and the startx/starty keywords and set the text position with PDF\_set\_text\_pos().

Scope page, pattern, template, glyph

Table 5.1 Additional options for PDF_fit_textline()			
option	description		
justifymethod	(List of keywords; only relevant for fitmethod=auto and stamp=none; requires boxsize; ignored in vertical writing mode) Ensure that the text will not extend beyond the fitbox by applying one or more formatting methods without changing the fontsize. One or more of the following keywords can be supplied; if multiple keywords are present justification will be applied in the following order of decreasing priority: wordspacing, charspacing, horizscaling (default: none):  charspacing Justify with an appropriate charspacing value.  horizscaling Justify with an appropriate horizscaling value.  none No justification  wordspacing  Justify with an appropriate wordspacing value. If the text does not contain any space characters wordspacing justification will not be applied.		
leader	(Option list; ignored if boxsize is not specified or the width of the box is o) Specifies filler text (e.g. dot leaders) and formatting options. Leaders will be inserted repeatedly between the border of the text box and the text.  See Table 5.3 for a list of supported suboptions. Default: no leader		
textpath	(Option list) Draw text along a path. Text beyond the end of the path will not be displayed. If showborder=true the flattened path will be drawn with the current linewidth and stroke color. The options listed in Table 5.2 plus the following options of PDF_draw_path() are supported:  align, attachmentpoint, boxsize, fitmethod, orientate, scale (see Table 6.1)  close, round, subpaths (see Table 7.6)  bboxexpand, boundingbox (see Table 7.6)  The following options of PDF_fit_textline() have modified meaning for text on a path:  matchbox A separate box will be created for each glyph.  position The first value specifies the starting position of the text relative to the length of the path (left/center/right). If the text is longer than the path it will always begin at startoffset.  The second value specifies the vertical position of each glyph relative to the path, i.e. which part of the glyph box will touch the path (bottom/center/top).  rotate Specifies a rotation angle for each glyph.  The following fitbox-related options are ignored: boxsize, margin, fitmethod, orientate, alignchar, showborder, stamp, leader  Kerning and text with CJK legacy encodings are not supported for text on a path.		

Table 5.1 Additional options for PDF fit textline()

option	description
xadvancelist	(List of floats; ignored if shaping=true) Advance width of the glyphs in the text in user coordinates. The length of the list must be less than or equal to the number of glyphs in the text. The xadvance values will be used instead of the standard glyph widths. Other effects, such as kerning and character spacing, are unaffected.

Table 5.2 Additional suboptions for the textpath option of PDF fit textline()

Table 3.2 Mantional Supoptions for the correlation of Total Inc.				
option	description			
path	(Path handle; required) Path to use as baseline for text output. By default, the text will be placed at the left side of the path and the path will serve as the text baseline. However, if the second keyword in the position option is top the text will be placed on the other side of the path and the top of the text will touch the path. The parameters x and y of PDF_fit_textline() are used as reference point for the path.			
startoffset	(Float or percentage) Offset of the starting point of the text along the path in user coordinates or as percentage of the path length. Default: o			
tolerance	(Float or percentage) Indicates how much the last glyph on the path is allowed to extend beyond the path. The value is specified in user coordinates or as a percentage of the fontsize. Default: 25%			

C++ Java C# double info\_textline(String text, String keyword, String optlist)

Perl PHP float info\_textline(string text, string keyword, string optlist)

C double PDF\_info\_textline(PDF \*p, const char \*text, int len, const char \*keyword, const char \*optlist)

Perform Textline formatting without creating output and query the resulting metrics.

**text** (Content string) The contents of the Textline.

*len* (C language binding only) The length of text in bytes, or o for null-terminated strings.

**keyword** A keyword specifying the requested information:

- ► Keywords for querying the results of object fitting according to Table 6.3: boundingbox, fitscalex, fitscaley, height, objectheight, objectwidth, width
- Additional keywords according to Table 5.5: angle, ascender, capheight, descender, endx, endy, pathlength, perpendiculardir, replaced-chars, righttoleft, scalex, scaley, scriptlist, startx, starty, textwidth, textheight, unmapped-chars, wellformed, writingdirx, writingdiry, xheight

**optlist** An option list specifying options for *PDF\_fit\_textline()*. Options which are not relevant for the requested keyword are silently ignored.

Returns The value of some text metric value as requested by keyword.

Table 5.3 Suboptions for the leader option for PDF\_fit\_textline() and PDF\_add/create\_textflow() and inline options in PDF create textflow()

PDF_create_te	tjiow( )					
option	description					
font loading options	If the font is specified implicitly (i.e. via the fontname and encoding options, as opposed to the font option), all font loading options according to Table 4.2 can be supplied as suboptions.					
alignment	(One or two keywords) Textline: The first keyword specifies the alignment of the leader between the left border of the fitbox and the Textline; the second keyword specifies the alignment of the leader between the Textline and the right border of the fitbox. If only one keyword is specified it will be used for the leader between the Textline and the right border of the fitbox. Supported keywords (default for Textline: {none grid}; default for Textflow: grid):					
	<b>center</b> Textline: the leader is justified between the Textline and the border of the fitbox.  Textflow: the leader is centered between the last text fragment (or the start of the line if the is no text) and the tab position (or the end of the line if there is no tab).	here				
	grid PDFlib snaps the position of the leader text to the next multiple of one half of the width the leader text to the left or right of the Textline. This may result in a gap between the Textline and the leader text which spans at most 50% of the width of the leader text.	of				
	justify  Textline: the leader is justified between the Textline and the border of the fitbox by applying suitable character spacing.  Textflow: the leader is justified between the last text fragment (or the start of the line if the is no text) and the tab position (or the end of the line if there is no tab) by applying a suit character spacing.	here				
	<b>left</b> The leader is repeated starting from the left border of the fitbox or the end of the Textline respectively. This may result in a gap at the start of the Textline or the right border of the fitbox, respectively.					
	none No leader					
	<b>right</b> The leader is repeated starting from the right border of the fitbox or the beginning of the Textline, respectively. This may result in a gap at the end of the Textline or the left border the fitbox, respectively.					
fillcolor	(Color) Color of the leader. Default: color of the text line					
font	(Font handle) Handle for the font to be used for the leader. Default: font of the text line					
fontsize	(Fontsize) Size of the leader. Default: font size of the Textline					
text	(Content string) The text which will be used for the leader. Default: U+002E '.' (period)					
yposition	(Float or keyword) Specifies the vertical position of the leader relative to the baseline as a numerical value or as one of the keywords fontsize, ascender, xheight, baseline, descender, textrise. Default: baseline					

Details This function will perform all calculations required for placing the text according to the supplied options, but will not actually create any output on the page. The text reference position is assumed to be {o o}.

If *errorpolicy=return* this function returns 0 in case of an error. If *errorpolicy= exception* this function throws an exception in case of an error (even for the keyword *wellformed*).

Table 5.4 Shaping and typographic options for PDF\_fit/info\_textline(), PDF\_add/create\_textflow(), and PDF\_fill\_ textblock()

textblock()				
option	description			
features	(List of keywords) Specifies which typographic features of an OpenType font will be applied to the text, subject to the script and language options. Keywords for features which are not present in the font will silently be ignored. The following keywords can be supplied:			
	<b>_none</b> Apply none of the features in the font. As an exception, the vert feature must explicitly be disabled with the novert keyword.			
	Enable a feature by supplying its four-character OpenType name. Some common feature names are liga, ital, thum, smcp, swsh, zero. The full list with the names and descriptions of all supported features can be found in the PDFlib Tutorial.			
	no <name> The prefix no in front of a feature name (e.g. noliga) disables this feature.</name>			
	Default: _none for horizontal writing mode, vert for vertical writing mode.			
language	(Keyword; only relevant if script is supplied) The text will be processed according to the specified language, which is relevant for the features and shaping options. A full list of keywords can be found in the PDFlib Tutorial, e.g. ARA (Arabic), JAN (Japanese), HIN (Hindi). Default: _none (undefined language)			
script	(Keyword; required if shaping=true) The text will be processed according to the specified script, which is relevant for the features, shaping, and advancedlinebreak options. The most common keywords for scripts are the following: _none (undefined script), latn, grek, cyrl, armn, hebr, arab, deva, beng, guru, gujr, orya, taml, thai, laoo, tibt, hang, kana, han. A full list of keywords can be found in the PDFlib Tutorial. The keyword _auto selects the script to which the majority of characters in the text belong, where latn and _none are ignoredauto is only relevant for shaping and will be ignored for features and advancedlinebreak. Default: _none			
shaping	(Boolean) If true, complex script shaping and bidirectional reordering will be applied to the text according to the script and language options. The script option must have a value different from _none and the font must obey certain conditions (see PDFlib Tutorial). Shaping is only done for characters in the same font. Shaping is not available for right-to-left text in Textflows (only in Textlines). Default: false			

### Scope any except object

Table 5.5 Keywords for PDF\_info\_textline()

	_ 3 _ 0
keyword	description
angle	Rotation angle of the baseline in degree, i.e. the text rotation
ascender capheight descender	Corresponding typographic value in user coordinates
endx, endy	x/y coordinates of the logical text end position in user coordinates
pathlength	(Only for text on a path) Length of the path covered by the text from its starting point to the end point. This value can be queried even if PDF_fit_textline() was called in blind mode. The value can be used for the startoffset option of PDF_fit_textline() to continue labeling a path with additional text.
perpendiculardir	Unit vector perpendicular to writing dir; for standard horizontal text this would be $(0, 1)$ , for vertical text $(1, 0)$
replacedchars	Number of characters which have been replaced with a slightly different glyph from the internal list of typographically similar characters or with a glyph from a fallback font because they couldn't be mapped to a code in the current encoding or to a glyph in the font. This value can only be different from o if glyphcheck=replace.

Table 5.5 Keywords for PDF\_info\_textline()

,	_ · _ · · · · · · · · · · · · · · · · ·
keyword	description
righttoleft	1 if the global output direction for the text is right-to-left, and o for left-to-right or vertical text. The global direction will be determined based on the initial characters and any directional markers which may be present in the text (e.g. U+202D or &LRO LEFT-TO-RIGHT OVERRIDE).
scalex, scaley	Deprecated, use fitscalex/fitscaley
scriptlist	String containing the space-separated list of the names of all scripts in the text. This may be useful to prepare text shaping. The script names are sorted by frequency in descending order. The scripts _none and _latn will be ignored since they are not relevant for shaping. If only _none and _latn characters are present in the text, -1 will be returned.
startx, starty	x/y coordinates of the logical text start position in the user coordinate system
textwidth, textheight	Width and height of the text. The height is subject to the matchbox definition of boxheight, which defaults to {capheight none}.
unknownchars	If glyphcheck=none: number of skipped characters. The number includes character references which couldn't be resolved, and characters which couldn't be mapped to a code in the current encoding or to a glyph in the font.  If glyphcheck=replace: number of characters which were replaced with the specified replacement character (option replacementchar). The number includes characters which couldn't be mapped to a code in the current encoding or to a glyph in the font, and characters which couldn't be replaced with typographically similar characters.
unmappedchars	The number of characters which have been skipped or replaced, i.e. the sum of replacedchars and unknownchars.
wellformed	1 if the text is well-formed according to the selected font/encoding (and textformat, if applicable), otherwise o.
writingdirx writingdiry	x/y coordinates of the dominant writing direction (i.e. the direction of inline text progression) which describes a unit vector from (startx, starty) to (endx, endy). For left-to-right horizontal text the values will be (1, 0), for vertical text (0, -1), and for right-to-left horizontal text (-1, 0). The writing direction will be determined based on the shaping and vertical options as well as the directionality properties of the text.
xheight	xheight in user coordinates

### 5.2 Multi-Line Text with Textflows

Cookbook A full code sample can be found in the Cookbook topic text output/starter textflow.

C++ Java C# int add\_textflow(int textflow, String text, String optlist)

Perl PHP int add\_textflow(int textflow, string text, string optlist)

C int PDF\_add\_textflow(PDF \*p, int textflow, const char \*text, int len, const char \*optlist)

Create a Textflow object, or add text and explicit options to an existing Textflow.

**textflow** Textflow handle returned by an earlier call to PDF\_create\_textflow() or PDF\_add\_textflow(), or -1 (in PHP: o) to create a new Textflow.

*text* (Content string) The contents of the Textflow. The text may not contain any inline options.

*len* (C language binding only) The length of text in bytes, or o for null-terminated strings.

optlist An option list specifying Textflow options as follows:

- ► General option: *errorpolicy* (see Table 2.1)
- ► Font loading options according to Table 4.2 for implicit font loading (i.e. font option in the text appearance group not supplied):

  ascender, autosubsetting, capheight, descender, embedding, encoding, fallbackfonts, fontname, fontstyle, keepnative, linegap, metadata, monospace, readfeatures, replacementchar, subsetlimit, subsetminsize, subsetting, unicodemap, xheight
- ► Text filter options according to Table 4.6: charref, escapesequence, glyphcheck, normalize, textformat
- ► Text appearance options according to Table 4.7: charspacing, dasharray, decorationabove, fakebold, fillcolor, font, fontsize, gstate, horizscaling, inittextstate, italicangle, kerning, leading, overline, shadow, strikeout, strokecolor, strokewidth, textrendering, textrise, underline, underlineposition, underlinewidth, wordspacing
- ► Shaping and typographic options according to Table 5.4: features, language, script, shaping
- ► Options for Textflow formatting according to Table 5.6: alignment, avoidemptybegin, fixedleading, hortabmethod, hortabsize, lastalignment, leader, leftindent, minlinecount, parindent, rightindent, ruler, tabalignment
- Options for controlling the line break algorithm according to Table 5.7:
   adjustmethod, advancedlinebreak, avoidbreak, locale, maxspacing, minspacing, nofitlimit, shrinklimit, spreadlimit
- ► Command options according to Table 5.8: comment, mark, matchbox, nextline, nextparagraph, restore, resetfont, return, save, space
- Text semantics options according to Table 5.9: charclass, charmapping, hyphenchar, tabalignchar

Returns A Textflow handle which can be used in Textflow-related function calls. The handle is valid until the end of the enclosing document scope, or until PDF\_delete\_textflow() is called with this handle.

If the *textflow* parameter is -1 (in PHP: 0), a new Textflow will be created and its handle will be returned. Otherwise the handle supplied in the *textflow* parameter will be re-

turned. By default, this function returns -1 (in PHP: 0) in case of an error. However, this behavior can be changed with the *errorpolicy* option. In case of an error the handle supplied in the *textflow* parameter can no longer be used in subsequent function calls (except in *PDF\_delete\_textflow()* if it was different from -1).

Details

This function processes the supplied text and creates an internal data structure from it. It determines text portions (e.g. words) which will later be used by the formatter, converts the text to Unicode if possible, determines potential line breaks, and calculates the width of text portions based on font and text options.

As opposed to PDF\_create\_textflow(), which expects all text contents and options in a single call, this function is useful for supplying the text contents and options for a Textflow in separate calls. It will add the supplied text and optlist to a new or existing Textflow. Options specified in optlist will be evaluated before processing text. Both text and optlist may be empty.

If textflow=-1 (in PHP: 0) this function is almost equivalent to PDF\_create\_textflow(). However, unlike PDF\_create\_textflow() this function will not search for inline options in text. It is therefore not necessary to redefine the start character for inline option lists or to specify the length of the text with an inline option (not even for non-Unicode text and UTF-16 text).

This function preprocesses the supplied text and options, but does not create any output in the generated PDF document, but only prepares the text. Use PDF\_fit\_textflow(), PDF\_fit\_table(), or PDF\_fill\_textblock() to create output with the preprocessed Textflow handle.

By default, a new line will be forced by the characters U+000B (VT), U+2028 (LS), U+000A (LF), U+000D (CR), CRLF, U+0085 (NEL), U+2029 (PS), and U+000C (FF). These control characters will not be interpreted for symbolic fonts loaded with *encoding=builtin*. All of these except VT and LS force a new paragraph (which means that the *parindent* option will be effective). FF immediately stops the process of fitting text to the current fitbox (the function *PDF fit\_textflow()* returns the string *\_nextpage*).

A horizontal tab character (HT) sets a new start position for subsequent text. The details of this are controlled by the *hortabmethod* and *hortabsize* options.

Soft hyphen characters (SHY) will be replaced with the character specified in the *hyphenchar* option if there is a line break after the soft hyphen.

Vertical writing mode is not supported.

Scope any except object

Table 5.6 Additional formatting options for PDF add/create textflow() and inline options in PDF create textflow()

-		-	_	_	-		•	_	_	-	
description	on										
(Keyword	d) Specifies	formattii	ng for lin	es in a p	aragr	aph (def	fault: left):				
left					nt+pa	rindent	: (for the first li	ne of a par	agrapi	h) and	d at
center	Centere	d betweei	n leftin	dent <i>and</i>	d righ	ntinden	t				
right	Right-a	igned, en	ding at r	ightind	ent						
justify	Left- an	d right-ali	igned								
line cont	<i>aining</i> nex										
	(Keyword left  center right justify The value line cont	left Left-aligness lefting center Centereright Right-aligness The value alignmen	(Keyword) Specifies formattin  left Left-aligned, start leftindent (for a  center Centered between  right Right-aligned, end  justify Left- and right-ali  The value alignment=justif  line containing nextparagra	(Keyword) Specifies formatting for line left Left-aligned, starting at le leftindent (for all other le center Centered between leftine right Right-aligned, ending at re justify Left- and right-aligned The value alignment=justify is ignoraline containing nextparagraph is not	(Keyword) Specifies formatting for lines in a pleft Left-aligned, starting at leftinder leftindent (for all other lines)  center Centered between leftindent and right Right-aligned, ending at rightind justify Left- and right-aligned The value alignment=justify is ignored for a line containing nextparagraph is not controlled.	(Keyword) Specifies formatting for lines in a paragralleft  Left-aligned, starting at leftindent+paleftindent (for all other lines)  center  Centered between leftindent and right Right-aligned, ending at rightindent justify  Left-and right-aligned  The value alignment=justify is ignored for a line of line containing nextparagraph is not controlled by	(Keyword) Specifies formatting for lines in a paragraph (def left Left-aligned, starting at leftindent+parindent leftindent (for all other lines)  center Centered between leftindent and rightindent right Right-aligned, ending at rightindent justify Left- and right-aligned  The value alignment=justify is ignored for a line containil line containing nextparagraph is not controlled by the alignment.	(Keyword) Specifies formatting for lines in a paragraph (default: left):  left	(Keyword) Specifies formatting for lines in a paragraph (default: left):  left	(Keyword) Specifies formatting for lines in a paragraph (default: left):  left	(Keyword) Specifies formatting for lines in a paragraph (default: left):  left

Table 5.6 Additional formatting options for PDF add/create textflow() and inline options in PDF create textflow()

Table 5.6 Additi	ional forma	tting options for PDF_add/create_textflow() and inline options in PDF_create_textflow()					
option	description						
avoid- emptybegin	(Boolean) If true, empty lines at the beginning of a fitbox will be deleted. Default: false						
fixedleading	(Boolean) If true, the first leading value found in each line will be used. Otherwise the maximum of all leading values in the line will be used. fixedleading will be forced to true if the wrap option of PDF_fit_textflow() or the createwrapbox suboption of the matchbox option will be used to wrap the text around shapes. Default: false						
hortabmethod	(Keyword) Treatment of horizontal tabs in the text. If the calculated position is to the left of the current text position, the tab is ignored (default: relative):  relative  The position will be advanced by the amount specified in hortabsize.  typewriter The position will be advanced to the next multiple of hortabsize.  ruler  The position will be advanced to the n-th tab value in the ruler option, where n is the number of tabs found in the line so far. If n is larger than the number of tab positions the relative method will be applied.						
hortabsize	(Float or p tion. Defa	ercentage) Width of a horizontal tab¹. The interpretation depends on the hortabmethod op- ult: 7.5%					
lastalignment	(Keyword) Formatting for the last line in a paragraph. All keywords of the alignment option are supported, plus the following (default: auto):  auto Use the value of the alignment option if it is different from justify, else left						
leader	(Option list) Specifies filler text (e.g. dot leaders) and formatting options. Leaders will be inserted until the next tab position, or the end of the line if no tab is available. Leaders never span more than one line. See Table 5.3 for a list of supported suboptions. Default: no leader						
leftindent	(Float or percentage) Left indent of text lines <sup>1</sup> . If leftindent is specified within a line and the resulting position is to the left of the current text position, this option will be ignored for this line. Default: o						
minlinecount	(Integer) Minimum number of lines in the last paragraph of the fitbox. If there are fewer lines they will be placed in the next fitbox. The value 2 can be used to prevent single lines of a paragraph at the end of a fitbox (»orphans«). Default: 1						
parindent	(Float or percentage) Left indent of the first line of a paragraph <sup>1</sup> . The amount is added to leftindent. Specifying this option within a line will act like a tab. Default: o						
rightindent	(Float or p	ercentage) Right indentation of text lines¹. Default: o					
ruler	(List of floats or percentages) List of absolute tab positions for hortabmethod=ruler <sup>1</sup> . The list may contain up to 32 non-negative entries in ascending order. Default: integer multiples of hortabsize						
tabalignment	32 entries.	owords; only with hortabmethod=ruler) Alignment for tab stops. The list may contain up to if more than 32 horizontal tabs per line occur in the text the list will be extended with the last the entry in the list defines the alignment for the corresponding entry in the ruler option. Dett.					
	center decimal	Text will be centered at the tab position.  The first instance of tabalignchar will be left-aligned at the tab position. If no tabalign-char is found, right alignment will be used instead.					
	left	Text will be left-aligned at the tab position.					
	right	Text will be right-aligned at the tab position.					

Table 5.7 Additional options for controlling the line break algorithm for PDF\_add/create\_textflow() and inline options in PDF\_create\_textflow()

PDF_create_text	tflow()							
option	description	on						
adjustmethod	(Keyword) Method used to adjust a line when a text portion doesn't fit into a line after compressing or expanding the distance between words subject to the limits specified by the minspacing and max-spacing options. Default: auto.							
	auto	The following methods are applied in order: shrink, spread, nofit, split.						
	clip	Same as nofit, except that the long part at the right edge of the fitbox (taking into account the rightindent option) will be clipped.						
	nofit	The last word will be moved to the next line provided the remaining (short) line will not be shorter than the percentage specified in the nofitlimit option. Even justified paragraphs may look slightly ragged.						
	shrink	If a word doesn't fit in the line the text will be compressed subject to shrinklimit. If it stil doesn't fit the nofit method will be applied.						
	split	The last word will not be moved to the next line, but will forcefully be split after the last character in the box. If hyphenchar is different from none a hyphen character will be inserted. Setting hyphenchar=none must be used to suppress the hyphen character (e.g. in formulae or URLs) since PDFlib does not automatically detect such situations.						
	spread	The last word will be moved to the next line and the remaining (short) line will be justified by increasing the distance between characters in a word, subject to spreadlimit. If justification still cannot be achieved the nofit method will be applied.						
advanced- linebreak	quired fo	t) Enable advanced line breaking algorithm which is required for complex scripts. This is re- or line-breaking in scripts which do not use space characters for designating word boundaries. The options locale and script will be honored. Default: false						
avoidbreak	(Boolean) If true, line breaking opportunities (e.g. at space characters) will be ignored until avoidbrea is reset to false. Mandatory line breaks (e.g. at a newline) and methods defined by adjustmethod will be still performed. In particular, adjustmethod=split may still create hyphenation. Default: false							
locale	(Keyword) The locale which will be used for localized line-breaking methods if advancedlinebreak= true. The keywords consists of one or more components, where the optional components are separated by an underscore character '_' (the syntax slightly differs from NLS/POSIX locale IDs):  ► A required two- or three-letter lowercase language code according to ISO 639-2 (see www.loc.gov/ standards/iso639-2), e.g. en, (English), de (German), ja (Japanese). This differs from the language op- tion.							
	► An optional two-letter uppercase country code according to ISO 3166 (see www.iso.org/iso/country_codes/iso_3166_code_lists), e.g. DE (Germany), CH (Switzerland), GB (United Kingdom)							
	Specifyin	vord _none specifies that no locale-specific processing will be done.  Ig a locale is required for advanced line breaking for some scripts, e.g. Thai. Default: _none  S: tha, de_DE, en_US, en_GB						
maxspacing minspacing	alignmer	percentage; only relevant if the line contains at least one space character U+0020 and nt=justify) Maximum or minimum distance between words (in user coordinates, or as a pe of the width of the space character). The calculated word spacing is limited by the provided v the wordspacing option will still be added). Defaults: minspacing=50%, maxspacing=500%						
nofitlimit		percentage; only relevant with alignment=justify) Lower limit for the length of a line with t method <sup>†</sup> . Default: 75%						
shrinklimit		age) Lower limit for compressing text with adjustmethod=shrink; the calculated shrinking fo ited by the provided value, but will be multiplied with the horizscaling option. Default: 85!						
spreadlimit		percentage) Upper limit for the distance between characters for the spread method <sup>1</sup> ; the cal- listance will be added to the value of the charspacing option. Default: o						

<sup>1.</sup> In user coordinates or as a percentage of the width of the fitbox

Table 5.8 Additional command options for PDF\_add/create\_textflow() and inline options in PDF\_create\_textflow()

_	, , , = = = 3 0
option	description
comment	(String) Arbitrary text which will be ignored; useful for commenting option lists or macros
mark	(Integer) Store the supplied number internally as a mark. The mark which has been stored most recently can later be retrieved with PDF_info_textflow() and the lastmark keyword. This may be useful for determining which portions of text have already been placed on the page.
matchbox	(Option list) Option list for creating a matchbox according to Table 6.4
nextline	(Boolean) Force a new line; equivalent to one of the characters U+000B or U+2028. The options alignment=justify and lastalignment don't have any effect on the line containing the nextline option.
nextparagraph	(Boolean) Force a new paragraph; equivalent to one of the characters U+000A, U+000D, U+000D plus U+000A, U+0085, U+2029 and U+00FF. The alignment of the line containing the nextparagraph option is determined by the option lastalignment; the option alignment is ignored.
resetfont	(Boolean) Reset font and fontsize to the most recently values which were different from the current settings (either different font or font size). This may be useful to reset the font after inserts, such as italic text. The font option has precedence over this option. This command only makes sense after the first change of any font-related options which differ from the first setting, and will be ignored otherwise.
restore	(Boolean) If true, the values of all text and Textflow options saved by the most recent save command will be restored. A matchbox created within a save/restore pair will be retained after restore. Default: false
return	(String; must not start with an underscore _ character) Exit PDF_fit_textflow() with the supplied string as return value. A new line will automatically be created.
save	(Boolean) If true, the values of all text and Textflow options will be saved, except those of the non-state options nextline, nextparagraph, resetfont, return, space, and textlen. Save/restore pairs can be nested to an arbitrary depth. Default: false
space	(Float or percentage) The text position will be advanced horizontally by the specified value <sup>1</sup> .

<sup>1.</sup> In user coordinates or as a percentage of the font size

Table 5.9 Additional text semantics options for PDF\_add/create\_textflow() and inline options in PDF\_create\_textflow()

7.0.0.0		emailies options jor vibuadare cate_textgreen() and minic options my br_ereate_textgreen()					
option	descriptio	description					
charclass	char or a The specij	nirs, where the first element in each pair is a keyword, and the second element is either a Uni- list of Unichars; the Unichars must be < oxFFFF; will be ignored if advancedlinebreak=true) fied Unichars will be classified by the specified keyword to determine the line breaking behav- se character(s):					
	letter	behave like a letter, e.g. a B					
	punct	behave like a punctuation character, e.g. + / ; :					
	open	behave like an open parenthesis, e.g. [					
	close	behave like a close parenthesis, e.g. ]					
	default	reset all character classes to PDFlib's builtin defaults					
	Example:	<pre>charclass={ close » open « letter {/ : =} punct &amp; }</pre>					

Table 5.9 Additional text semantics options for PDF add/create textflow() and inline options in PDF create\_textflow()

```
option
               description
charmapping
               (List of pairs, where each pair either contains two Unichars or a Unichar and a list of Unichar and inte-
               qer; the Unichars must be < oxFFFF) Replace individual characters with one or more instances of another
               character. The option list contains one or more pairs of Unichars. The first character in each pair will be
               replaced with the second character. Instead of one-to-one mapping the second element in each pair
               may be an option list containing a unichar and a count:
               count > o The replacement character will be repeated count times.
               count < o A sequence of multiple instances of the character will be reduced to the absolute value of
                           the specified number.
               count = o The character will be deleted.
               Examples:
               charmapping={ hortab space CRLF space LF space CR space }
               charmapping={ shy {shy 0} }
               charmapping={ hortab {space 4} }
hyphenchar
               (Unichar < oxFFFF or keyword) Character which replaces a soft hyphen at line breaks. The value o and
               the keyword none completely suppress hyphens. Default: U+00AD (soft hyphen) if available in the font,
               U+002D (hyphen-minus) otherwise
```

Macros for Textflow options. Option lists for Textflows (either in the *optlist* parameter of *PDF\_create\_textflow()* or *PDF\_add\_textflow()*, or inline in the text supplied to *PDF\_create\_textflow()*) may contain macro definitions and macro calls according to Table 5.10. Macros may be useful for having a central definition of multiply used option values, such as font names, indentation amounts, etc. Before parsing an option list each contained macros will be substituted with the contents of the corresponding option list provided in the macro definition. The resulting option list will then be parsed. The following example demonstrates a macro definition for two macros:

(Unichar < oxFFFF) Character at which decimal tabs will be aligned. Default: U+002E '.'

```
<macro {
    comment { The following macros are used as paragraph styles }
    H1 {fontname=Helvetica-Bold encoding=winansi fontsize=14 }
    body {fontname=Helvetica encoding=winansi fontsize=12 }
}>
```

These macros could be used as follows in an option list:

```
<&H1>Chapter 1
<&body>This chapter talks about...
```

The following rules apply to macro definition and use:

- ► Macros may be nested to an arbitrary depth (macro definitions may contain calls to other macros).
- Macros can not be used in the same option list where they are defined. In PDF\_create\_textflow() a new inline option list which uses the macro can be started immediately after the end of the inline option list in which the macro is defined. When using PDF\_add\_textflow() one function call is required to define the macro, and another one to use it (since PDF\_add\_textflow() accepts only a single option list at a time).
- Macro names are case-insensitive.
- ► Undefined macros will result in an exception.
- ► Macros can be redefined at any time.

tabalignchar

Table 5.10 Option list macro definitions and calls for PDF add/create textflow() and PDF fit textflow()

option	description
macro	(List of pairs) Each pair describes the name and definition of a macro as follows (note that there must not be any equals character '=' between the macro name and its definition):
	name (string) The name of the macro which can later be used for macro calls. Macros which have already been defined can be redefined later. The special name comment will be ignored.
	suboptlist An option list which will literally replace the macro name when the macro is called. Leading and trailing whitespace will be ignored.
&name	The macro with the specified name will be expanded, and the macro name (including the & character) will be replaced by the macro's contents, i.e. the suboptlist which has been defined for the macro (without the surrounding braces). The macro name is terminated by whitespace, $\{, \}, =, \text{ or } \&$ . Therefore, these characters can not be used as part of a macro name.
	Nested macros will be expanded without any nesting limit. Macros contained in string options will also be expanded. Macro substitution must result in a valid option list.

#### C++ Java C# int create\_textflow(String text, String optlist)

Perl PHP int create\_textflow(string text, string optlist)

C int PDF\_create\_textflow(PDF \*p, const char \*text, int len, const char \*optlist)

Create a Textflow object from text contents, inline options, and explicit options.

**text** (Content string) The contents of the Textflow. It may contain text in various encodings, macros (see »Macros for Textflow options«, page 100), and inline option lists according to Table 5.6 and Table 5.11 (see also »Inline option lists for Textflows«, page 102). If *text* is an empty string, a valid Textflow handle will be returned nevertheless.

*len* (C language binding only) The length of text in bytes, or o for null-terminated strings.

**optlist** An option list specifying Textflow options. Options specified in the **optlist** parameter will be evaluated before those in inline option lists in **text** so that inline options have precedence over options provided in the **optlist** parameter. The following options can be used:

- ► General option: *errorpolicy* (see Table 2.1)
- ► All options of *PDF* add textflow() (see option list of *PDF* add textflow())
- ► Options for controlling inline option list processing according to Table 5.11: begoptlistchar, endoptlistchar, fixedtextformat, textlen

Returns

A Textflow handle which can be used in calls to PDF\_add\_textflow(), PDF\_fit\_textflow(), PDF\_info\_textflow(), and PDF\_delete\_textflow(). The handle is valid until the end of the enclosing document scope, or until PDF\_delete\_textflow() is called with this handle. By default this function returns -1 (in PHP: o) in case of an error. This behavior can be changed with the errorpolicy option.

Details This function accepts options and text to be prepared for Textflow. Unlike PDF\_add\_textflow() the text may contain inline options. Searching for inline option lists can be disabled for parts or all of the text by supplying the textlen option in the optlist parameter (see »Inline option lists for Textflows«, page 102).

This function does not create any output in the generated PDF document, but only prepares the text according to the supplied options. Use <code>PDF\_fit\_textflow()</code> to create output with the resulting Textflow handle.

See the *Details* section of *PDF\_add\_textflow()* for more information regarding special characters, line breaking, etc.

Scope any except object

Table 5.11 Additional options for inline option list processing in PDF create textflow()

option	description			
begoptlistchar	(Unichar < oxFFFF or keyword) Character which starts inline option lists. Replacing the default character may be useful if this character appears in the text literally (see »Inline option lists for Textflows«, page 102). If textlen is not specified, the begoptlistchar character in the text must be encoded in the same text format and encoding as the preceding text. This means that the Unicode value of begoptlistchar must be chosen such that it is contained in the encoding of the preceding text. The keyword none can be used to completely disable the search for option lists. Default: U+003C (<)			
endoptlistchar	(Unichar < 0xFFFF; U+007D '}' is not allowed) Character which terminates inline option lists. Default: U+003E (>)			
fixedtext- format	(Boolean; only relevant for non-Unicode-capable language bindings and forced to true if stringformat=utf8; this option doesn't make sense in inline option lists, and can only be used in the optlist parameter) If true, all text fragments and inline options lists will use the same textformat, which must be one of utf8, utf16, utf16be, or utf16le. This is useful if text and inline options come from the same source.  If false, inline option lists including the delimiters must be encoded in textformat=bytes, regardless of the format used for the actual text. This allows the combination e.g. of UTF-16 text with ASCII-encoded inline option lists (the text may come from a Unicode database, while inline options are constructed as ASCII text within the application). Default: false			
textlen	(Integer or keyword; required for text fragments with fixedtextformat=false and textformat= utf16xx in non-Unicode aware languages) Number of bytes or (in Unicode-capable languages) characters before the next inline option list (see »Inline option lists for Textflows«, page 102). The characters are counted before character references are resolved, e.g. <textlen=8>8#x2460;&lt;&gt;. The keyword all specifies all of the remaining text. Default: the text will be searched for the next occurrence of begoptlistchar.</textlen=8>			

Inline option lists for Textflows. The content provided in the <code>text</code> parameter of <code>PDF\_create\_textflow()</code> (but not <code>PDF\_add\_textflow())</code> may include an arbitrary number of option lists (inline options) specifying Textflow options according to Table 5.6. All of these options can alternatively be provided in the <code>optlist</code> parameter of <code>PDF\_create\_textflow()</code> and <code>PDF\_add\_textflow()</code>. The same option can be specified multiply in a single option list; in this case only the last occurrence of an option will be taken into account.

Inline option lists must be enclosed with the characters specified in the *begoptlist-char* and *endoptlistchar* options (by default: < and >). Obviously, conflicts could arise if the character used for starting inline option lists must also be used in the actual text. There are several methods to resolve this conflict, depending on whether or not the text contains any inline option lists. Remember that *PDF\_add\_textflow()* completely separates text and options, so the conflict doesn't arise there.

If the text does not contain any inline options lists you can completely disable the search for inline option lists by one of the following methods:

► Set begoptlistchar=none in the optlist parameter of PDF create textflow().

► Set the *textlen* option in the *optlist* parameter of *PDF\_create\_textflow()* to the length of the full text.

If the text actually contains inline option lists you can avoid the conflict between text contents and the *begoptlistchar* for starting an inline option list by using one of the following methods:

► Replace all occurrences of the < character in the text with the corresponding numeric or character entity reference (&#x3C; or &lt;) and start inline option lists with the literal < character:

A<B<fontname=Helvetica encoding=winansi>

Note that this method does not work for fonts with *encoding=builtin*.

► Set the *begoptlistchar* option in the *optlist* parameter of *PDF\_create\_textflow()* or an inline option list to a character which is not used in the text (e.g. \$), and use this character to start inline option lists:

<begoptlistchar=\$>A<B\$fontname=Helvetica encoding=winansi>

► Specify the length of the next text fragment (until the start of the next inline option list) in the preceding inline option list using the *textlen* option:

<textlen=3>A<B<fontname=Helvetica encoding=winansi>

► Specify the *begoptlistchar* as an escape sequence and set the *escapesequence* global option to *true*. However, escape sequences don't work within inline option lists including the *endoptlistchar*.

Note Consecutive inline option lists without any text between them should be avoided; it is recommended to aggregate all options in a single option list. If an inline option list is provided immediately after another option list, they are assumed to enclose a text fragment of zero length.

This is important when supplying the textlen option in the first option list.

C++ Java C# String fit\_textflow(int textflow, double llx, double lly, double urx, double ury, String optlist)

Perl PHP string fit\_textflow(int textflow, float llx, float lly, float urx, float ury, string optlist)

C const char \*PDF fit textflow(PDF \*p,

int textflow, double llx, double lly, double urx, double ury, const char \*optlist)

Format the next portion of a Textflow.

**textflow** A Textflow handle returned by a call to *PDF\_create\_textflow()* or *PDF\_add\_textflow()*.

*llx*, *lly*, *urx*, *ury* x and y coordinates of the lower left and upper right corners of the target rectangle (the *fitbox*) in user coordinates. The corners can also be specified in reverse order. Shapes other than a rectangle can be filled with the *wrap* option.

*optlist* An option list specifying processing options. The following options can be used:

► Textflow options according to Table 5.12: avoidwordsplitting, blind, createfittext, createlastindent, exchangefillcolors, exchangestrokecolors, firstlinedist, fitmethod, fontscale, lastlinedist¹, linespreadlimit, maxlines, minfontsize, orientate, returnatmark, rewind, rotate, showborder, showtabs, stamp, truncatetrailingwhitespace, verticalalign¹, wrap

- ► Matchbox option according to Table 6.1: matchbox
- Option for abbreviated structure element tagging according to Table 14.5 (only allowed in page scope): tag

Returns A string which specifies the reason for returning from the function:

- ► \_stop: all text in the Textflow has been processed. If the text was empty, \_stop will always be returned, even if the return or mark/returnatmark option was supplied.
- ► \_nextpage: Waiting for the next page (caused by a form feed character U+000C). Another call to PDF fit textflow() is required for processing the remaining text.
- ► \_boxfull: Some text was placed in the fitbox, but no more space is available, or the maximum number of lines (as specified via the maxlines option) has been placed in the fitbox, or fitmethod=auto and minfontsize has been specified but the text didn't fit into the fitbox. Another call to PDF\_fit\_textflow() is required for processing the remaining text.
- ► \_boxempty: The box doesn't contain any text at all after processing. This may happen if the size of the fitbox is too small to hold any text, or a wrapbox was larger than the fitbox. No more calls to PDF\_fit\_textflow() with the same fitbox should be issued in order to avoid infinite loops.
- ► \_mark#: The option returnatmark has been specified with the number #, and the mark with the number specified in this option has been placed.
- Any other string: The string supplied to the return command in an inline option list.

If there are multiple simultaneous reasons for returning, the first in the list (from top to bottom) will be reported. The returned string is valid until the next call to this function.

Details The current text and graphics states do not influence the text output created by this function (this is different from PDF\_fit\_textline()). Use fillcolor, strokecolor and other text appearance options (see Table 4.7) in PDF\_create\_textflow() or PDF\_add\_textflow() to control the appearance of the text. After returning from this function the text state is unchanged. However, the textx/texty options are adjusted to point to the end of the generated text output (unless the blind option has been set to true).

Scope page, pattern, template, glyph

Table 5.12 Options for PDF fit textflow()

option	description		
avoidword- splitting	(Boolean) If true and fitmethod=auto, Textflow attempts to fit the text completely into the fitbox by decreasing the fontsize and avoiding word splitting (see adjustmethod).		
blind	(Boolean) If true, no output will be generated, but all calculations will be performed and the formatting results can be checked with PDF_info_textflow(). Default: false		
createfittext	(Boolean) If true the text placed in the current fitbox will be saved in memory so that it can later be retrieved with a call to PDF_info_textflow() and the keyword fittext. Default: true		
createlast- indent	(Option list) Reserve some space at the end of the last line in the fitbox and optionally create a matchbox which can be used to fill the reserved space. The reserved space may be useful to add continuation dots, an image, a link to the continuation of the text, etc. at the end of the text. Supported suboptions:  rightindent (Float or percentage) Additional right indent of the last text line in the fitbox in user coordinates or as percentage of the width of the fitbox. The value will be added to the value of the rightindent option of PDF_add/create_textflow(). Default: o  matchbox (Option list according to Table 6.4) Create a matchbox at the end of the last line. If the		
	matchbox option boxwidth is not specified, the value of rightindent will be used as boxwidth. If boxwidth=0 no box will be created.		

Table 5.12 Opti	ions for PDF	fit_textflow()			
option	description	n			
exchange- fillcolors	(List with an even number of colors) Each pair in the list specifies an original fill color and a replacement color. Whenever the Textflow specifies the original fill color within the fitbox it will be replaced with the specified replacement color. This may be useful to adjust the colors to the background. The character '*' as original color means that all remaining colors will be replaced with the replacement color. Example: exchangefillcolors={{gray 0} white Orchid DeepPink {rgb 1 0 1} MediumBlue}				
exchange- strokecolors	(List with an even number of colors) Each pair in the list specifies an original stroke color and a replacement color. Whenever the Textflow specifies the original stroke color within the fitbox it will be replaced with the specified replacement color. This may be useful to adjust the colors to the background. The character '*' as original color means that all remaining colors will be replaced with the replacement color.				
firstlinedist <sup>1</sup>	(Float, percentage, or keyword) Distance between the top of the fitbox and the baseline for the first line of text, specified in user coordinates, as a percentage of the relevant font size (the first font size in the line if fixedleading=true, and the maximum of all font sizes in the line otherwise), or as a keyword (default: leading):    leading   The leading value determined for the first line; typical diacritical characters such as À will				
	ascender	touch the top of the fitbox.  The ascender value determined for the first line; typical characters with larger ascenders, such			
		as d and h will touch the top of the fitbox.			
	capheight	The capheight value determined for the first line; typical capital uppercase characters such as H will touch the top of the fitbox.			
	xheight	The xheight value determined for the first line; typical lowercase characters such as x will touch the top of the fitbox.			
	If fixedleading=false the maximum of all leading, ascender, xheight, or capheight values found in the first line will be used.				
fitmethod	(Keyword)	Specifies the method used to fit the text into the fitbox (default: clip):			
	auto	PDF_fit_textflow() will repeatedly be called in blind mode with reduced font size and other font-related options (see fontscale) until the text fits into the fitbox (but see also option minfontsize)			
	clip	The text will be truncated at the bottom of the fitbox.			
	nofit	The text can extend beyond the bottom of the fitbox (for verticalalign=top), the top of the fitbox (for verticalalign=bottom), or the bottom and the top of the fitbox (for verticalalign=center).			
fontscale	(Positive float or percentage) Values of fontsize and absolute values (but not percentages) of leading, minspacing, maxspacing, spreadlimit, and space will be multiplied with the supplied scaling factor or percentage. Default: 1 if rewind=0, otherwise the value supplied with the corresponding call to PDF_fit_textflow().				
gstate	(Gstate handle) Handle for a graphics state retrieved with PDF_create_gstate(). The graphics state affects all text placed with this function. If another graphics state has already been supplied to PDF_add/create_textflow() both graphics states will be merged. Default: no graphics state (i.e. current settings will be used)				
lastlinedist <sup>1</sup>	baseline for age of the in the line and typica	centage, or keyword; will be ignored for fitmethod=nofit) Minimum distance between the or the last line of text and the bottom of the fitbox, specified in user coordinates, as a percentfont size (the first font size in the line if fixedleading=true, and the maximum of all font sizes otherwise), or as a keyword. Default: o, i.e. the bottom of the fitbox will be used as baseline, all descenders will extend below the fitbox. The following keyword can be used:  The descender value determined for the last line; typical characters with descenders, such as g			
		and j will touch the bottom of the fitbox. If fixedleading=false the maximum of all descender values found in the last line is used.			
linespread- limit	(Float or percentage; only for verticalalign=justify) Maximum amount in user coordinates or as percentage of the leading for increasing the leading for vertical justification. Default: 200%				

Table 5.12 Ontions for PDE fit textflow()

Table 5.12 Opt	ions for PDF_fit_textflow()		
option	description		
maxlines	(Integer or keyword) Maximum number of lines in the fitbox, or the keyword auto which means that as many lines as possible will be placed in the fitbox. When the maximum number of lines has been placed PDF_fit_textflow() will return the string _boxfull. Default: auto		
minfontsize	(Float or percentage) Minimum font size allowed when text is scaled down to fit into the fitbox, especially for fitmethod=auto. The limit is specified in user coordinates or as a percentage of the height of the fitbox. If the limit is reached and the text still does not fit the string _boxfull will be returned. Default: 0.1%		
mingapwidth	(Float or percentage) Minimal horizontal width for fitting text between shapes (e.g. between wrap contours) in user coordinates or as a percentage of the fontsize. This may be useful to avoid ugly formatting results in cases where only small gaps are left between wrap contours. Default: 10%		
orientate	(Keyword) Specifies the desired orientation of the text when it is placed (default: north):  north upright  east pointing to the right  south upside down  west pointing to the left		
returnatmark	(Integer) PDF_fit_textflow() will return prematurely at the text position where the Textflow option mark is defined with the specified number. The return reason string will be _mark#, where # is the number specified in this option.		
rewind	<ul> <li>(Integer: -2, -1, o, or 1) State of the supplied Textflow is reset to the state before some other call to PDF_fit_textflow() with the same Textflow handle (default: o):</li> <li>Rewind to the state before the first call to PDF_fit_textflow().</li> <li>Don't reset the Textflow.</li> <li>Rewind to the state before the last call to PDF_fit_textflow().</li> <li>Rewind to the state before the second last call to PDF_fit_textflow().</li> </ul>		
rotate	(Float) Rotate the coordinate system, using the lower left corner of the fitbox as center and the specified value as rotation angle in degrees. This results in the fitbox and the text being rotated. The rotation will be reset when the text has been placed. Default: o		
showborder	(Boolean) If true, the border of the fitbox and all wrap boxes is stroked (using the current graphics state). This may be useful for development and debugging. Default: false		
showtabs	(Keyword) Tab stops and left indents are visualized with vertical lines as a debugging aid. The lines will be drawn according to the graphics state which was active before calling PDF_fit_textflow() (default: none):  none no lines will be drawn  fitbox lines will be drawn over the full height of the fitbox  validarea lines will be drawn only in vertical area where they are valid		
stamp	(Keyword) This option can be used to create a diagonal stamp within the fitbox. Line breaks for the stamp text should be specified explicitly (i.e. with newline characters or the newline option). If the text does not contain any explicit line breaks a single-line stamp will be created. The generated stamp text will be as large as possible, but not larger than the specified fontsize. Supported keywords (default: none):    Izur		

lable 5.12 Options for PDF_fit_textflow()				
option	description	description		
truncate- trailing- whitespace	(Boolean) Control treatment of fitboxes which contain only trailing whitespace, i.e. the text in the fitbox starts with whitespace and there is only whitespace until the end of the Textflow. If this option is true, trailing whitespace is removed, i.e. the fitbox is treated as empty and the return value is _stop. If this option is false, the whitespace is processed like regular text, i.e. the function may return a value different from _stop (depending on the amount of trailing whitespace) and the textendx/y and other keywords of PDF_info_textflow() take the whitespace into account. truncatetrailingwhitespace=false may be useful if the original text must be processed without any whitespace removal. Default: true			
verticalalign <sup>1</sup>	. , ,	Vertical alignment of the text in the fitbox; the firstlinedist and lastlinedist options will ato account as appropriate (default: top):  Formatting will start at the first line, and continue downwards. If the text doesn't fill the fitbox there may be whitespace below the text.  The text will be vertically centered in the fitbox. If the text doesn't fill the fitbox there may be		
	bottom	whitespace both above and below the text.  Formatting will start at the last line, and continue upwards. If the text doesn't fill the fitbox there may be whitespace above the text.		
	justify	The text will be aligned with top and bottom of the fitbox. In order to achieve this the leading will be increased up to the limit specified by linespreadlimit. If this limit is exceeded no justification will be performed. The height of the first line will only be increased if firstlinedist=leading.		
wrap	(Option list	t according to Table 5.13) The text will run around the areas specified with the suboptions listed		

(Option list according to Table 5.13) The text will run around the areas specified with the suboptions listed in Table 5.13. This can be used to place images or paths within the Textflow and wrap the text around it, or to fill arbitrary shapes with text. The fitbox will be filled according to the fillrule option, starting at the border of the fitbox.

By default, the specified areas will not contain any text (except where they overlap), i.e. the text is wrapped around the shapes. Using the addfitbox and inversefill options the opposite effect can be achieved: the specified areas will be filled with text, and the rest of the fitbox remains empty. This can be used to fill arbitrary shapes (and not only the rectangle supplied in the llx/lly/urx/ury parameters) with text.

Absolute and relative coordinate values will be interpreted in the user coordinate system. A relative coordinate will be added to the previous absolute coordinate. Up to 256 values can be supplied as relative values. Percentages will be interpreted in the fitbox coordinate system, i.e. the lower left corner of the fitbox is (0, 0) and the upper right corner is (100, 100) (even in a topdown system). Up to 256 values can be supplied as percentage. Examples:

```
Exclude a box with relative coordinates: wrap={ boxes={{120r 340r 50r 60r}} } (equivalent to wrap={ boxes={{120 340 170 400}} } Exclude the upper right quarter of the fitbox: wrap={ boxes={{50% 50% 100% 100%}} } Fill a triangular shape: wrap={ addfitbox polygons={{50% 80% 30% 40% 70% 40% 50% 80%}} } Exclude the area of an image with a matchbox called image1: wrap={ usematchboxes={{ image1 }}}}
```

<sup>1.</sup> The firstlinedist, lastlinedist and verticalalign options always refer to the fitbox, even in the presence of wrap elements. This means – especially in the case of inverse filling, i.e. the wrap elements are filled with text – that Textflow will not use the bounding box of the wrap elements to determine the distance between text and fitbox borders and the position of the text box according to the verticalalign option. This may lead to unexpected results, especially if the outer edges of the wrap elements don't touch the fitbox. This effect can almost completely be avoided by supplying wrap elements which touch the fitbox.

Table 5.13 Suboptions for the wrap option of PDF\_fit\_textflow()

1001E 5.13 3000	ptions for the wrap option of PDF_fit_textflow( )		
option	description		
addfitbox	(Boolean) If true, the fitbox will be added to the wrap area. As a result, the shapes specified with other wrapping options will be filled with text instead of wrapping the text around the shapes. Default: false		
beziers	(List of two or more Bézier curves) Bézier curves which will be added to the wrap area.		
boxes	(List of rectangles) One or more rectangles which will be added to the wrap area.		
circles	(List of circles) One or more circles which will be added to the wrap area.		
creatematch- boxes	(List of option lists) Create matchboxes from one or more rectangles in the boxes option. Each option list corresponds to one entry in the boxes option (ordering is relevant), and controls the creation of a matchbox. All relevant matchbox options in Table 6.4 can be used. A suboption list can be empty; in this case no matchbox will be created for the corresponding wrap box.		
fillrule	(Keyword) Specifies the method for determining the interior of overlapping wrap shapes (default: evenodd). See Table 7.1 for details:  evenodd  Use the even-odd rule.  Winding  Use the non-zero winding number rule. Use this rule to process the interior of overlapping circles (i.e. to avoid »doughnut holes«), or to process the union of overlapping shapes (instead of the intersection).		
inversefill	(Boolean) If true, wrap shape processing starts at the first intersection of the text line with the border of a wrap element inside the fitbox. If false, processing starts at the fitbox border. If fillrule=evenodd, the option inversefill=true has the same effect as addfitbox=true. If fillrule=winding, the option addfitbox=true leads to an empty or a full fitbox (for inversefill=false or true, respectively).		
lineheight	(List with two elements, each being a positive float or a keyword) Defines the vertical extent of the text line to be used for calculating the intersection with wrap areas. Two keywords/floats specify the extent above and below the text baseline. Supported keywords:  none (no extent), xheight, descender, capheight, ascender, fontsize, leading, textrise  Default: {ascender descender}		
usematch- boxes	(List of string lists) The first element in each list is a name string which specifies a matchbox. The second element is either an integer specifying the number of the desired rectangle, or the keyword all to specify all rectangles referring to the selected matchbox. If the second element is missing, it defaults to all. The bounding box of each rectangle will be added to the wrap area.		
offset	(Float or percentage) Horizontal distance between the text and the contour of the wrap area, supplied in user coordinates or as a percentage of the width of the fitbox. This can be used to horizontally extend the wrap area. Default: o		
paths	(List of option lists) One or more path objects which will be added to the wrap area. Supported suboptions:  path (Path handle; required) Handle for the path to be added to the wrap area.  refpoint (List of two floats or percentages) Coordinates of the reference point for the path in user coordinates or as percentages of the width and height of the fitbox. Default: {0 0}  The following options of PDF_draw_path() can also be used (see Table 6.1 and Table 7.6): align, attachmentpoint, boxsize, close, fitmethod, orientate, position, round, scale, subpaths		
polygons	(List of polylines) One or more polylines (not necessarily closed) which will be added to the wrap area.		

C++ Java C# double info\_textflow(int textflow, String keyword)

Perl PHP float info textflow(int textflow, string keyword)

C double PDF\_info\_textflow(PDF \*p, int textflow, const char \*keyword)

Query the current state of a Textflow after a call to PDF fit textflow().

**textflow** A Textflow handle returned by a call to PDF\_add/create\_textflow() or PDF\_fill\_textblock() with the textflowhandle option.

keyword A keyword specifying the requested information according to Table 5.14.

Returns

The value of some Textflow parameter as requested by <code>keyword</code>. This function returns correct geometry information even in blind mode (unlike the <code>textx/texty</code> options). If the requested keyword produces text, a string index is returned, and the corresponding string must be retrieved with <code>PDF\_get\_string()</code>.

Scope any except object

Table 5.14 Keywords for PDF\_info\_textflow()

3, 3					
keyword	description				
boundingbox	Handle of the path containing the Textflow's bounding box in user coordinates or -1 (o in PHP). firstlinedist and lastlinedist will be taken into account.				
boxlinecount	Number of lines in the last fitbox				
firstparalinecount Number of lines in the first paragraph of the fitbox					
firstlinedist	Distance between the first text baseline and the fictitious baseline above (if verticalalign=top this will be the upper border of the fitbox)				
fittext	String index for the text placed in the previous call to PDF_fit_textflow(). This can be used to d termine the amount of text which could be placed in the fitbox. The string will be normalized of follows: encoding is UTF-16 in Unicode-capable languages or (EBCDIC-)UTF-8 otherwise, line breaks will be marked with U+000A, and horizontal tabs will be replaced with a space charact U+0020.				
fontscale	Value of fontscale after the most recent call to PDF_fit_textflow() with fitmethod=auto				
lastfont	Handle of the font used in the last text line in the fitbox				
lastfontsize	Font size used in the last text line in the fitbox				
lastmark	Number of the last mark found in the processed part of the Textflow in the last fitbox (marks can be set with the mark option)				
lastlinedist	Distance between the last text baseline and the fictitious baseline below, assuming unmodified leading (if verticalalign=bottom this will be the lower border of the fitbox)				
lastparalinecount	Number of lines in the last paragraph of the fitbox				
leading	The current value of the $leading\ option$ , as determined by the text and options within the Text-flow				
leftlinex¹, leftliney¹					
maxlinelength	Length of the longest text line in the most recently filled fitbox				
maxliney¹	The y coordinate of the baseline of the longest text line in the most recently filled fitbox, in cur rent user coordinates				
minlinelength	Length of the shortest text line in the most recently filled fitbox				
minliney <sup>1</sup>	The y coordinate of the baseline of the shortest text line in the most recently filled fitbox, in current user coordinates				
returnreason	String index for the return reason of the most recent direct or indirect call to PDF_fit_textflow(). The retrieved return reason will be one of the return strings of PDF_fit_textflow(). This is useful for querying the result of indirect Textflow calls issued internally by PDF_fill_textblock().				
rightlinex <sup>1</sup> , rightliney <sup>1</sup>	The ${\it x}$ and ${\it y}$ coordinates of the line with the rightmost end in the most recently filled fitbox, in current user coordinates				
split	Specifies whether word splitting occurred in the last fitbox:  o No word had to be split.  1 At least one word had to be split.				
textendx, textendy	The x or y coordinate of the current text position after the most recently filled fitbox in current user coordinates				
textheight Height of the bounding box of the whole text (taking firstlinedist and lastlinedist count) in current user coordinates					

Table 5.14 Keywords for PDF\_info\_textflow()

keyword	description			
textwidth	Width of the bounding box of the whole text in current user coordinates			
used	Percentage of text (o100) which has been placed so far			
x1, y1, , x4, y4	Coordinates of the bounding box of the whole text in current user coordinates. firstlinedist and lastlinedist will be taken into account.			

<sup>1.</sup> If rotate is different from 0 this value refers to the rotated system.

C++ Java C# void delete\_textflow(int textflow)

Perl PHP delete\_textflow(int textflow)

C void PDF\_delete\_textflow(PDF \*p, int textflow)

Delete a Textflow and all associated data structures.

**textflow** A Textflow handle returned by a call to PDF\_create\_textflow() or PDF\_add\_textflow().

Details Textflows which have not been deleted with this function will be deleted automatically at the end of the enclosing document scope. However, failing to call PDF\_delete\_textflow() may significantly slow down the application if many Textflows are generated.

Scope any

# 5.3 Table Formatting

Cookbook A full code sample can be found in the Cookbook topic tables/starter\_table.

C++ Java C# int add\_table\_cell(int table, int column, int row, string text, string optlist)

Perl PHP int add\_table\_cell(int table, int column, int row, string text, string optlist)

C int PDF\_add\_table\_cell(PDF \*p,

int table, int column, int row, const char \*text, int len, const char \*optlist)

Add a cell to a new or existing table.

**table** A valid table handle retrieved with another call to <code>PDF\_add\_table\_cell()</code>, or -1 (in PHP: o) to start a new table. The table handle must not yet have been used in a call to <code>PDF\_fit\_table()</code>, i.e. all table contents must be defined before placing the table on the page.

**column, row** Number of the column and row containing the cell. If the cell spans multiple columns and/or rows the numbers of the leftmost column and the topmost row must be supplied. The first column/row has number 1.

**text** (Content string) Text for filling the cell. If **text** is not empty it will be used for filling the cell with **PDF fit\_textline()**.

**len** (C language binding only) Length of text (in bytes). If len = o a null-terminated string must be provided.

*optlist* An option list specifying table cell formatting details:

- ► General option: *errorpolicy* (see Table 2.1)
- Column and row definition options according to Table 5.15.:
   colwidth, colscalegroup, minrowheight, return, rowheight, rowjoingroup, rowscalegroup
- Cell property options according to Table 5.15:
   avoidwordsplitting, colspan, margin, marginleft, marginbottom, marginright, margintop, rowspan
- Cell content formatting options according to Table 5.15.: continuetextflow, repeatcontent
- ► Static cell contents according to Table 5.16: fitgraphics, fitimage, fitpath, fitpdipage, fittextflow, fittextline, graphics, image, matchbox, path, pdipage, textflow
- ► Interactive cell contents according to Table 5.17 (only in *page* scope): annotationtype, fieldname, fieldtype, fitannotation, fitfield
- ► Option for abbreviated structure element tagging according to Table 14.5: tag

Returns A table handle which can be used in subsequent table-related calls. If errorpolicy=return the caller must check for a return value of -1 (in PHP: o) since it signals an error. In case of an error only the last cell definition will be discarded; no contents will be added to the table, but the table handle is still valid. The returned table handle can not be reused across multiple PDF output documents.

Details A table cell can be filled with images, graphics, imported PDF pages, path objects, form fields, annotations, Textflows, or Textlines. Multiple content types can be specified for a particular cell in a single function call.

See the PDFlib Tutorial for a description of the table formatting algorithm and width and height calculations.

Vector graphics and raster images supplied with the path or image options must be PDF/UA tagged as Artifact or Figure with the tag option.

Scope any except object

Table 5 15 Formatting ontions for PDF add table cell()

Table 5.15 Formatting options for PDF_add_table_cell()			
option	description		
avoidword- splitting	(Boolean; only relevant for Textflow cells) If true, the table formatter will check whether the Textflow requires at least one forced word splitting when fitting the text into the table cell. If so, the cell width will be increased in an attempt to avoid word splittings. Default: true		
checkword- splitting	Deprecated, use avoidwordsplitting		
colscale- group <sup>1</sup>	(String) Name of a column group to which the column will be added. All columns in a group will be scaled uniformly if one of the columns in the group must be enlarged to completely hold long text. If a cell spans multiple columns the affected columns form a scale group automatically.		
colspan	(Integer) Number of columns spanned by the cell. Default: 1		
colwidth <sup>1</sup>	(Float or percentage) Width of the column specified in the column parameter. The width can be specified in user coordinates², or as a percentage of the width of the table's first fitbox (see PDF_fit_table()). User coordinates and percentages must not be mixed, i.e. either user coordinates or percentages must be used in all column width definitions of a table. The column width may be increased automatically if the column traverses cells containing text. Images, graphics and PDF pages in table cells don't have any influence on column widths. Default: see option colwidthdefault of PDF_fit_table()		
continue- textflow	(Boolean; only relevant for Textflows) If true the contents of the Textflow specified in the textflow option can be continued in another cell provided that the other cell is filled with the same Textflow handle and continuetextflow=true as well. The parts of the Textflow will be placed in the order in which the cells are added. PDFlib will not adjust the cell size to the whole Textflow, and the avoidwordsplitting option will be ignored. Therefore, a suitable cell size should be defined.  If false the Textflow will be started from the beginning. Default: false		
margin marginleft marginbottom marginright margintop	(Float or percentage) Left/bottom/right/top cell margins in user coordinates (must be greater than or equal to o) or as a percentage of the cell width or height (must be less than 100%). The specified margins define the inner cell box which serves as the fitbox for the cell contents. Default for margin: o; Default for all others: margin		
minrow- height <sup>1</sup>	(Float or percentage) If a row cannot completely be placed in a table instance, this option specifies whether the row can be split and how small the fragments can get. The minimum fragment height can be specified in user coordinates or as a percentage of the row height. Default: 100%, i.e. no splitting		
repeatcontent	(Boolean) Specify whether the contents of a table cell will be repeated if a cell or row is split between several table instances. Default: true		
	Splitting a cell: If the last rows spanned by a cell don't fit into the fitbox, the cell will be split. Except for Textflows (which will not be repeated), the cell contents will be repeated in the next table instance if repeatcontent=true. Otherwise it will not be repeated.		
	Splitting a row: If the last body row doesn't fit into the fitbox, it will usually not be split but will completely be placed in the next table instance. You can decrease the minrowheight value to split the last body row with the given percentage of contents in the first instance, and place the remaining parts of that row in the next instance. Except for Textflows (which will not be repeated), the cell contents will be repeated in the next table instance if repeatcontent=true. Otherwise it will not be repeated.		

Table 5.15 Formatting options for PDF\_add\_table\_cell()

option	description				
return <sup>1</sup>	(String) PDF_fit_table() will stop after placing the specified row, and will return the specified string. The string must not start with an underscore character '_'. If the specified row is part of a join group it must be the last row of the group; otherwise an error will occur.				
rowheight <sup>1</sup>	(Float or percentage) Height of the row specified in the row parameter. The height can be specified in user coordinates <sup>2</sup> , or as a percentage of the height of the table's first fitbox (see PDF_fit_table()). User coordinates and percentages must not be mixed, i.e. either user coordinates or percentages must be used in all row height definitions of a table. The row height may be increased automatically if the row traverses cells containing text. Images, graphics and PDF pages in table cells don't have any influence on row heights. Default: see option rowheightdefault of PDF_fit_table()				
rowscale- group <sup>1</sup>	(String) Name of a row group to which the row will be added. All rows in a group will be scaled uniformly if one of the rows in the group must be enlarged to completely hold long text. If a cell spans multiple rows the affected rows form a scale group automatically.				
rowjoin- group¹	(String) Name of a row group to which the row will be added. All rows in the group will be kept together in a table instance. The rows in a group must be numbered consecutively. If a cell spans multiple rows the affected rows do not automatically form a join group.				
rowspan	(Integer) Number of rows spanned by the cell. Default: 1				

Table 5.16 Options for static cell contents in PDF\_add\_table\_cell() and suboptions for the caption option of PDF\_fit\_

option	description
fitgraphics	(Option list; only relevant for graphics) Option list for PDF_fit_graphics(). This option list will be applied to place the graphics supplied with the graphics option in the cell. The lower left corner of the fitbox will be used as reference point.  Default: fitmethod=meet position=center. This option list is prepended to the user-specified options. <sup>1</sup>
fitimage	(Option list; only relevant for images and templates) Option list for PDF_fit_image(). This option list will be applied to place the image or template supplied with the image option in the cell. The lower left corner of the fitbox will be used as the reference point.  Default: fitmethod=meet position=center. This option list is prepended to the user-specified options. <sup>1</sup>
fitpath	(Option list; only relevant for path objects) Option list for PDF_draw_path(). This option list will be applied to place the path object specified with the path option within its bounding box in the cell. The lower left corner of the fitbox will be used as reference point.  Default: fitmethod=meet position=center. This option list is prepended to the user-specified options. <sup>1</sup>
fitpdipage	(Option list; only relevant for PDI pages; only if PDI is available) Option list for PDF_fit_pdi_page(). This option list will applied to place the page supplied with the pdipage option in the cell. The lower left corner of the fitbox will be used as the reference point.  Default: fitmethod=meet position=center. This option list is prepended to the user-specified options. <sup>1</sup>
fittextflow	(Option list; only relevant for Textflows) Option list for PDF_fit_textflow(). This option list will be applied to place the Textflow supplied in the textflow option in the cell. The fitbox will be used as fitbox.  Default: verticalalign=center lastlinedist=descender. This option list will be prepended to the user-specified option list.

The last specification of this option is dominant; earlier specifications for the same row or column will be ignored.
 More precisely, the coordinate system which is in effect when PDF\_fit\_table() is called for placing the first table instance.

Table 5.16 Options for static cell contents in PDF\_add\_table\_cell() and suboptions for the caption option of PDF\_fit\_table()

option	description				
fittextline	(Option list; only relevant for Textlines) Option list for PDF_fit_textline(). This option list will be applied to fit the text supplied with the text parameter into the cell. The lower left corner of the fitbox will be used as the reference point. Options which have not been specified will be replaced with the respective defaults; the current text state is not taken into account.  Default: fitmethod=nofit position=center. This option list is prepended to the user-specified options.¹				
graphics	(Graphics handle) The graphics associated with the handle will be placed in the fitbox.				
image	(Image handle) The image or template associated with the handle will be placed in the fitbox.				
matchbox	(Option list) Option list with matchbox details according to Table 6.4.				
path	(Path handle) The path object within its bounding box will be placed in the fitbox according to the fitpath option.				
pdipage	(Page handle) The imported PDF page associated with the handle will be placed in the fitbox.				
text	(Content string) Text to be placed with PDF_fit_textline() according to the option fittextline. In PDF_add_table_cell() the value of this option can alternatively be provided via the function parameter text.				
textflow	(Textflow handle) The Textflow associated with the handle will be placed in the fitbox. The continuetextflow option controls the behavior for a Textflow handle which is used in multiple cells. The Textflow handle must not be used outside the table.				

<sup>1.</sup> The box size is calculated automatically; any boxsize option in the supplied option list will be ignored.

Table 5.17 Options for interactive cell contents for PDF\_add\_table\_cell() and suboptions for the caption option (only in page scope)

option	description			
annotation- type	(String) Specifies the type of an annotation to be inserted in the table cell according to Table 12.2.			
fieldname	(Hypertext string) Form field name for fieldtype.			
fieldtype	(String) Specifies the type of a form field to be inserted in the table cell according to Table 12.4. Form field groups should be defined outside of tables.			
fitannotation	(Option list) Annotation options for annotationtype according to Table 12.3.			
fitfield	(Option list) Form field options for fieldtype according to Table 12.5.			

C++ Java C# String fit\_table(int table, double llx, double lly, double urx, double ury, String optlist)

Perl PHP string fit\_table(int table, float llx, float lly, float urx, float ury, string optlist)

C const char \*PDF\_fit\_table(PDF \*p,

int table, double llx, double lly, double urx, double ury, const char \*optlist)

Fully or partially place a table on the page.

**table** A valid table handle retrieved with a call to PDF\_add\_table\_cell().

*llx, lly, urx, ury* Coordinates of the lower left and upper right corners of the target rectangle for the table instance (the fitbox) in user coordinates. The corners can also be specified in reverse order.

*optlist* An option list specifying filling details according to Table 5.18. The following options can be used:

- ► General option: *errorpolicy* (see Table 2.1)
- ► Fitting options according to Table 6.1: fitmethod, position, showborder
- General table options:
   blind, colwidthdefault, horshrinklimit, rewind, rowheightdefault, vertshrinklimit
- ► Table contents: header, footer
- ► Table decoration: fill, firstdraw, qstate, stroke
- ► Visualization aids for development and debugging: debugshow, showcells, showgrid
- ► Option for abbreviated structure element tagging according to Table 14.5 (only allowed in *page* scope): *tag*. This option can be used to trigger automatic table tagging (see PDFlib Tutorial for details).

*Returns* A string which specifies the reason for returning from the function:

- \_stop: all rows in the table have been processed.
- ► \_boxfull: there are still rows to be placed, but not enough space is available in the table's fitbox; another call to PDF\_fit\_table() is required for processing the remaining rows.
- ► \_error: an error occurred; call PDF\_get\_errmsg() to obtain details about the problem and set debugshow=true to visualize the problem.
- Any other string: the string supplied to the return option in a call to PDF\_add\_table\_ cell().

The error behavior can be changed with the *errorpolicy* option.

Details

Place the table on the page. The table cells must have been filled with prior calls to <code>PDF\_add\_table\_cell()</code>. If the full table doesn't fit in the fitbox, the first table instance will be placed; more table instances can be placed with subsequent calls to this function depending on the return value. The contents of a table cell will be placed in the following order:

- ► Filling: the areas specified with the *fill* option will be filled in the following order: table, colother, colodd, coleven, col#, collast, rowother, rowodd, roweven, row#, rowlast, header, footer.
- ► Matchbox filling: areas which are defined by a *matchbox* definition.
- ► Contents: the specified cell contents will be placed in the following order: image, graphics, imported PDF page, graphics, path objects, Textflow, Textline, annotations, form fields.
- ► Matchbox ruling: areas which are defined by a *matchbox* definition.
- ▶ Ruling: the lines specified with the *stroke* option will be stroked according to the *linecap* and *linejoin* suboptions of the *stroke* option in the following order: *other*, *horother*, *hor#*, *horlast*, *vertother*, *vert#*, *vertlast*, *frame* (the order of horizontal and vertical lines can be changed with the *firstdraw* option). Cells which span multiple rows or columns will not be intersected by strokes. Similarly, lines will not be stroked around cells with a *matchbox* which specifies border decoration (unless the matchbox uses the inner cell box). The table border lines *verto*, *horo*, *vertN*, *and horN* will be suppressed if *frame* is specified.
- ► Named matchboxes: these can be filled with other elements like annotations, form fields, images, graphics etc. outside of the table functions.

Automatic table tagging: the *tag* option can be used to trigger automatic table tagging (see PDFlib Tutorial).

- *Scope* Generally *page*, *pattern*, *template*, *glyph*; however, if the table contains form fields or annotations the respective scope of those table contents is dominant. For example, a table containing form fields or annotations cannot be placed on a template.
- PDF/UA If automatic table tagging is active the table decoration (ruling and shading) is automatically tagged as Artifact.

Table 5.18 Options for PDF_fit_table()				
option	description			
blind	(Boolean) If true, all calculations will be performed, but no output will be created. The formatting results can be checked with $PDF\_info\_table()$ . Default: false			
caption	(Option list) Create a fit box for a caption relative to the calculated fit box and fill it with various content types. The following option can be supplied (default: no caption):			
	(List of four floats or percentages with absolute or relative coordinates; required) Coordinates of two diagonal box corners in user coordinates. If a value is a percentage or a relative value it indicates the offset from the corresponding corner {11x 11y urx ury} of the table instance. Percentages corresponding to 11x or urx are percentages of the table instance width, percentages corresponding to 11y or ury are percentages of the table instance height. The fitbox is not automatically adjusted to the size of its contents. The specified matchbox will describe the fitbox; this can be used to draw the caption fitbox or to retrieve the matchbox with PDF_info_matchbox().			
	Examples for using the fitbox option:  Fit box at the top of the table instance with a height of 20: fitbox={0r 100% 0r 20r}  Fit box to the right of the table instance with width 20 and offset 20% from the bottom: fitbox={100% 20% 20r 0r}			
	<ul> <li>In addition, the following options are supported:</li> <li>▶ Options for static cell contents according to Table 5.16: fitgraphics, fitimage, fitpath, fitpdipage, fittextflow, fittextfline, graphics, image, matchbox, path, pdipage, text, textflow</li> </ul>			
	Options for interactive cell contents according to Table 5.17 (only in page scope): annotationtype, fieldname, fieldtype, fitannotation, fitfield			
	▶ Option for abbreviated structure element tagging according to Table 14.5: tag. This can be used for inserting a parent element of the caption contents, or a grouping element as container for multiple elements which comprise the caption contents.			
colwidth- default	(Float or keyword; only relevant in the first call to PDF_fit_table() for a particular table) Default width for columns which do not contain any Textline nor Textflow and for which the colwidth option of PDF_add_table_cell() was not specified. The default width can be specified as an absolute value or as a keyword. The value o (zero) is equivalent to the keyword distribute. The following keywords are supported (default: auto):			
	auto Columns with unspecified width which contain only Textline cells will have the width of the text. The remaining width of the fitbox will be distributed among all rows with Textflow or other cells. The table covers the full width of the fitbox.			
	<b>distribute</b> The width of the fitbox will be distributed equally among all columns with unspecified width and which don't contain any Textline. The table covers the full width of the fitbox unless it contains only Textlines.			
	minimum Columns with unspecified width which contain only Textline cells will have the width of the text, i.e. the smallest possible width to hold the text.			
	In order to create columns with minimal width you can supply a small value (e.g. 1). The width of all columns which contain Textline or Textflow cells will be adjusted automatically (see PDFlib Tutorial).			
debugshow	(Boolean) If true, all errors for tables which are too high or too wide, or where the cells get too small are suppressed and logged instead. The resulting table instance is created as a debugging aid although the table is damaged. Default: false			

option	description				
fill	(List of option lists) This option can be used to fill rows or columns with color (the matchbox option can be used to fill single cells with color, see Section 6.2, »Matchboxes«, page 131):				
	area (Keyword) Table area(s) to be filled: col# column number # in the table collast last column coleven all columns with even numbers (according to col in PDF_add_table_cell()) colodd all columns with odd numbers colother all unspecified columns row# row number # in the table rowlast last body row in the table instance roweven all rows with even numbers (according to row in PDF_add_table_cell()) rowodd all rows with odd numbers header all rows in the header group footer all rows in the footer group rowother all unspecified body rows table complete table area (i.e. all rows in the table)  The following graphics appearance options according to Table 7.1 can also be used:				
	fillcolor, shading  Examples:				
	<pre>fill all rows in the table with red: fill = { {area=table fillcolor=red} } fill odd-numbered rows with green and even-numbered rows with red: fill = { {area=rowodd fillcolor=green} {area=roweven fillcolor=red} } Use fillcolor=none to suppress shading for a table area.</pre>				
firstdraw	(Keyword) Specifies the order in which horizontal and vertical lines will be created (default: vertlines)  horlines Horizontal lines will be created first.  vertlines Vertical lines will be created first.				
footer	(Integer) Number of final (footer) rows in the table definition which will be repeated at the bottom of the table instance. Default: o (no footer rows)				
gstate	(Gstate handle) Handle for a graphics state retrieved with PDF_create_gstate(). All table decorations will be subject to the supplied graphics state. The cell contents will not be affected. Default: no gstate (i.e. current settings will be used).				
header	(Integer) Number of initial (header) rows in the table definition which will be repeated at the top of the table instance. Default: o (no header rows)				
horshrinklimit	(Float or percentage) Lower limit for the horizontal shrinking factor which will be used when the table is shrunk to fit in the table's fitbox (if a percentage is supplied) or the absolute difference between the table width and the width of the fitbox (if a float is supplied). Default: 50%				
rewind	(Integer: -1, o, or 1) State of the table is reset to the state before some other call to PDF_fit_table(). Currently the following values are supported (default: o):  Rewind to the state before the first call to PDF_fit_table().  Don't reset the table.  Rewind to the state before the last call to PDF_fit_table() (the one before the current call)				

option	description			
rowheight- default	(Float or keyword; only relevant in the first call to PDF_fit_table() for a particular table) Default height of rows for which the rowheight option of PDF_add_table_cell() was not specified. The default height can be specified as an absolute value or as a keyword. If a float value is specified it is used as default row height unless it is smaller than the textbox height. The value o (zero) is equivalent to the keyword distribute. The following keywords are supported (default: auto):			
	Rows which contain only Textline cells have a height of two times the height of the textbox.  The remaining height of the fitbox is distributed among all rows with Textflow or other cells.  The table covers the full height of the fitbox.			
	distribute The height of the fitbox is distributed equally among all rows with unspecified height. The table covers the full height of the fitbox.			
	minimum Rows with unspecified height which contain only Textline cells have the height of the textbox, i.e. the smallest possible height to hold the text. Use the boxsize or margin options to increase the height of Textline cells.			
	In order to create rows with minimal height you can supply a small positive value (e.g. 1). The height of all rows which contain Textline or Textflow cells will be adjusted automatically (see PDFlib Tutorial).			
showcells	(Boolean) If true, the border of each inner cell box will be stroked using the current graphics state. In page scope and if PDF/A is not active each cell is additionally decorated with an annotation with details describing the cell contents which may be helpful for analyzing table-related problems. Default: false			
showgrid	(Boolean) If true, the vertical and horizontal boundary of all columns and rows are stroked. Default: false			
stroke	(List of option lists) This option can be used to create stroked lines at the cell borders:			
	line (Keyword) Table line(s) to be stroked: vert# vertical line at the right border of column number #; vert0 is the left table border vertfirst first vertical line (equivalent to vert0) vertlast last vertical line vertother all unspecified vertical lines hor# horizontal line at the bottom of row number # in the table; row0 is the top border horfirst first horizontal line in the table instance horother all unspecified horizontal lines horlast last horizontal line in the table instance frame outer border of the table other all unspecified lines			
	The following graphics appearance options according to Table 7.1 can also be used: dasharray, dashphase, linecap, linejoin, linewidth, strokecolor			
	Examples:  stroke all lines with black and linewidth 1: stroke = {line=other}  stroke the outer border lines with linewidth 0.5: stroke = { {line=frame linewidth=0.5} }  stroke the outer border lines with linewidth 0.5, and all other lines with linewidth 0.1:  stroke = { {line=frame linewidth=0.5} {line=other linewidth=0.1} }			
	prinke = / fille=ifame fillemfaru=0.3% /fille=oruer fillemfaru=0.1% }			

## vertshrinklimit

(Float or percentage) The lower limit for the vertical shrinking factor which will be used when the table is shrunk to fit the table's fitbox (if a percentage is supplied) or the absolute difference between the height of the table instance and the height of the fitbox (if a float is supplied). Default: 90%

Use strokecolor=none to suppress stroking for a table area.

C++ Java C# double info table(int table, String keyword)

Perl PHP float info table(int table, string keyword)

C double PDF info table(PDF \*p, int table, const char \*keyword)

Retrieve table information related to the most recently placed table instance.

**table** A valid table handle retrieved with a call to PDF\_add\_table\_cell(). The table handle must already have been used in at least one call to PDF\_fit\_table() since the returned values are meaningful only after placing a table instance on the page.

**keyword** A keyword specifying the requested information:

- ► Keywords for querying the results of object fitting according to Table 6.3: boundingbox, fitscalex, fitscaley, height, objectheight, objectwidth, width, x1, y1, x2, y2, x3, y3, x4, y4
- Additional keywords according to Table 5.19: firstbodyrow, horboxgap, horshrinking, lastbodyrow, returnreason, rowcount, rowsplit, tableheight, tablewidth, vertboxgap, vertshrinking, xvertline#, yhorline#,

Returns The value of some table parameter as requested by *keyword*. This function returns correct geometry information even in blind mode. If the requested keyword produces text, a string index is returned, and the corresponding string must be retrieved with PDF\_ get string().

Scope any except object

Table 5.19 Keywords for PDF\_info\_table()

keyword	description				
firstbodyrow	Number of the first body row in the most recently placed table instance				
horboxgap	Difference between the width of the table instance and the width of the fitbox. If the table had to be shrunk the value will specify the deviation from the width of the fitbox (i.e. a negative value).				
horshrinking	Horizontal shrinking factor as a percentage of the calculated table width. If the table had to be shrunk horizontally the value will specify the shrinking percentage, otherwise it will be 100.				
lastbodyrow	Number of the last body row in the most recently placed table instance				
returnreason	String index for the return reason				
rowcount	Number of rows in the most recently placed table instance (including headers and footers)				
rowsplit	1 if the last row had to be split, o otherwise				
tableheight tablewidth	Width and height of the entire table				
vertboxgap	Difference between the height of the most recently generated table instance and the height of the fitbox. If the table had to be shrunk, the value will specify the deviation from the height of the fitbox (i.e. a negative value).				
vert- shrinking	Vertical shrinking factor as a percentage of the calculated table height. If the table had to be shrunk vertically the value will specify the shrinking percentage, otherwise it will be 100.				
xvertline#	x coordinate of the vertical line with number #. xvertline0 is the left table border.				
yhorline#	y coordinate of the horizontal line with number #. yhorline0 is the top table border.				

C++ Java C# void delete\_table(int table, String optlist)

Perl PHP delete\_table(int table, string optlist)

C void PDF delete table(PDF \*p, int table, const char \*optlist)

Delete a table and all associated data structures.

table A valid table handle retrieved with a call to PDF\_add\_table\_cell().

*optlist* An option list specifying cleanup options according to Table 5.20.

Details Tables which have not been deleted with this function will be deleted automatically at

the end of the enclosing *document* scope.

Scope any

Table 5.20 Option for PDF delete\_table()

option description

**keephandles** (Boolean) If false, all handles supplied to the textflow, image, graphics and pdipage options of PDF\_ add\_table\_cell() will automatically be deleted. Default: false

# 6 Object Fitting and Matchboxes

# 6.1 Object Fitting

PDFlib's fitting algorithm places a rectangular graphical object relative to a point, a horizontal or vertical line, or a rectangle. The fitting algorithm is implemented in several functions:

- PDF\_fit\_textline(), PDF\_info\_textline()
- ► PDF fit image(), PDF info image()
- ► PDF fit graphics(), PDF info graphics()
- ► PDF fit pdi page(), PDF info pdi page()
- PDF\_draw\_path(), PDF\_info\_path()
- ► PDF\_add\_table\_cell() (via option lists for the fitgraphics, fitimage, fitpdipage, fitpath, fittextline options)
- ► PDF fit table()
- ► PDF fill \*block()

Note Since the fitting options for Textflow are slightly different they are not described here, but in Section 5.2, »Multi-Line Text with Textflows«, page 95.

Table 6.1 lists fitting options which can be supplied to the fitting functions. Not all options are available for all functions, and the behavior of some options may slightly change depending on the function; see Table 6.1 for details. The following options form the group of fitting options:

alignchar, boxsize, dpi, fitmethod, margin, matchbox, minfontsize, orientate, position, refpoint, rotate, scale, stamp, showborder, shrinklimit

**Object box.** In all cases the fitting algorithm calculates the smallest enclosing rectangle of the placed object. This rectangle is called the *object box*. It can be modified according to the type of object:

- ► Textlines (PDF\_fit/info\_textline(), single-line text Blocks, table cells): The width is the width of the text string (in horizontal writing mode) or the width of the widest glyph (in vertical writing mode). The default height of the text box is the *capheight* of the selected font. This can be changed with the *boxheight* suboption of the *matchbox* option. Character spacing will not be applied after the last glyph.
- ► Images and templates (PDF\_fit/info\_image(), image Blocks, table cells): the suboption clipping of the matchbox option can be used to define some part of the object as object box. For TIFF and JPEG images with a clipping path the smallest enclosing rectangle with edges parallel to the coordinate axes will be used as object box if the suboption innerbox of the matchbox option is set. If the transform option of PDF\_begin\_template\_ext() has been supplied, the specified transformation is applied to the template.
- ► Graphics (PDF\_fit/info\_graphics()): the suboption clipping of the matchbox option can be used to define some part of the object as object box. The object box is defined by the width and height of the SVG graphics or by forcedwidth and forcedheight. If these values are o the following holds: if fitmethod is different from nofit or the fitbox is not defined, the size of the object box is defined by fallbackwidth and fallbackheight. If fitmethod=nofit and the fitbox is defined, the size of the object box is defined by the fitbox.

- ▶ Imported PDF pages (PDF\_fit/info\_pdi\_page(), PDF Blocks, table cells): the options used in PDF\_open\_pdi\_page() are honored. If cloneboxes=true the visible box is used (i.e. the CropBox if present, else the MediaBox). If the transform option of PDF\_open\_pdi\_page() has been supplied, the specified transformation is applied to the imported page. The suboption clipping of the matchbox option can be used to define some part of the object as object box.
- ► Path objects (PDF\_draw/info\_path(), table cells): the smallest rectangle with edges parallel to the coordinate axes which encloses the path will be used as object box. The object box will only be calculated if the boxsize and position options have values different from zero. The linewidth and miterlimit options will be ignored.
- ► Table instances (PDF\_fit\_table()): the smallest rectangle with edges parallel to the coordinate axes which encloses the table instance will be used as object box.

**Reference point.** The *reference point* is used as an anchor for placing the object box. It is defined as follows:

- ► In PDF\_fit\_\*() and PDF\_draw\_path(): the x and y function parameters;
- ► In PDF\_info\_\*(): the point (o, o); PDF\_info\_path() additionally supports the refpoint option for specifying the reference point.
- ► PDF\_add\_table\_cell(), PDF\_fit\_table(), and PDF\_fill\_\*block(): the lower left corner of the table cell, table instance, or PDFlib Block; PDF\_fill\_\*block() additionally supports the refpoint option for specifying the reference point.

**Fitbox** and reference line segment. The rectangle in which the object box will be placed is called the *fitbox*. It has the reference point (*x*, *y*) as its lower left corner and its size is specified by the two values of the *boxsize* option:

In addition to the definition above the fitbox can be modified as follows:

- ► Textlines: the fitbox can be reduced with the *margin* option;
- ► table cells: the fitbox is defined by the inner cell box, i.e. the cell box as modified by the *margin*\* options;
- ► table instances: the fitbox is defined by the *llx/lly/urx/ury* parameters;
- ► PDFlib Blocks: the fitbox is by default defined by the Block's *Rect* property, but it can be modified with the *refpoint* and/or *boxsize* options.

In the last three cases above the fitbox is always available; otherwise it is only available if the *boxsize* option was specified with two values different from zero.

If <code>boxsize[o]=o</code> the box degenerates to a vertical line. The fitting algorithm will place the object box relative to this line segment. Similarly, if <code>boxsize[i]=o</code> the box will be placed relative to the resulting horizontal line segment. The vertical or horizontal line segment is called the <code>reference line segment</code>.

**Placing the object box.** The object box can be placed in different ways:

► If no fitbox is available the object will be placed relative to the reference point (not for table cells, table instances, and PDFlib Blocks): the lower left corner of the object box will coincide with the reference point. Using the *position* option other points within the object box can be selected. For example, *position=center* places the object

box's center point at the reference point.

The option *scale* will be honored for images, graphics, templates, path objects, and imported PDF pages; the option *dpi* will be honored for images. The *fitmethod* option will be ignored in this case.

Path objects: if *position={o o}* the bounding box will not be calculated and the origin of the path object will coincide with the reference point.

- ► Relative to a reference line segment (not for table cells, table instances, and PDFlib Blocks): this works similarly to placing an object relative to the reference point as described above. In addition, the *position* option also defines a point on the line segment which will serve as reference point.
- ► Relative to the fitbox: The *fitmethod* option specifies whether and how the object box will be forced to fit into the fit box. If *fitmethod=nofit* nothing will be done to restrict the result to the fitbox. Other values of *fitmethod* define details of the fitting algorithm according to Table 6.2.

In this case the options *scale* and *dpi* are ignored, and the options *margin*, *shrinklimit*, and *showborder* are honored.

The lower left corner of the object box will coincide with the lower left corner of the fitbox. Using the *position* option other points within the object box and simultaneously the corresponding point within the fitbox can be selected. For example, *position=center* places the object box's center point at the center point of the fitbox.

Table 6.1 Fitting options for various functions

able 6.1 Fitting options for various functions		
option	description	
align	(List of two floats; only for path objects) The coordinates of a direction vector in user coordinates which defines the rotation of the path object. The x direction of the path object's coordinate system will be aligned with the specified vector. The coordinates must not both be o. The calculated rotation will be added to the rotation defined by the orientate option. Default: {1 0}, i.e. no additional rotation	
alignchar	(Unichar < oxFFFF or keyword; only for Textlines) If the specified character is found in the text, its lower left corner will be aligned at the reference point. For horizontal text with orientate=north or south the first value supplied in the position option defines the position. For horizontal text with orientate=west or east the second value supplied in the position option defines the position.	
	If this option is present the formatted text may exceed beyond the fitbox. This option will be ignored if the specified alignment character is not present in the text. If the specified character cannot be found in the font or encoding, an exception will be thrown if glyphcheck=error. For other values of glyphcheck the alignchar option will silently be ignored if the character is not available.	
	The value o and the keyword none suppress alignment characters. The specified fitmethod will be applied, although the text cannot be placed within the fitbox because of the forced positioning of alignchar. Default: none	
attachment- point	(String; only for path objects) Name of the attachment point. The path object will be placed so that the specified attachment point coincides with the reference point. If fitmethod is different from nofit the object will first be placed in the fitbox according to the specified method. Default: origin of the path object	
blind	(Boolean) If true, no output will be generated, but all calculations will be performed and the formatting results can be checked with the appropriate info function $PDF_info_*()$ . Default: false	

Table 6.1 Fitting options for various functions

option	description	
boxsize	(List of two floats; not for tables) Width and height of the fitbox, relative to which the object (possibly rotated according to the rotate option) will be placed. The lower left corner of the fitbox coincides with the reference point $(x, y)$ . Placing the object is controlled by the position and fitmethod options. If width=0, only the height is considered; If height=0, only the width is considered. In these cases the fitmethod option is ignored and the object will be placed relative to the vertical line from $(x, y)$ to $(x, y)$ +height) (or $(x, y)$ -height) for topdown systems), or the horizontal line from $(x, y)$ to $(x)$ +width, $(x)$ 0, according to the position option.  Default for Blocks: width and height of the Block's Rect property  Default for all other fitting functions: $(x)$ 0 0	
dpi	(List of two floats or keywords; only for images) One or two values specifying the desired image resolution in pixels per inch in horizontal and vertical direction. This option does not change the number of pixels in the image (downsampling). If a single value is supplied it is used for both dimensions. With the value zero the image's internal resolution is used if available, or 72 dpi otherwise. The keyword internal is equivalent to zero. The scaling resulting from this option is relative to the current user coordinate system; if the coordinate system has been scaled the resulting physical resolution is different from the supplied values. The scale option will be applied in addition to the dpi values.  If the fitmethod option has been supplied with one of the keywords auto, meet, slice, or entire, the dpi values specify only the image's aspect ratio, but not its absolute size. Default: internal	
fitmethod	(Keyword) Method used to fit the object into the specified fitbox. See Table 6.2 for supported keywords. Keywords other than nofit are ignored if no fitbox has been specified.  Default: clip for Textflow and tables; meet for path objects and reference option; and nofit otherwise	
margin	(List of floats; only for Textlines) One or two float values describing additional horizontal and vertical reductions of the fitbox. Default: o	
matchbox	(Option list; not for path objects) Option list for creating a matchbox according to Table 6.4	
minfontsize	(Float or percentage; only for Textflow) Minimum allowed font size when text is scaled down to fit into the fitbox with fitmethod=auto when shrinklimit is exceeded. The limit is specified in user coordinates or as a percentage of the height of the fitbox. If the limit is reached the text will be created with the specified minfontsize as fontsize. Default: 0.1%	
orientate	(Keyword or float; not for tables) Specifies the desired orientation of the object relative to the current coordinate system. Default: north.  Arbitrary rotation angles (in degrees) can be specified for path objects, but not other object types. The bounding box of the path object will be calculated after rotating the path object. All functions support the following keywords (corresponding equivalent angles are shown in parentheses):  north upright (o)  east pointing to the right (270)  south upside down (180)  west pointing to the left (90)	

#### option

#### description

#### position

(List of floats or keywords) One or two values specifying the position of the object box relative to the reference point, the reference line segment, or the fitbox. The values specify a position within the object box. This position is defined horizontally as percentage of the box width (first value) and vertically as percentage of the box height (second value). This specified position coincides with the reference point, a point on the reference line segment or a point within the fitbox. Although the values designate percentages, they must be specified without any percent sign. Negative values are allowed. If both values are equal, it is sufficient to specify a single value.

Default: {0 100} for tables, center for the reference option, otherwise {0 0}. Examples:

{0 0} The lower left corner of the object box coincides with the reference point, the start of the reference line segment, or the lower left corner of the fitbox.

{100 100} The upper right corner of the object box coincides with the reference point, the end of the reference line segment, or the upper right corner of the fitbox.

The keywords left, center, right (in x direction) or bottom, center, top (in y direction) can be used as equivalents for the values 0, 50, and 100. If only one keyword has been specified, the corresponding keyword for the other direction will be added. Examples:

{left center} or {0 50} left-aligned {center} or {50 50} centered {right center} or {100 50} right-aligned

Only for Textlines: the keyword auto can be used for the first value in the list. It indicates right if the writing direction of the text is from right to left (e.g. for Arabic and Hebrew text), and left otherwise

#### refpoint

(List of floats; only for PDF\_fill\_\*block() and PDF\_info\_path()) Specifies the reference point in user coordinates for fitting the block contents or path.

Default for PDF\_fill\_\*block(): lower left corner of the rectangle defined by the Block's Rect property
Default for PDF\_info\_path(): {0 0}

#### rotate

(Float; not for tables and path objects) Rotate the coordinate system, using the reference point as center and the specified value as rotation angle in degrees. This results in the fitbox and the object being rotated. The rotation will be reset when the object has been placed. Default: o

Textline in table cells: if the rotate option was specified with a value different from o, the table engine attempts to fit the bounding box of the rotated text into the cell box according to the fitmethod and position options. If fitmethod is different from auto, the cell will be enlarged appropriately if necessary.

#### scale

(List of floats; not for Textlines and Textflow) Scales the object in horizontal and vertical direction by the specified scaling factors (not percentages), using the reference point as center. If both factors are equal it is sufficient to specify a single value. Negative values result in mirroring. The absolute value of this option ignored if the fitmethod option has been supplied with one of the keywords auto, meet, slice, or entire. Default: {1 1}

#### stamp

(Keyword; only for Textlines; will be ignored if boxsize is not specified) This option can be used to create a diagonal stamp of maximal size in the rectangle specified with the boxsize option. More specifically, the text will be placed diagonally in the fitbox. The size of the text box will be chosen so that it covers the fitbox as much as possible while preserving the aspect ratio of the text box (i.e. the text comprising the stamp will be as large as possible). The options fontsize, fitmethod, and position will be ignored. The options orientate=west and =east don't make any sense (only north and south). Supported keywords (default: none):

Ilzur The stamp runs diagonally from the lower left corner to the upper right corner.
 ulzlr The stamp runs diagonally from the upper left corner to the lower right corner.
 none No stamp will be created.

Table 6.1 Fitting options for various functions

option	description
showborder	(Boolean) If true, the border of the fitbox will be stroked using the current graphics state. If a stamp is created, the bounding box of the stamp will also be stroked. This may be useful for development and debugging. Default: false
shrinklimit	(Float or percentage; only for Textlines) The lower limit of the shrinkage factor which will be applied to fit text with fitmethod=auto. Default: 0.75

Table 6.2 Keywords for the fitmethod option of various functions; the illustrations demonstrate the typical effect of each keyword on a Textline, using the same value for the fontsize option in all examples.

#### keyword

#### description

#### auto

This method tries to fit the object box into the fitbox automatically: If the object fits into the fitbox the behavior is identical to the nofit method, i.e. the object is placed without any scaling. If the object is larger than the fitbox the object is proportionally reduced in size as follows:

- ► Textlines: a scaling factor is calculated such that the text can be shrunk horizontally (distorted) to fit into the fitbox. If the calculated factor is smaller than the shrinklimit option, the meet method is applied by reducing the fontsize until the text can be fit or the fontsize 0.001 is reached.
- ► PDF fit\_table(): If the table box is narrower than the fitbox it is enlarged to the fitbox width. Otherwise the behavior is identical to the meet method.
- Other object types: the behavior is identical to the meet method.
   In other words, with fitmethod=auto objects may be reduced in size, but never enlarged.

### clip

Position the object and graphically clip it at the edges of the fitbox.

PDF\_fit\_table(): the calculated table box will be logically clipped at the bottom edge of the fitbox and can be continued in the next fitbox. Logical clipping is similar to PDF\_fit\_textflow(), but not graphical clipping as in PDF\_fit\_image() etc. The table box will be placed inside the fitbox according to the position option.

Kraxi Sys

Kraxi Systems

Kraxi Systems

Kraxi Syster

#### entire

Scale the object box such that it entirely covers the fitbox. Generally this method will distort the object. The position option doesn't have any effect.

Kraxi Systems

PDF\_fit\_table(): similar to clip. If the table box is smaller than the fitbox, the cells of the table box (but not their contents) will be enlarged uniformly until the table box entirely covers the fitbox.

#### meet

Position the object according to the position option, and scale it such that it entirely fits into the fitbox while preserving its aspect ratio. Generally at least two edges of the object box meet the corresponding edges of the fitbox.


Kraxi Systems

PDF fit\_table(): similar to clip. If the table box is smaller than the fit-box, the cells of the table box (but not their contents) are enlarged uniformly until the horizontal or vertical table edge meets the fitbox.

## nofit

Position the object only. The scale option is applied to images and graphics, for images also the dpi option.

PDF\_fit\_table(): The table will be calculated for a virtual fitbox with infinite height. The table box will be placed inside the fitbox according to the position option. The default sizes of columns and rows relate to the specified fitbox height. fitmethod=nofit is recommended to format the table in blind mode.



#### slice

Position the object according to the position option, and scale it such that it entirely covers the fitbox, while preserving the aspect ratio and making sure that at least one dimension of the object is fully contained in the fitbox. Generally parts of the object's other dimension will extend beyond the fitbox, and will therefore be clipped.



PDF fit\_table(): similar to clip. If the table box is smaller than the fitbox the cells of the table box (but not their contents) will be enlarged uniformly until the fitbox is entirely covered by the table box while preserving its aspect ratio. The table box will be placed inside the fitbox according to the position option. The parts of the table box which exceed beyond the fitbox will be clipped graphically at the edges of the fitbox.

**Common keywords for querying the results of object fitting.** The results of object fitting can be queried without actually placing the object on the page. This can be used to make formatting decisions before actually creating page content. In order to query formatting results the fitting options for an object can be supplied to the respective *PDF\_info\_\*()* function. Table 6.3 lists keywords for querying fitting results. The fitting results for *PDF info\_path()* are expressed relative to the reference point.

Table 6.3 Common keywords for querying the results of object fitting with PDF\_info\_image(), PDF\_info\_graphics(), PDF\_info\_path(), PDF\_info\_pdi\_page(), PDF\_info\_table(), PDF\_info\_textline()

keyword	description
boundingbox	Path handle for the object's bounding box
fitscalex, fitscaley	Scaling factors which resulted from fitting the object to a box.
height	Object height in user coordinates
objectheight, objectwidth	Raw size of the object after processing all options relevant for loading or creating the object. This size will be used by the fitting algorithm.
width	Object width in user coordinates
x1, y1, x2, y2, x3, y3, x4, y4	Position of the i-th rectangle corner (i=1, 2, 3, 4) of the object's bounding box in user coordinates according to the supplied options.

## 6.2 Matchboxes

Matchboxes are not defined with a dedicated API function, but with the *matchbox* option in the formatting function call which creates the corresponding element:

- ► Textlines with PDF\_fit\_textline(), PDF\_fill\_textblock() with textflow=false: the match-box describes the bounding box of the text line.
- ► Textflows with PDF\_add/create\_textflow(), PDF\_fit\_textflow(), PDF\_fill\_textblock() with textflow=true: the matchbox describes the bounding box of the generated text output. Matchbox specifications in PDF\_fill\_textblock() cannot be used as start for inline text decorations, but only for creating a matchbox for the whole text.
- ► imported PDF pages with PDF fit\_pdi\_page(), PDF fill\_pdfblock(): the matchbox describes the bounding box of the placed page.
- ► images and templates with PDF\_fit\_image(), PDF\_fill\_imageblock(): the matchbox describes the bounding box of the placed image or template.
- ► graphics with *PDF\_fit\_graphics()*: the matchbox describes the bounding box of the placed graphics.
- ► table cells: PDF\_add\_table\_cell(): the matchbox describes the bounding box of the table cell

Matchboxes are defined with the *matchbox* option of these functions. It expects an option list which supports the following suboptions:

- ► Graphics appearance options according to Table 7.1: borderwidth, dasharray, dashphase, fillcolor, gstate, linecap, linejoin, shading, strokecolor
- ► Matchbox controlling options according to Table 6.4;
- ► Option for abbreviated structure element tagging according to Table 14.5 (only allowed in *page* scope): *tag*

A rectangle defined by a matchbox will be filled if the option(s) *fillcolor* or *shading* are specified. The border of a matchbox will be stroked if the option *strokecolor* is specified and option *bordercolor* has a value > 0.

Details of the rectangle(s) corresponding to a matchbox can be queried with PDF\_info matchbox().

Table 6.4 Suboptions for the matchbox option of various functions

Tuble 6.4 Suboptions for the materiols option of various functions		
option	description	
boxheight	(List with two elements, each being a positive float, a percentage of the fontsize, or a keyword; only for Textline and Textflow) Vertical extent of the text box. Two values can be specified numerically or via keywords for the extent above and below the baseline:  none (no extent), xheight, descender, capheight, ascender, fontsize, leading, textrise  With Textflows the values corresponding to the text at the beginning of the matchbox will be used.  Default: {capheight none}	
boxwidth	(Float or percentage; only for Textflow) Width of the matchbox specified in user coordinates or as a percentage of the width of the fitbox. If this option is supplied, horizontal space of the specified width is inserted between the matchbox option and the next text fragment or the matchbox end specification. This may be useful to reserve space for inserting an image, template, or PDF page in the Textflow. Note that with alignment=justify the box width may be compressed the same way as text (see option shrink-limit). Default: o	

within the image, graphics or page specifying which part should be displayed. The specification deper on the type of object (default: (3% 0% 100% 100%)):  For images the clipping rectangle can be specified in pixels or as a percentage of the width/height.  For graphics the clipping rectangle can be specified in user coordinates or as a percentage of the width height of the graphics' object box.  For PDP pages the clipping rectangle can be specified in default units or as a percentage of the width height of the page's crop box.  Create- Wrapbox  Greate- Wrapbox  Greate- Wrapbox  If true, the rectangle(s) comprising the matchbox will be inserted as wrapareas in the Textflow after they have been calculated. The subsequent lines after the lines containing to matchbox will be wrapped around the rectangle(s). Default: false  doubleadapt  If true the start and end point of the second line will be adapted to the first line. Otherwise the second line will be shorter or longer by the amount of doubleoffset. Default: true  doubleoffset  (Float) if different from o the lines around the border of the inner matchbox rectangle will be doubled the second line has the specified offset from the original line. If the offset is positive the line will be drawn outside the matchbox rectangle, and inside if the offset is negative. Default: o (i.e. single line)  drawleft drawbottom  (Boolean) if true, the corresponding border of the rectangle will be drawn provided that the borderwidth is set to a value greater than o. Default: true  (Boolean) if true, the corresponding border of the matchbox. If true, all other suboptions for the curent matchbox definition will be ignored. Matchboxes in Textflows cannot be nested. The width of a 1 tflow matchbox is defined by the option boxwidth (if specified) and the extent of the text enclosed in to options matchbox definition will be ignored to the provided the activation of the text enclose of the first line. Other will be devared pDF fit textflow. Will return boxfull; the remaining text and the	Table 6.4 Subo	ptions for the matchbox option of various functions
innerbox option has been specified) Coordinates of the lower left and upper right corner of a rectangy within the image, graphics or page specifying which part should be displayed. The specification deper on the type of object (default: (0% of 100% 100%):  For images the clipping rectangle can be specified in pixels or as a percentage of the width/height.  For graphics the clipping rectangle can be specified in user coordinates or as a percentage of the width height of the graphics' object box.  For PDF pages the clipping rectangle can be specified in default units or as a percentage of the width height of the page's crop box.  Create-wrapbox  (Boolean; only for Textflow) If true, the rectangle(s) comprising the matchbox will be inserted as wray areas in the Textflow after they have been calculated. The subsequent lines after the lines containing to matchbox will be wrapped around the rectangle(s). Default: false  doubleadapt If true the start and end point of the second line will be adapted to the first line. Otherwise the second line will be shorter or longer by the amount of doubleoffset. Default: true  doubleoffset  (Float) If different from 0 the lines around the border of the inner matchbox rectangle will be doubled arown outside the matchbox rectangle, and inside if the offset is negative. Default: o (i.e. single line)  drawleft drawbottom drawled the matchbox rectangle, and inside if the offset is negative. Default: o (i.e. single line)  (Boolean; only for Textflow) Specifies the end of the matchbox. If true, all other suboptions for the current matchbox definition will be ignored. Matchboxes in Textflows cannot be nested. The width of at the options matchbox and matchbox end. If the end option has not been specified, the matchbox will end ter the last character in the Textflow.  Exceedimit (Float or percentage; only for Textflow) Upper limit for the part of the matchbox which is allowed to eced beyond the bottom or right edge of the fitbox, specified in user coordinates or as a percentage of the matchb	option	description
areas in the Textflow after they have been calculated. The subsequent lines after the lines containing to matchbox will be wrapped around the rectangle(s). Default: false  doubleadapt	clipping	<ul> <li>innerbox option has been specified) Coordinates of the lower left and upper right corner of a rectangle within the image, graphics or page specifying which part should be displayed. The specification depends on the type of object (default: {0% 0% 100% 100%}):</li> <li>► For images the clipping rectangle can be specified in pixels or as a percentage of the width/height.</li> <li>► For graphics the clipping rectangle can be specified in user coordinates or as a percentage of the width/height of the graphics' object box.</li> <li>► For PDF pages the clipping rectangle can be specified in default units or as a percentage of the width/</li> </ul>
doubleoffset  (Float) If different from o the lines around the border of the inner matchbox rectangle will be doubled The second line has the specified offset from the original line. If the offset is positive the line will be drawn outside the matchbox rectangle, and inside if the offset is negative. Default: o (i.e. single line)  drawleft drawbottom drawight drawtop  end  (Boolean; only for Textflow) Specifies the end of the matchbox. If true, all other suboptions for the current matchbox definition will be ignored. Matchboxes in Textflows cannot be nested. The width of a Titllow matchbox is defined by the option boxwidth (if specified) and the extent of the text enclosed in the options matchbox and matchbox end. If the end option has not been specified, the matchbox will end ter the last character in the Textflow). Upper limit for the part of the matchbox which is allowed to exceed beyond the bottom or right edge of the fitbox, specified in user coordinates or as a percentage of the matchbox height. If the specified limit would be exceeded PDF fit textflow() will return boxfull; the remaining text and the matchbox can be continued in the next fitbox. Default: o, i.e. the matchbox matchbox matchbox defined for the cell; otherwise the full cell box will be used.  TIFF and JPEG images: If true and the image contains a clipping path the bounding box of the clipping path will be used instead of the full image.  Default: false  margin  (Float or percentage) Additional margin for the matchbox rectangle, specified in user coordinates (mube greater than or equal to o) or as a percentage of the rectangle width or height (must be less than 100%). This option will be ignored for an edge for which offset* has been supplied. Default: o  (Name string) Name of the matchbox. If the name has already been assigned to a matchbox, an additional rectangle for this matchbox will be created. This means that a matchbox may consist of more the total conditions.		(Boolean; only for Textflow) If true, the rectangle(s) comprising the matchbox will be inserted as wrap areas in the Textflow after they have been calculated. The subsequent lines after the lines containing the matchbox will be wrapped around the rectangle(s). Default: false
The second line has the specified offset from the original line. If the offset is positive the line will be drawn outside the matchbox rectangle, and inside if the offset is negative. Default: o (i.e. single line)  drawleft drawbottom drawight drawtop  end (Boolean) If true, the corresponding border of the rectangle will be drawn provided that the borderwidth is set to a value greater than o. Default: true  drawtop  end (Boolean; only for Textflow) Specifies the end of the matchbox. If true, all other suboptions for the current matchbox definition will be ignored. Matchboxes in Textflows cannot be nested. The width of a Titlow matchbox is defined by the option boxwidth (if specified) and the extent of the text enclosed in the options matchbox and matchbox end. If the end option has not been specified, the matchbox will end ter the last character in the Textflow.  (Float or percentage; only for Textflow) Upper limit for the part of the matchbox which is allowed to eced beyond the bottom or right edge of the fitbox, specified in user coordinates or as a percentage of the matchbox height. If the specified limit would be exceeded PDF fit textflow() will return boxfull; the remaining text and the matchbox can be continued in the next fitbox. Default: o, i.e. the matchbox micrompletely fit into the box.  Innerbox (Boolean; only for table cells, and TIFF and JPEG images) Table cells: If true, the cell box will be reduced the margins defined for the cell; otherwise the full cell box will be used.  TIFF and JPEG images: If true and the image contains a clipping path the bounding box of the clipping path will be used instead of the full image.  Default: false  margin (Float or percentage) Additional margin for the matchbox rectangle, specified in user coordinates (must be greater than or equal to o) or as a percentage of the rectangle width or height (must be less than 100%). This option will be ignored for an edge for which offset* has been supplied. Default: o	doubleadapt	If true the start and end point of the second line will be adapted to the first line. Otherwise the second line will be shorter or longer by the amount of doubleoffset. Default: true
borderwidth is set to a value greater than o. Default: true  (Boolean; only for Textflow) Specifies the end of the matchbox. If true, all other suboptions for the current matchbox definition will be ignored. Matchboxes in Textflows cannot be nested. The width of a Titflow matchbox is defined by the option boxwidth (if specified) and the extent of the text enclosed in toptions matchbox and matchbox = end. If the end option has not been specified, the matchbox will end ter the last character in the Textflow.  Exceedlimit  (Float or percentage; only for Textflow) Upper limit for the part of the matchbox which is allowed to exceed beyond the bottom or right edge of the fitbox, specified in user coordinates or as a percentage of tomatchbox height. If the specified limit would be exceeded PDF_fit_textflow() will return_boxfull; the remaining text and the matchbox can be continued in the next fitbox. Default: o, i.e. the matchbox miscompletely fit into the box.  Innerbox  (Boolean; only for table cells, and TIFF and JPEG images) Table cells: If true, the cell box will be reduced the margins defined for the cell; otherwise the full cell box will be used.  TIFF and JPEG images: If true and the image contains a clipping path the bounding box of the clipping path will be used instead of the full image.  Default: false  margin  (Float or percentage) Additional margin for the matchbox rectangle, specified in user coordinates (muse be greater than or equal to o) or as a percentage of the rectangle width or height (must be less than 100%). This option will be ignored for an edge for which offset* has been supplied. Default: o  name  (Name string) Name of the matchbox. If the name has already been assigned to a matchbox, an additional rectangle for this matchbox will be created. This means that a matchbox may consist of more the supplied.	doubleoffset	
rent matchbox definition will be ignored. Matchboxes in Textflows cannot be nested. The width of a T tflow matchbox is defined by the option boxwidth (if specified) and the extent of the text enclosed in t options matchbox and matchbox= end. If the end option has not been specified, the matchbox will end ter the last character in the Textflow.  exceedlimit  (Float or percentage; only for Textflow) Upper limit for the part of the matchbox which is allowed to e ceed beyond the bottom or right edge of the fitbox, specified in user coordinates or as a percentage of t matchbox height. If the specified limit would be exceeded PDF fit_textflow() will return_boxfull; ti remaining text and the matchbox can be continued in the next fitbox. Default: o, i.e. the matchbox matchbox matchbox in the box.  innerbox  (Boolean; only for table cells, and TIFF and JPEG images) Table cells: If true, the cell box will be reduced the margins defined for the cell; otherwise the full cell box will be used.  TIFF and JPEG images: If true and the image contains a clipping path the bounding box of the clipping path will be used instead of the full image.  Default: false  margin  (Float or percentage) Additional margin for the matchbox rectangle, specified in user coordinates (muse be greater than or equal to o) or as a percentage of the rectangle width or height (must be less than 100%). This option will be ignored for an edge for which offset* has been supplied. Default: o  name  (Name string) Name of the matchbox. If the name has already been assigned to a matchbox, an addi- tional rectangle for this matchbox will be created. This means that a matchbox may consist of more the	drawbottom drawright	
ceed beyond the bottom or right edge of the fitbox, specified in user coordinates or as a percentage of t matchbox height. If the specified limit would be exceeded PDF fit_textflow() will return_boxfull; the remaining text and the matchbox can be continued in the next fitbox. Default: o, i.e. the matchbox matcompletely fit into the box.  Innerbox  (Boolean; only for table cells, and TIFF and JPEG images) Table cells: If true, the cell box will be reduced the margins defined for the cell; otherwise the full cell box will be used.  TIFF and JPEG images: If true and the image contains a clipping path the bounding box of the clipping path will be used instead of the full image.  Default: false  (Float or percentage) Additional margin for the matchbox rectangle, specified in user coordinates (muse greater than or equal to o) or as a percentage of the rectangle width or height (must be less than 100%). This option will be ignored for an edge for which offset* has been supplied. Default: o  (Name string) Name of the matchbox. If the name has already been assigned to a matchbox, an additional rectangle for this matchbox will be created. This means that a matchbox may consist of more the	end	(Boolean; only for Textflow) Specifies the end of the matchbox. If true, all other suboptions for the current matchbox definition will be ignored. Matchboxes in Textflows cannot be nested. The width of a Textflow matchbox is defined by the option boxwidth (if specified) and the extent of the text enclosed in the options matchbox and matchbox = end. If the end option has not been specified, the matchbox will end after the last character in the Textflow.
the margins defined for the cell; otherwise the full cell box will be used.  TIFF and JPEG images: If true and the image contains a clipping path the bounding box of the clipping path will be used instead of the full image.  Default: false  margin  (Float or percentage) Additional margin for the matchbox rectangle, specified in user coordinates (muse greater than or equal to 0) or as a percentage of the rectangle width or height (must be less than 100%). This option will be ignored for an edge for which offset* has been supplied. Default: o  name  (Name string) Name of the matchbox. If the name has already been assigned to a matchbox, an additional rectangle for this matchbox will be created. This means that a matchbox may consist of more the	exceedlimit	(Float or percentage; only for Textflow) Upper limit for the part of the matchbox which is allowed to exceed beyond the bottom or right edge of the fitbox, specified in user coordinates or as a percentage of the matchbox height. If the specified limit would be exceeded PDF fit_textflow() will return _boxfull; the remaining text and the matchbox can be continued in the next fitbox. Default: o, i.e. the matchbox must completely fit into the box.
be greater than or equal to 0) or as a percentage of the rectangle width or height (must be less than 100%). This option will be ignored for an edge for which offset* has been supplied. Default: 0  name  (Name string) Name of the matchbox. If the name has already been assigned to a matchbox, an additional rectangle for this matchbox will be created. This means that a matchbox may consist of more th	innerbox	TIFF and JPEG images: If true and the image contains a clipping path the bounding box of the clipping path will be used instead of the full image.
tional rectangle for this matchbox will be created. This means that a matchbox may consist of more th	margin	
usematchbox to reference one or more rectangles of a matchbox, e.g. to add an annotation with PDF_	name	create_annotation(). Matchbox names can be used until the end of the current page. The name »*« (as-

Table 6.4 Suboptions for the matchbox option of various functions

. , , , , , , , , , , , , , , , , , , ,		
option	description	
offsetleft offsetbottom offsetright offsettop	(Float or percentage) User-defined offset from the left/right/bottom/top edge of the calculated rectangle and the desired box. The values are specified in user coordinates or as a percentage of the rectangle's width (for offsetleft/offsetright) or height (for offsetbottom/offsettop). Negative values are allowed, and can be used to extend the matchbox. Default of offsetleft/offsetbottom: margin; Default of offsetright/offsettop: -margin	
openrect	(Boolean; only for Textflow and table cells) Textflow: If true and a matchbox rectangle has to be split (e.g. because of a font change or line break), the right border of the first rectangle and the left border of the second rectangle will not be drawn. Table cells: If true and a table row is split to the next table instance the bottom border of the first part and the top border of the second part will not be drawn. Default: false	
round	(Float) Adjacent lines of a matchbox rectangle will be joined with a circular arc with the specified radius and the line segments as tangents. If the specified radius is negative the arc segments will be swept inwards, and the tangents will be perpendicular to the line segments of the box. Default: o (no rounding)	

### C++ Java C# double info matchbox(String boxname, int num, String keyword)

Perl PHP float info\_matchbox(string boxname, int num, string keyword)

C double PDF\_info\_matchbox(PDF \*p, const char \*boxname, int len, int num, const char \*keyword)

Query information about a matchbox on the current page.

**boxname** (Name string) Name of a matchbox which has been created under this name on the current page. It must have been created with the *name* suboption of the *matchbox* option when the matchbox was defined. Alternatively, the name '\*' (asterisk character) can be used to query information about all matchboxes on the page. An empty *boxname* can be used to query information about all matchbox rectangles on the current page.

**len** (C language binding only) Length of *name* in bytes. If len = o a null-terminated string must be provided.

*num* Positive number of a matchbox or rectangle (the first has number 1).

**keyword** A keyword specifying the requested information according to Table 6.5.

Returns The value of some matchbox parameter as requested by keyword. If a matchbox with the specified name or a matchbox rectangle with the specified number does not exist, the return value is -1 (in PHP: o) for the keywords boundingbox, name, and rectangle, and o for all other keywords. If the requested keyword produces text, a string index is returned, and the corresponding string must be retrieved with PDF get string().

Depending on the current scope, the function returns information about the matchboxes on the current page, pattern, template, or glyph description.

Details Named matchboxes within a Textflow can only be queried after calling PDF\_fit\_textflow(). Matchboxes created in blind mode cannot be queried.

Rectangles for the keywords boundingbox, exists, height, name, rectangle, width, x1, y1,...,x4,y4 are selected as follows:

► If *boxname* contains the name of a matchbox: select the *num*-th rectangle of the specified named matchbox on the current page.

- ► If boxname=\*: select the first rectangle of the num-th named matchbox on the current page.
- ► If *boxname* is empty: select the *num*-th rectangle created by a named matchbox on the current page.

Scope any except document and object

Table 6.5 Keywords for PDF\_info\_matchbox()

keyword	description	
boundingbox	Handle of a path object containing the bounding box of the selected rectangle in the current user coordinate system or -1 (in PHP: o) if the specified rectangle doesn't exist. The bounding box is different from the rectangle if the matchbox was rotated.	
count	(The num parameter will be ignored) If boxname contains the name of a matchbox: Number of rectangles for this matchbox If boxname=*: number of matchboxes with at least one rectangle If boxname is empty: total number of rectangles created by named matchboxes	
exists	1 if the selected rectangle exists, 0 otherwise.	
height¹	Height of the selected rectangle in user coordinates	
name	String index for the name of the matchbox for which the selected rectangle was created. The corresponding string can be retrieved via PDF_get_string()	
rectangle	Handle of the path object containing the selected rectangle in user coordinates or -1 (in PHP: o) if the rectangle couldn't be found	
width <sup>1</sup>	Width of the selected rectangle in user coordinates	
x1, y1, , x4, y4 <sup>1</sup>	Position of the i-th corner (i=1, 2, 3, 4) of the selected rectangle in user coordinates. In the coordinate system of the respective fit element (image, text, etc.), $x1$ , $y1$ correspond to the lower left, $x2$ , $y2$ to the lower right, $x3$ , $y3$ to the upper right and $x4$ , $y4$ to the upper left corner.	

<sup>1.</sup> This keyword will be ignored if boxname=\*

# **7** Graphics Functions

Cookbook A full code sample can be found in the Cookbook topic graphics/starter graphics.

## 7.1 Graphics Appearance Options

**Graphics appearance options.** The graphics appearance options in Table 7.1 can be used with the following functions (note that not all functions support all options; see function descriptions for details):

- ► PDF set graphics option()
- ► PDF create gstate() (only flatness, linecap, linejoin, linewidth, miterlimit)
- ► PDF add path point() and PDF draw path()
- ► The fill option of PDF fit table() (only fillcolor, shading) and the stroke option of PDF fit table() (only dasharray, dashphase, linecap, linejoin, linewidth, strokecolor)
- ► The *matchbox* option of various functions

Table 7.1 Graphics appearance options

table f.r. Grapmes appearance options		
option	description	
cliprule	(Keyword) Clipping rule which determines the interior of areas for clipping; see fillrule for possible keywords. Default: value of the fillrule option	
borderwidth	(Float; only for matchboxes) Line width for the rectangle's border. If you set borderwidth to a value greater than o all rectangle borders will be stroked. To prevent the upper, lower, left, or right border from being stroked, set the corresponding drawtop, drawbottom, drawleft, or drawright option to false. Default: o	
dasharray	(List of two non-negative floats or keyword) List of 2-12 alternating values for the lengths of dashes and gaps for stroked paths (measured in the user coordinate system). The array values must not be negative. They will be cyclically reused until the complete path is stroked. The keyword none can be used to create solid lines. Default: none	
dashphase	(Float) Distance into the dash pattern at which to start the dash. Default: o	
fillcolor	(Color) Fill color of the area. Default: generally $\{gray\ 0\}$ (in PDF/A mode: $\{lab\ 0\ 0\ 0\}$ ), but none for tables and matchboxes	
fillrule	<ul> <li>(Keyword) Fill rule which determines the interior of areas for filling and clipping (default: winding):</li> <li>winding         Use the nonzero winding number rule. For simple shapes, the result of filling matches intuitive expectations. For shapes consisting of multiple paths the direction of the paths is relevant.     </li> <li>evenodd         Use the even-odd rule, which yields the same results as winding for simple shapes, but produces different results for more complex shapes, especially self-intersecting paths.     </li> </ul>	
flatness	(Float > 0) A positive number which describes the maximum distance (in device pixels) between a circular	

arc or a curve and an approximation constructed from straight line segments. Default: 1

Table 7.1 Graphics appearance options

Table 7.1 Graph	phics appearance options		
option	description		
gstate	(Gstate handle) Handle for a graphics state retrieved with PDF_create_gstate(). Default: no graphics state (i.e. current settings will be used)		
initgraphics- state	(Boolean; only for PDF_set_graphics_option()) If true all graphics appearance options are initialized with the default values. The current clipping path is not affected. If false the current graphics state values are used. Default: false		
linecap	(Integer or keyword) Shape at the end of a path (default: projecting in PDF_fit_table(), otherwise butt):  butt (Equivalent value: o) Butt end caps: the stroke is squared off at the endpoint of the path.  round (Equivalent value: 1) Round end caps: a semicircular arc with a diameter equal to the line width is drawn around the endpoint and filled in.  projecting (Equivalent value: 2) Projecting square end caps: the stroke extends beyond the end of the line by a distance which is half the line width and is squared off.		
linejoin	(Integer or keyword) Shape at the corners of paths (default: miter):  miter  (Equivalent value: o) Miter joins: the outer edges of the strokes for the two segments are continued until they meet. If the extension projects too far, as determined by the miter limit, a bevel join is used instead.  round  (Equivalent value: 1) Round joins: a circular arc with a diameter equal to the line width is drawn around the point where the segments meet and filled in, producing a rounded corner.  bevel  (Equivalent value: 2) Bevel joins: the two path segments are drawn with butt end caps (see the discussion of linecap), and the resulting notch beyond the ends of the segments is filled in with a triangle.		
linewidth	(Float > 0) Line width. Default: 1		
miterlimit	(Float >= 1) Controls the spike produced by miter joins (default: 10; this corresponds to an angle of roughly 11.5 degrees)  If the linejoin style is set to 0 (miter join), two line segments joining at a small angle will result in a sharp spike. This spike will be replaced by a straight end (i.e. the miter join will be changed to a bevel join) when the ratio of the miter length and the linewidth exceeds the miter limit.  Line width		
shading	(Option list according to Table 8.4; only for matchboxes and tables) Specify a shading for the matchbox's rectangle(s) or table area The following options can be used: antialias, domain, end, endcolor, N, start, startcolor, type		
strokecolor	(Color) Stroke color of the path. Default: generally $\{gray\ 0\}$ (in PDF/A mode: $\{lab\ 0\ 0\ 0\}$ ), but none for tables and matchboxes		

C++ Java C# void set\_graphics\_option(String optlist)

Perl PHP set graphics option(string optlist)

C void PDF\_set\_graphics\_option(PDF \*p, const char \*optlist)

Set one or more graphics appearance options.

*optlist* An option list specifying graphics appearance options according to Table 7.1. The following options can be used:

cliprule, dasharray, dashphase, fillcolor, fillrule, flatness, gstate, initgraphicsstate, linecap, linejoin, linewidth, miterlimit, strokecolor

Details Graphics appearance options set the graphics state for the following groups of functions:

- explicit drawing functions, e.g. PDF\_stroke(), PDF\_fill()
- ▶ implicit drawing functions, e.g. the showborder option of PDF\_fit\_textline(), PDF\_fit\_textline(), PDF\_fit\_textflow()
- ► text output created with simple text output functions if no color has been set with text options, e.g PDF show()

All graphics appearance options are reset to their default values at the beginning of a page, pattern, template, or glyph description, and retain their values until the end of the current *page*, *pattern*, *template*, or *glyph* scope. However, the graphics appearance options can also be reset with the *initgraphicsstate* option.

A subsequent call to *PDF\_setcolor()* overrides the *fillcolor* and/or *strokecolor* values. A subsequent call to *PDF setlinewidth()* overrides the *linewidth* value.

## 7.2 Graphics State

C++ Java C# void setlinewidth(double width)

Perl PHP setlinewidth(float width)

C void PDF\_setlinewidth(PDF \*p, double width)

Set the current line width.

*width* The linewidth in units of the user coordinate system.

This function sets the line width in the graphics state (see PDF set graphics option()) as well as the stroke width in the text state (see PDF set text option()). The width is reset to the default value of 1 at the beginning of each page.

Scope page, pattern, template, glyph

C++ Java C# void save()

Perl PHP save()

C void PDF save(PDF \*p)

Save the current graphics state to a stack.

Details The graphics state contains options that control all types of graphics objects. Saving the graphics state is not required by PDF; it is only necessary if the application wishes to return to some specific graphics state later (e.g. a custom coordinate system) without setting all relevant options explicitly again. The following items are subject to save/restore:

- ► graphics appearance options: clipping path, coordinate system, current point, flatness tolerance, line cap style, dash pattern, line join style, line width, miter limit;
- color options: fill and stroke colors;
- ► graphics options which have been set with explicit graphics states in PDF set astate();
- ► text position and the following text appearance options: charspacing, decorationabove, fakebold, font, fontsize, horizscaling, italicangle, leading, strokewidth, textrendering, textrise, underlineposition, underlinewidth, wordspacing.

Pairs of PDF save() and PDF restore() may be nested. Although the PDF specification doesn't limit the nesting level of save/restore pairs, applications must keep the nesting level below 26 in order to avoid printing problems caused by restrictions in the Post-Script output produced by PDF viewers, and to allow for additional save levels required by PDFlib internally.

Most text options are affected by save/restore; see list above. The following text options are not subject to save/restore: fillrule, kerning, underline, overline, strikeout.

Scope page, pattern, template, glyph; must always be paired with a matching PDF restore() call. PDF save() and PDF restore() calls must be balanced on each page, pattern, template, and glyph description.

C++ Java C# void restore()

Perl PHP restore()

C void PDF restore(PDF \*p)

Restore the most recently saved graphics state from the stack.

Details The corresponding graphics state must have been saved on the same page, pattern, or template.

Scope page, pattern, template, glyph; must always be paired with a matching PDF\_save() call. PDF\_save() and PDF\_restore() calls must be balanced on each page, pattern, template, and glyph description.

C++ Java C# int create\_gstate(String optlist)

Perl PHP int create\_gstate(string optlist)

C int PDF\_create\_gstate(PDF \*p, const char \*optlist)

Create a graphics state object subject to various options.

*optlist* An options list with graphics state options:

- ► Graphics appearance options according to Table 7.1: flatness, linecap, linejoin, linewidth, miterlimit
- Graphics state options according to Table 7.2:
   alphaisshape, blendmode, opacityfill, opacitystroke, overprintfill, overprintmode, overprintstroke, renderingintent, smoothness, softmask, strokeadjust, textknockout

Returns A graphics state handle that can be used in subsequent calls to PDF\_set\_gstate() during the enclosing document scope.

*Details* The option list may contain any number of graphics state options.

Scope any except object

Table 7.2 Options for PDF create qstate()

option	description
alphaisshape	(Boolean) Sources of alpha are treated as shape (true) or opacity (false). Default: false
blendmode	(Keyword; in PDF/X-1/3 and PDF/A-1 only Normal is allowed) Blend mode for transparency operations (default: None): Color, ColorDodge, ColorBurn, Darken, Difference, Exclusion, HardLight, Hue, Lighten, Luminosity, Multiply, None, Normal, Overlay, Saturation, Screen, SoftLight See PDFlib Tutorial for descriptions of these blend modes and examples for their use.
opacityfill	(Float or percentage; in PDF/A-1 and PDF/X-1/3 it must have the value 1) Opacity for fill operations in the range o1. The value o means fully transparent; 1 means fully opaque.
opacitystroke	(Float or percentage; in PDF/A-1 and PDF/X-1/3 it must have the value 1) Opacity for stroke operations in the range o1. The value o means fully transparent; 1 means fully opaque.
overprintfill	(Boolean) Overprint behavior for all non-stroking operations including image placement: if false, painting in any color space erases the corresponding areas of unspecified colorants; if true and the output device supports overprinting, previous markings in other colorants are left unchanged. Default: false

Table 7.2 Options for PDF create gstate()

Table 7.2 Options for	or_treate_gstate()
option	description
overprintmode	(Integer) Overprint behavior of CMYK component values o if overprintfill or overprintstroke is true. The overprint mode affects only text and vector elements, but not images or shadings. Allowed values (default: 0):
	<ul> <li>(Zero) Each color component replaces previously placed marks (»foreground color wins«).</li> </ul>
	A color component of o leaves the corresponding component of previously painted color unchanged (»foreground tint value o is ignored«). In other words, the value zero is treated as unspecified.
	PDF/A-2/3: overprintmode=1 is not allowed if the current color space is ICC-based CMYK and overprintfill or overprintstroke is true.
overprintstroke	(Boolean) Overprint for stroke operations: if false, painting in any color space erases the corresponding areas of unspecified colorants; if true and the output device supports overprinting, previous markings in other colorants are left unchanged. Default: false
renderingintent	(Keyword) Color rendering intent: Auto, AbsoluteColorimetric, RelativeColorimetric, Saturation, Perceptual
smoothness	(Float) Maximum error of a linear interpolation for a shading; must be >= 0 and <= 1
softmask	(Option list or keyword) Current soft mask with mask shape or opacity values for transparent imaging. Supported options and keyword (default: none):
	backdropcolor  (List with one, three, or four floats; only for type=luminosity) Color to be used as the backdrop against which to composite the transparency group template. The color values are interpreted according to the colorspace suboption of the transparency-group option used when creating the transparency group template (e.g. 3 for DeviceRGB). Default: black in the respective colorspace
	none (Keyword) No soft mask at all; this is required to disable soft masks which may be in effect from a previously set graphics state.
	template (Template handle; required) Transparency group template which has been created with PDF_begin_template_ext() and the transparencygroup option. If type= luminosity the template must have been created with the colorspace suboption and a value different from none.
	type (Keyword; required) Method for deriving mask values from the transparency group template:  alpha The template's alpha value defines the mask.  luminosity The template's color is converted to a luminosity value which defines the mask.
strokeadjust	(Boolean) Whether or not to apply automatic stroke adjustment. Default: false
textknockout	(Boolean) With respect to compositing, glyphs in a text object will be treated as separate objects (false) or as a single object (true). Default: true

C++ Java C# void set\_gstate(int gstate)

Perl PHP set\_gstate(int gstate)

C void PDF set qstate(PDF \*p, int qstate)

Activate a graphics state object.

**gstate** A handle for a graphics state object retrieved with PDF create gstate().

Details All options contained in the graphics state object will be set. Graphics state options accumulate when this function is called multiply. Options which are not explicitly set in the graphics state object will keep their current values. All graphics state options will be reset to their default values at the beginning of a page.

# 7.3 Coordinate System Transformations

All transformation functions (PDF\_translate(), PDF\_scale(), PDF\_rotate(), PDF\_align(), PDF skew(), PDF concat(), PDF setmatrix(), and the init graphics state option of PDF set *qraphics option()*) change the coordinate system used for drawing subsequent objects. They do not affect any existing objects on the page.

C++ Java C# void translate(double tx, double ty)

Perl PHP translate(float tx, float ty)

C void PDF\_translate(PDF \*p, double tx, double ty)

Translate the origin of the coordinate system.

tx, ty The new origin of the coordinate system is the point (tx, ty), measured in the old coordinate system.

Scope page, pattern, template, glyph

C++ Java C# void scale(double sx, double sy)

Perl PHP scale(float sx, float sy)

C void PDF\_scale(PDF \*p, double sx, double sy)

Scale the coordinate system.

*sx*, *sy* Scaling factors in *x* and *y* direction.

Details This function scales the coordinate system by sx and sy. It may also be used for achieving a reflection (mirroring) by using a negative scaling factor. One unit in the x direction in the new coordinate system equals sx units in the x direction in the old coordinate system; analogous for y coordinates.

Scope page, pattern, template, glyph

Bindings COM: this function is also available under the name pscale to work around a bug in VB.

C++ Java C# void rotate(double phi)

Perl PHP rotate(float phi)

C void PDF\_rotate(PDF \*p, double phi)

Rotate the coordinate system.

**phi** The rotation angle in degrees.

Details Angles are measured counterclockwise from the positive x axis of the current coordinate system. The new coordinate axes result from rotating the old coordinate axes by phi degrees.

C++ Java C# void align(double dx, double dy)

Perl PHP align(float dx, float dy)

C void PDF align(PDF \*p, double dx, double dy)

Align the coordinate system with a relative vector.

dx, dy Coordinates of a direction vector dx and dy must not both be o.

Details Rotate the coordinate system such that the x axis of the new coordinate system is aligned with the vector (dx, dy), and the y axis is aligned with (-dy, dx). This is equivalent to PDF rotate() with  $phi=180^{\circ}/pi*atan2(dy/dx)$ .

Scope page, pattern, template, glyph

C++ Java C# void skew(double alpha, double beta)

Perl PHP skew(float alpha, float beta)

C void PDF\_skew(PDF \*p, double alpha, double beta)

Skew the coordinate system.

not be odd multiples of 90°.

*alpha*, *beta* Skewing angles in *x* and *y* direction in degrees.

Details Skewing (or shearing) distorts the coordinate system by the given angles in x and y direction. alpha is measured counterclockwise from the positive x axis of the current coordinate system, beta is measured clockwise from the positive y axis. Both angles must

Scope page, pattern, template, glyph

C++ Java C# void concat(double a, double b, double c, double d, double e, double f)

Perl PHP concat(float a, float b, float c, float d, float e, float f)

C void PDF\_concat(PDF \*p, double a, double b, double c, double d, double e, double f)

Apply a transformation matrix to the current coordinate system.

**a**, **b**, **c**, **d**, **e**, **f** Elements of a transformation matrix. The six values make up a matrix in the same way as in PostScript and PDF (see references). In order to avoid degenerate transformations, a\*d must not be equal to b\*c.

Details This function allows for the most general form of transformations. Unless you are familiar with the use of transformation matrices, the use of PDF\_translate(), PDF\_scale(), PDF\_rotate(), and PDF\_skew() is suggested instead of this function. The coordinate system is reset to the default coordinate system (i.e. the current transformation matrix is the identity matrix [1, 0, 0, 1, 0, 0]) at the beginning of each page.

C++ Java C# void setmatrix(double a, double b, double c, double d, double e, double f) Perl PHP setmatrix(float a, float b, float c, float d, float e, float f) C void PDF\_setmatrix(PDF \*p, double a, double b, double c, double d, double e, double f) Explicitly set the current transformation matrix. **a, b, c, d, e, f** See *PDF\_concat()*. Details This function is similar to PDF\_concat(). However, it disposes of the current transformation matrix, and replaces it with the new matrix. Scope page, pattern, template, glyph

### 7.4 Path Construction

Note Make sure to call one of the functions in Section 7.5, "Painting and Clipping", page 149, after using the functions in this section, or the constructed path will have no effect, and subsequent operations may raise an exception.

PDF/UA Vector graphics must be tagged as Artifact or Figure with a call to PDF begin item().

C++ Java C# void moveto(double x, double y)

Perl PHP moveto(float x, float y)

C void PDF\_moveto(PDF \*p, double x, double y)

Set the current point for graphics output.

x, y The coordinates of the new current point.

Details The current point is set to the default value of *undefined* at the beginning of each page.

The current points for graphics and the current text position are maintained separately.

*Scope* page, pattern, template, glyph, path; this function starts path scope.

C++ Java C# void lineto(double x, double y)

Perl PHP lineto(float x, float y)

C void PDF\_lineto(PDF \*p, double x, double y)

Draw a line from the current point to another point.

x, y The coordinates of the second endpoint of the line.

Details This function adds a straight line from the current point to (x, y) to the current path. The current point must be set before using this function. The point (x, y) becomes the new current point.

The line will be centered around the »ideal« line, i.e. half of the linewidth (as determined by the value of the *linewidth* option) will be painted on each side of the line connecting both endpoints. The behavior at the endpoints is determined by the *linecap* option.

Scope path

C++ Java C# void curveto(double x1, double y1, double x2, double y2, double x3, double y3)

Perl PHP curveto(float x1, float y1, float x2, float y2, float x3, float y3)

C void PDF curveto(PDF \*p, double x1, double y1, double x2, double y2, double x3, double y3)

Draw a Bézier curve from the current point, using three more control points.

x1, y1, x2, y2, x3, y3 The coordinates of three control points.

Details A Bézier curve is added to the current path from the current point to  $(x_3, y_3)$ , using  $(x_1, y_1)$  and  $(x_2, y_2)$  as control points. The current point must be set before using this function.

The endpoint of the curve becomes the new current point.

Scope path

C++ Java C# void circle(double x, double y, double r)

Perl PHP circle(float x, float y, float r)

C void PDF circle(PDF \*p, double x, double y, double r)

Draw a circle.

x, y The coordinates of the center of the circle.

r The radius of the circle.

Details This function adds a circle to the current path as a complete subpath. The point (x + r, y)becomes the new current point. The resulting shape will be circular in user coordinates. If the coordinate system has been scaled differently in x and y directions, the resulting curve will be elliptical. The circle is created in counterclockwise direction.

Scope page, pattern, template, glyph, path; this function starts path scope.

Bindings COM: this function is also available under the name pcircle to work around a bug in VB 6.

C++ Java C# void arc(double x, double y, double r, double alpha, double beta)

Perl PHP arc(float x, float y, float r, float alpha, float beta)

C void PDF\_arc(PDF \*p, double x, double y, double r, double alpha, double beta)

Draw a counterclockwise circular arc segment.

x, y The coordinates of the center of the circular arc segment.

r The radius of the circular arc segment. r must be nonnegative.

*alpha*, *beta* The start and end angles of the circular arc segment in degrees.

This function adds a counterclockwise circular arc segment to the current path, extending from alpha to beta degrees. For both PDF arc() and PDF arcn(), angles are measured counterclockwise from the positive x axis of the current coordinate system. If there is a current point an additional straight line is drawn from the current point to the starting point of the arc. The endpoint of the arc becomes the new current point.

The arc segment will be circular in user coordinates. If the coordinate system has been scaled differently in x and y directions the resulting curve will be elliptical.

Scope page, pattern, template, glyph, path; this function starts path scope.

C++ Java C# void arcn(double x, double y, double r, double alpha, double beta)

Perl PHP arcn(float x, float y, float r, float alpha, float beta)

C void PDF arcn(PDF \*p, double x, double y, double r, double alpha, double beta)

Draw a clockwise circular arc segment.

Details Except for the drawing direction, this function behave exactly like PDF arc(). In particular, the angles are still measured *counterclockwise* from the positive *x* axis.

C++ Java C# void circular\_arc(double x1, double y1, double x2, double y2)

Perl PHP circular arc(float x1, float y1, float x2, float y2)

C void PDF circular arc(PDF \*p, double x1, double y1, double x2, double y2)

Draw a circular arc segment defined by three points.

x1, y1 The coordinates of an arbitrary point on the circular arc segment.

**x2, y2** The coordinates of the end point of the circular arc segment.

Details This function adds a circular arc segment to the current path. The arc segment will start at the current point, pass through (x1, y1), and end at (x2, y2). The current point must be set before using this function. The endpoint of the curve becomes the new current point.

The arc segment will be circular in user coordinates. If the coordinate system has been scaled differently in *x* and *y* directions the resulting curve will be elliptical.

Scope path

C++ Java C# void ellipse(double x, double y, double rx, double ry)

Perl PHP ellipse(float x, float y, double rx, double ry)

C void PDF\_ellipse(PDF \*p, double x, double y, double rx, double ry)

Draw an ellipse.

**x**, **y** The coordinates of the center of the ellipse.

rx, ry The x and y radii of the ellipse.

Details This function adds an ellipse to the current path as a complete subpath. The point (x + rx, y) becomes the new current point. The ellipse is created in counterclockwise direction.

Scope page, pattern, template, glyph, path; this function starts path scope.

C++ Java C# void elliptical\_arc(double x, double y, double rx, double ry, String optlist)

Perl PHP elliptical\_arc(float x, float y, double rx, double ry, string optlist)

C void PDF\_elliptical\_arc(PDF \*p, double x, double y, double rx, double ry, const char \*optlist)

Draw an elliptical arc segment from the current point.

**x**, **y** The coordinates of the end point of the elliptical arc segment.

*rx*, *ry* The *x* and *y* radii of the ellipse. At least one of these values must be larger than half the distance between the current point and (*x*, *y*).

**optlist** An option list specifying construction options for the elliptical arc according to Table 7.3.

Details This function adds an elliptical arc segment to the current path. The arc segment will start at the current point and end at (x, y). The current point must be set before using this function. The end point of the arc becomes the new current point. Two of the four possible arc segments represent an arc segment of  $\le 180^\circ$  (the small arc segments), while the other two represent an arc segment of  $\ge 180^\circ$  (the large arc segments).

Scope page, pattern, template, glyph, path; this function starts path scope.

Table 7.3 Options for PDF elliptical arc()

option	description	
clockwise	(Boolean) If true one of the clockwise arc segments will be created; otherwise one of the counterclockwise arc segments will be created. Default: false	
largearc	(Boolean) If true one of the large arc segments will be created; otherwise one of the small arc segments will be created. Default: false	
rectify	(Boolean) If true radii which are too small will be modified so that the elliptical arc can be constructed; otherwise an exception will be thrown. Default: false	
xrotate	(Float) Rotation angle for the ellipse, i.e. the angle of the ellipse x axis relative to the current coordinate system x axis in degrees. The start and end point of the arc segment remain fixed. Default: o	

C++ Java C# void rect(double x, double y, double width, double height)

Perl PHP rect(float x, float y, float width, float height)

C void PDF\_rect(PDF \*p, double x, double y, double width, double height)

Draw a rectangle.

x, y The coordinates of the lower left corner of the rectangle.

width, height The size of the rectangle.

Details

This function adds a rectangle to the current path as a complete subpath. Setting the current point is not required before using this function. The point (x, y) becomes the new current point. The lines are centered around the »ideal« line, i.e. half of the linewidth (as determined by the value of the linewidth option) is painted on each side of the line connecting the respective endpoints. The rectangle is created in counterclockwise orientation. This function implicitly closes the path.

*Scope page, pattern, template, glyph, path;* this function starts *path* scope.

C++ Java C# void closepath()

Perl PHP closepath()

C void PDF closepath(PDF \*p)

Close the current path.

Details This function closes the current subpath, i.e. adds a line from the current point to the starting point of the subpath.

Scope path

### 7.5 Painting and Clipping

Note Most functions in this section clear the path, and leave the current point undefined. Subsequent drawing operations must therefore explicitly set the current point (e.g. using PDF\_moveto()) after one of these functions has been called.

```
C++ Java C# void stroke()
   Perl PHP stroke()
          C void PDF_stroke(PDF *p)
            Stroke the path with the current line width and current stroke color, and clear it.
    Scope path; this function terminates path scope.
C++ Java C# void closepath stroke()
   Perl PHP closepath stroke()
          C void PDF_closepath_stroke(PDF *p)
            Close the path, and stroke it.
   Details This function closes the current subpath (adds a straight line segment from the current
            point to the starting point of the path), and strokes the complete current path with the
            current line width and the current stroke color.
    Scope path; this function terminates path scope.
C++ Java C# void fill()
   Perl PHP fill()
          C void PDF fill(PDF *p)
            Fill the interior of the path with the current fill color.
   Details This function fills the interior of the current path with the current fill color. The interior
            of the path is determined by one of two algorithms (see the fillrule option). Open paths
            are implicitly closed before being filled.
    Scope path; this function terminates path scope.
C++ Java C# void fill stroke()
   Perl PHP fill stroke()
```

Fill and stroke the path with the current fill and stroke color.

*Scope path*; this function terminates *path* scope.

C void PDF fill stroke(PDF \*p)

C++ Java C# void closepath fill stroke() Perl PHP closepath fill stroke() C void PDF\_closepath\_fill\_stroke(PDF \*p) Close the path, fill, and stroke it. Details This function closes the current subpath (adds a straight line segment from the current point to the starting point of the path), and fills and strokes the complete current path. *Scope* path; this function terminates path scope. C++ Java C# void clip() Perl PHP clip() C void PDF\_clip(PDF \*p) Use the current path as clipping path, and terminate the path. Details This function uses the intersection of the current path and the current clipping path as the clipping path for subsequent operations. The clipping path is set to the default value of the page size at the beginning of each page. The clipping path is subject to PDF save()/PDF restore(). It can only be enlarged by means of PDF save()/PDF restore(). The clipping area is determined according to the algorithm selected with the *cliprule* option. Scope path; this function terminates path scope. C++ Java C# void endpath() Perl PHP endpath() C void PDF endpath(PDF \*p) End the current path without filling or stroking it. Details This function doesn't have any visible effect on the page. It generates an invisible path on the page. *Scope path*; this function terminates *path* scope.

### 7.6 Path Objects

C++ Java C# int add\_path\_point(int path, double x, double y, String type, String optlist)

Perl PHP int add\_path\_point(int path, float x, float y, string type, string optlist)

C int PDF\_add\_path\_point(PDF \*p, int path, double x, double y, const char \*type, const char \*optlist)

Add a point or path to a new or existing path object.

path A valid path handle returned by another call to PDF\_add\_path\_point() or -1 (in PHP: o) to create a new path.

**x**, **y** Coordinates of the new current point. If *polar=false* the two numbers designate the cartesian coordinates (x, y) of the point. If *polar=true* the two numbers designate the radius *r* and angle *phi* (in degrees or radians depending on the option *radians*) of the point. This point will become the new current point for *type=circle*, *circular*, *elliptical*, *ellipse*, *move*, *line*, *curve*, *rect*.

type Specifies the type of the point according to Table 7.4.

Table 7.4 Types of points for PDF add\_path\_point()

number 1,4 Types of points for 151, _uuubuint_point()		
type	description	
addpath	Add the path definition specified in the svgpath option as a complete subpath, using $(x, y)$ as origin.	
circle	Add a circle to the path as a complete subpath, using $(x, y)$ as the center and radius for the size. <sup>1</sup>	
circular	Add a circular arc from the current point to $(x, y)$ with the previously defined control point as third circular arc point which is required. If the new point is identical with the current point a circle with diameter between the current point and the control point will be created. <sup>2</sup>	
control	Control point for a Bézier curve or a circular arc. <sup>2</sup>	
curve	Add a Bézier curve from the current point to the new point with the previously defined control points. At least one control point must be provided. If only one control point is available, it will be used as the second control point for the curve, and the first control point will be constructed as the reflection of the second control point at the endpoint of the previous Bézier curve. <sup>2</sup>	
ellipse	Add an ellipse to the path as a complete subpath, using $(x, y)$ as the center and the values in the radius option for the size. The ellipse can be rotated with the xrotate option.	
elliptical	Add an elliptical arc from the current point to $(x, y)$ . The size and orientation of the ellipse are defined by the radius, xrotate, largearc, and clockwise options. If only a single value is provided as radius a circular arc will be created. In this case an appropriate circular arc point will be created automatically. If two values are provided in the radius option a set of Bézier curves will be created. <sup>2</sup>	
line	Add a line segment from the current point to $(x, y)$ . <sup>2</sup>	
move	Start a new subpath. Subpaths will be numbered consecutively (1, 2,). The first subpath starts at the origin.	
pathref	Add a reference to the path specified in the path option as a complete subpath, using $(x, y)$ as origin. Since the path is referenced (and not copied) subsequent changes to path will be reflected when drawing the path.	
rect	Add a rectangle to the path as a complete subpath, using $(x, y)$ as the center of the rectangle and width and height for the size. The corners of the rectangle can be rounded before drawing with the round options. Alternatively, the corners can be rounded with elliptical arcs with the radius option.	

<sup>1.</sup> A new point with type=move and the same coordinates and graphics appearance options is created automatically after the path.

<sup>2.</sup> Graphics appearance options and path operation options are not allowed for these types.

*optlist* An option list specifying path construction options:

- ► Path calculation and naming options for a point according to Table 7.5: name, polar, radians, relative
- ► Path operation options according to Table 7.5: close, fill, round, stroke
- Options for adding path definitions according to Table 7.5:
   path, svapath
- ► Options for constructing path elements according to Table 7.5: clockwise, height, largearc, radius, rectify, width, xrotate
- Graphics appearance options according to Table 7.1 (only for type=addpath, circle, ellipse, move, rect, or pathref): dasharray, dashphase, fillcolor, fillrule, flatness, gstate, linecap, linejoin, linewidth, miterlimit, strokecolor

Returns A path handle which can be used until it is deleted with PDF delete path().

Details A path object serves as a container for vector graphics. The path object can be populated with paths and subpaths incrementally, where new path elements can be created by specifying individual path nodes or by adding path definitions specified via a path handle or an SVG path description. The generated path can later be used with PDF\_draw\_path() and other functions.

A path object can hold any number of paths. Each path in turn may contain one or more subpaths which can be selected for drawing in the *subpaths* option of *PDF\_draw\_path()*. All paths will be closed, filled, stroked, and rounded separately according to the specified options.

An operation with any of the types addpath, circle, ellipse, move, rect, or pathref starts a new subpath. Graphics appearance options and path operation options (e.g. stroke, fill) can only be changed for type=addpath, circle, ellipse, move, rect, or pathref. In this situation a new path within the path object will be started automatically. Shapes of type circle, ellipse, elliptical, and rect are created in counterclockwise direction by default, but this can be changed with the option clockwise.

#### Scope any

Table 7.5 Options for PDF add path\_point()

	· · · - · - · · · · · · · · · · · · · ·
option	description
clockwise	(Boolean; only for type=circle, ellipse, elliptical, rect) If true the shape is created in clockwise direction, otherwise counterclockwise. Default: false
close	(Boolean; only for type=move) If true, the subpath will be closed with a straight line. Default: see foot- note <sup>1</sup>
fill	(Boolean; only for type=move) If true the subpath will be closed and filled. Default: see footnote <sup>1</sup>
height	(Float; only for type=rect; required in this case) Height of the rectangle
largearc	(Boolean; only for type=elliptical) If true one of the large elliptical arc segments will be created; otherwise one of the small elliptical arc segments will be created. Default: false
name	(String) Name of the point. Default: p <i> (e.g. p1) where i is the consecutive number of supplied points.</i>
path	(Path handle; only for type=pathref) The specified path will be added to the current path by reference. The coordinates of the added path refer to the current point as origin. Graphics appearance options and the name option will be ignored.

Table 7.5 Options for PDF\_add\_path\_point()

7.5 - 7	onsyer Por_aua_punt()
option	description
polar	(Boolean) If true, the $(x,y)$ parameters are polar coordinates specifying radius $x$ and angle phi, otherwise Cartesian coordinates specifying $x$ and $y$ values. Default:false
radians	(Boolean) If true, angles for polar coordinates are specified in radians, otherwise in degrees. Default: false
radius	(One or two floats; required for type=circle, ellipse and elliptical; also allowed for type=rect) The first value specifies the radius of the circle or the x radius of the ellipse. The second float value, if present, specifies the y radius of the ellipse. The first value will be used as default for the second value. For type=rect the values specify the x and y radii of the elliptical arcs in the rectangle corners. The elliptical arcs will be created immediately. Default: o
rectify	(Boolean; only for type=ellipse and elliptical) If true radii which are too small will be modified so that the elliptical arc can be constructed; otherwise an exception will be thrown. Default: false
relative	(Boolean) If true, $(x, y)$ are relative to the current point, otherwise to the current origin. Default: see footnote <sup>1</sup>
round	(Float; only for type=move) Adjacent line vertices in the subpath will be rounded in their joining point by a circular arc with the line segments as its tangents and with the specified radius. If the radius is negative the arc will be grooved so that the corners are circularly grooved. If close=true and no line from the last to the first point was explicitly specified, the first line and the closing line will also be rounded. If round=0 no rounding will be done. The circular arcs will be created when the path is drawn. Default: see footnote <sup>1</sup>
stroke	(Boolean; only for type=move) If true the subpath will be stroked. Default: see footnote <sup>1</sup>
svgpath	(String; only for type=addpath) String containing a path description in SVG syntax according to www.w3.org/TR/SVG11/paths.html#PathData. The specified path will be added to the current path. The coordinates of the specified SVG path refer to the current point as origin. Graphics appearance options can be specified for the SVG path. The option rectify is taken into account for the inserted SVG path. If the path stems from an SVG file with a topdown coordinate system it must be mirrored (even if PDFlib operates in topdown mode). This can be achieved with the option scale={1 -1} in PDF_draw_path()
width	(Float; only for type=rect; required in this case) Width of the rectangle
xrotate	(Float; only for type=ellipse and elliptical) Rotation angle for the ellipse in current units (see option radians), i.e. the angle of the ellipse x axis relative to the current coordinate system x axis in degrees. The start and end point of the arc segment remain fixed. This option will be ignored if only a single value was supplied as radius. Default: o

<sup>1.</sup> The default is specified in PDF\_draw\_path(), PDF\_info\_path(), the textpath option of PDF\_fit\_textline(), the wrap option of PDF\_fit\_textflow(), or the fitpath option of PDF\_add\_table\_cell().

C++ Java C# void draw\_path(int path, double x, double y, String optlist)

Perl PHP draw\_path(int path, float x, float y, string optlist)

C void PDF\_draw\_path(PDF \*p, int path, double x, double y, const char \*optlist)

Draw a path object.

path A valid path handle returned by a call to PDF\_add\_path\_point() or another function which returns a path handle (e.g. PDF\_info\_image() with the boundingbox keyword).

**x**, **y** Coordinates of the reference point in user coordinates. The reference point is used by various options, and specifies the position of the origin of the path object in the current user system. This implies a translation of the path object.

If the *boxsize* option is specified, (*x*, *y*) is the lower left corner of the fitbox (see Table 6.1) into which the path object will be fit.

optlist An option list specifying path drawing options:

- ► Fitting options according to Table 6.1: align, attachmentpoint, boxsize, fitmethod, orientate, position, scale
- ► Path operation and subpath selection options according to Table 7.6: clip, close, fill, round, stroke, subpaths
- Options for modifying the bounding box according to Table 7.6: bboxexpand, boundingbox
- Graphics appearance options for the fill and stroke options according to Table 7.1: dasharray, dashphase, fillcolor, flatness, gstate, linecap, linejoin, linewidth, miterlimit, strokecolor
- ► Graphics appearance options according to Table 7.1 for the *clip* option according to Table 7.1: *cliprule*, *fillrule*
- Option for abbreviated structure element tagging according to Table 14.5 (only allowed in page scope): tag

Details The path(s) will be placed at the reference point (x, y) and then be stroked, filled, or used as a clipping path according to the specified options. This function does not modify the current graphics state unless the clip option is used. The appearance and operation options override the default settings, but they do not override any appearance option which may have been specified for a subpath in PDF\_add\_path\_point().

PDF/UA All path objects must be tagged as Artifact or Figure, either with the tag option or with a preceding call to PDF\_begin\_item().

Scope page, pattern, template, glyph

Table 7.6 Path operation options for PDF\_draw\_path() for controlling all subpaths in a path object

option	description
bboxexpand	(List of floats; will be ignored if the boundingbox option is specified) One or two floats which indicate the expansion of the automatically calculated bounding box (the smallest enclosing rectangle of the path object). Default: {0 0}
bounding- box	(Rectangle) A rectangle in the coordinate system of the path object which will be used as bounding box for fitting the path object into the fitbox. Default: the smallest enclosing rectangle of the path object, possibly expanded according to the bboxexpand option
clip	(Boolean) If true the path will be closed and used as clipping path. Default: false
close	(Boolean) If true, each subpath will be closed with a straight line. Default: the value specified when the path was constructed, or false if no value was specified
fill	(Boolean; overrides clip) If true each path will be filled. Default: the value specified when the path was constructed, or false if no value was specified
round	(Float) For each subpath, adjacent line vertices will be rounded in their joining point by a circular arc with the line segments as its tangents and with the specified radius. If the radius is negative the arc will be grooved so that the corners are circular grooved. If close=true and no line from the last to the first point was explicitly specified, the first line and the closing line will also be rounded. If round=0 no rounding will be done. Default: the value specified when the path was constructed, or 0 if no value was specified
stroke	(Boolean; overrides clip) If true the path will be stroked. Default: false
subpaths	(List of integers or single keyword) List with the numbers of subpaths to be drawn; the first subpath has number 1. The keyword all specifies all subpaths. Default: all

#### C++ Java C# double info path(int path, String keyword, String optlist)

Perl PHP float info path(int path, string keyword, string optlist)

#### C double PDF info path(PDF \*p, int path, const char \*keyword, const char \*optlist)

Query the results of drawing a path object without actually drawing it.

**path** A valid path handle returned by a call to PDF\_add\_path\_point() or another function which returns a path handle (e.g. PDF info image() with the boundingbox keyword).

#### **keyword** A keyword specifying the requested information:

- ► Keywords for querying the results of object fitting according to Table 6.3: boundingbox, fitscalex, fitscaley, height, objectheight, objectwidth, width, x1, y1, x2, y2, x3, y3, x4, y4
- ► Additional keywords according to Table 7.7: bboxwidth, bboxheight, numpoints, px, py

#### Table 7.7 Keywords for PDF\_info\_path()

	able for the first of the control of		
keyword	descriptio	description	
bboxwidth, bboxheight	Width and	Width and height of the bounding box for the path	
numpoints	Number o	Number of supplied points. The option subpaths will be ignored.	
рх, ру	The x or y coordinate (in the user coordinate system) of the path point specified in the name option. The option subpaths will be ignored.		
type	Numerical indicator of the type of a point which has been specified with the option name. Path components of type elliptical, circle, and ellipse are already converted to Bézier curves, type rect is converted to lines:		
	0	move	
	1	line	
	2	control	
	3	curve	
	4	circular	

#### optlist An option list specifying path drawing options:

- ► All options of *PDF\_draw\_path()* according to Table 7.6
- ► Additional fitting option according to Table 6.1: refpoint
- ► Additional option according to Table 7.8:name

#### *Returns* The value of some path property as requested by keyword.

Details This function will perform the same calculations as PDF\_add\_path\_point(), but will not create any visible output on the page.

#### Scope any

Table 7.8 Options for PDF\_info\_path()

option	description
name	Name of a path point for the keys px or py. A default name (e.g. p1) can be used even if an explicit name has been specified in PDF_add_path_point().

C++ Java C# void delete\_path(int path)

Perl PHP delete\_path(int path)

C void PDF\_delete\_path(PDF \*p, int path)

Delete a path object.

path A valid path handle returned by a call to PDF add path point() or another function which returns a path handle (e.g. PDF\_info\_image()) with the boundingbox keyword).

Delete the path object and all associated internal data structures. Note that path objects will not automatically be deleted in PDF\_end\_document().

Scope any

## **8 Color Functions**

## 8.1 Setting Color

Cookbook A full code sample with all color spaces can be found in the Cookbook topic color/starter\_color.

Fill and stroke colors can be set with *PDF\_setcolor()* as well as with the options *fillcolor, strokecolor* and others. Using options is recommended because this method is more general. Section 1.1.4, »Color Data Type«, page 13, contains a discussion of color options.

C++ Java C# void setcolor(String fstype, String colorspace, double c1, double c2, double c3, double c4)

Perl PHP setcolor(string fstype, string colorspace, float c1, float c2, float c3, float c4)

C void PDF\_setcolor(PDF \*p,

const char \*fstype, const char \*colorspace, double c1, double c2, double c3, double c4)

Set the current color space and color for the graphics and text state.

**fstype** One of *fill, stroke*, or *fillstroke* to specify that the color is set for filling, stroking, or both.

**colorspace** Specifies the color space to be used for the supplied color values or an RGB color value which is specified by name or hexadecimal values:

- ► First form: one of *gray*, *rgb*, *cmyk*, *spot*, *devicen*, *pattern*, *iccbasedgray*, *iccbasedgray*, *iccbasedgray*, *iccbasedgray*, *iccbasedgray*, *or lab* to specify the color space.
- ► Second form: an RGB color name (e.g. *pink*) or a hash character followed by six hexadecimal digits (e.g. #FFCoCB). The parameters *c1*, *c2*, *c3*, and *c4* are ignored in this case.

c1, c2, c3, c4 Color components for the chosen color space. The interpretation of these values depends on the *colorspace* parameter (see PDFlib Tutorial for a full discussion of color spaces and values):

- ► gray: c1 specifies a gray value;
- ► *rgb: c1, c2, c3* specify red, green, and blue values.
- ► cmyk: c1, c2, c3, c4 specify cyan, magenta, yellow, and black values;
- ► iccbasedgray: c1 specifies a gray value;
- ► iccbasedrgb: c1, c2, c3 specify red, green, and blue values;
- ► iccbasedcmyk: c1, c2, c3, c4 specify cyan, magenta, yellow, and black values;
- ► spot: c1 specifies a spot color handle returned by PDF\_makespotcolor(), and c2 specifies a tint value between 0 and 1;
- devicen: c1 specifies a DeviceN color space handle returned by PDF\_create\_devicen();
  c2, c3, and c4 specify up to three tint values between o and 1. DeviceN colors with N>3 cannot be specified with this function.
- ▶ *lab: c1, c2,* and *c3* specify color values in the CIE L\*a\*b\* color space. *c1* specifies the  $L^*$  (luminance) value in the range o to 100, and *c2, c3* specify the  $a^*$ ,  $b^*$  (chrominance) values in the range -128 to 127.
- ► pattern: c1 specifies a tiling pattern handle returned by PDF\_begin\_pattern\_ext() or a shading pattern handle returned by PDF\_shading\_pattern(). If a tiling pattern has been created with the option painttype=uncolored in PDF begin pattern ext(), the cur-

rent fill or stroke color is applied when the pattern is used for filling or stroking. In this situation the current color space must not be another pattern color space.

Details All color values for the *gray*, *rgb*, and *cmyk* color spaces and the *tint* value for the *spot* color space must be numbers in the inclusive range o–1. Unused parameters should be set to o. More information about color spaces and color values can be found in the PDFlib Tutorial.

The fill and stroke color values for the *gray*, *rgb*, and *cmyk* color spaces are set to a default value of black at the beginning of each page. There are no defaults for spot and pattern colors.

If the *iccbasedgray/rgb/cmyk* color spaces are used, a suitable ICC profile must have been set before using one of the *iccprofilegray/rgb/cmyk* options.

This function is equivalent to PDF\_set\_text\_option() and PDF\_set\_graphics\_option() with the fillcolor and/or strokecolor options. PDF\_setcolor() overrides the values of these options.

Colors in an *iccbased* color space and DeviceN colors with N>3 cannot be specified with this function, but only with color options.

PDF/A colorspace=gray requires an output intent (any type) or the defaultgray option.

colorspace=rgb requires an RGB output intent or the defaultrgb option.

colorspace=cmyk requires a CMYK output intent or the defaultcmyk option.

PDF/X PDF/X-1a: colorspace=rgb, iccbasedgray/rgb/cmyk, and lab are not allowed.

PDF/X-3: Using *iccbasedgray/rgb/cmyk* and *lab* color requires an ICC profile in the output intent (a standard name is not sufficient in this case).

PDF/X-3/4/5p/5pg: *colorspace=gray* requires a grayscale or CMYK device output intent or the *defaultgray* option.

colorspace=rgb requires an RGB output intent or the defaultrgb option colorspace=cmyk requires a CMYK output intent or the defaultcmyk option.

PDF/X-5n: *colorspace=gray* can only be used if the output intent contains the colorant *Black* or the *defaultgray* option has been set.

colorspace=rgb can only be used if the defaultrgb option has been set.
colorspace=cmyk can only be used if the output intent contains all of the colorants
Cyan, Magenta, Yellow and Black or the defaultcmyk option has been set.

PDF/UA Information should not be conveyed by color or contrast alone.

Scope page, pattern (only if painttype=colored), template, glyph (only if the Type 3 font's colorized option is true), document; a pattern color can not be used within its own definition. Setting the color in document scope may be useful for defining spot colors with PDF\_makespotcolor().

### 8.2 ICC Profiles

C++ Java C# int load\_iccprofile(String profilename, String optlist)

Perl PHP int load iccprofile(string profilename, string optlist)

C int PDF\_load\_iccprofile(PDF \*p, const char \*profilename, int len, const char \*optlist)

Search for an ICC profile and prepare it for later use.

profilename (Name string) The name of an ICCProfile resource, or a disk-based or virtual file name.

*len* (C language binding only) Length of *profilename* (in bytes). If *len* = *o* a null-terminated string must be provided.

*optlist* An option list describing aspects of profile handling:

- ► General option: *errorpolicy* (see Table 2.1)
- ► Profile handling options according to Table 8.1: description, embedprofile, metadata, urls, usage

Table 8.1 Options for PDF load iccprofile()

Table on Options yet 12coad_cop.og.ne()		
option	description	
description	(String; only for usage=outputintent and non-standard output conditions) Human-readable description of the ICC profile which will be used along with the output intent.	
embedprofile	(Only relevant for usage=outputintent) Control embedding or attaching of the output intent ICC profile:  PDF/X-1a/3: If true, embed the ICC profile even if a standard output intent for PDF/X-1a/3 has been supplied as profilename. Default: false	
	PDF/X-5n: if true, attach the ICC profile to the document as embedded file stream. Default: true PDF 2.0: If true, embed the ICC profile; otherwise an external reference is created. Default: true PDF/X-4p, PDF/X-5pg: the option is forced to false, i.e. the profile is referenced externally.  All other cases including PDF/X-4 and PDF/X-5g: the option is forced to true, i.e. the profile is embedded.	
metadata	(Option list; ignored for usage=outputintent in PDF/X-4p and PDF/X-5pg/5n) Supply metadata for the profile (see Section 14.2, »XMP Metadata«, page 261)	
urls	(List of one or more strings; only for PDF/X-4p, PDF/X-5pg and PDF/X-5n, and required in these cases except for PDF/X-5n with embedprofile=true) A list of URLs which indicate where a referenced output intent ICC profile can be obtained. Sender and receiver should arrange reasonable URL entries. The strings can freely be chosen, but must contain valid URL syntax.	
usage	(Keyword) Intended use of the ICC profile. Supported keywords (default: iccbased):  iccbased The ICC profile will be used as ICC-based color space for text or graphics, will be applied to an image, used as default color space or as blending color space for a transparency group.  outputintent	
	The ICC profile specifies a PDF/A or PDF/X output intent.	

Returns A profile handle which can be used in subsequent calls to PDF\_load\_image() or for setting profile-related options. If errorpolicy=return the caller must check for a return value of -1 (in PHP: 0) since it signals an error. The returned profile handle can not be reused across multiple PDF documents. Depending on the intended use, the loaded profile

must adhere to certain requirements (see PDFlib Tutorial for details). If the function call fails you can request the reason of the failure with *PDF get errmsq()*.

Details The named profile is searched according to the profile search strategy. Depending on the intended usage ICC profiles must satisfy the conditions listed in the PDFlib Tutorial. The sRGB profile is always available internally and must not be configured.

PDF/A The output intent can be set using this function or by copying an imported document's output intent using PDF\_process\_pdi(). If only device-independent colors are used in the document no output intent is required.

PDF/X The output intent must be set either using this function or by copying an imported document's output intent using PDF process pdi().

PDF/X-1/3: One of the following standard output condition names can be used without embedding the corresponding ICC profile:

```
CGATS TR 001, CGATS TR 002, CGATS TR 003, CGATS TR 005, CGATS TR 006, FOGRA30, FOGRA31, FOGRA32, FOGRA33, FOGRA34, FOGRA35, FOGRA36, FOGRA38, FOGRA39 FOGRA40, FOGRA41, FOGRA42, FOGRA43, FOGRA44, FOGRA45, FOGRA46, FOGRA47, IFRA26, IFRA30, EUROSB104, EUROSB204, JC020103, JC200104, JCN2002, JCW2003
```

PDF/X-4: an output intent profile must be available when generating the PDF and will be embedded.

PDF/X-4/5: a CMYK output intent profile (i.e. loaded with *usage=outputintent*) cannot be used for an ICCBased color space (i.e. loaded with *usage=iccbased*) in the same document. This requirement is mandated by the PDF/X standard, and applies only to CMYK profiles, but not to grayscale or RGB profiles. If you have a requirement to use the same CMYK ICC profile as in the output intent also as ICCBased color (e.g. for tagging an image), you can simply omit the ICC profile since PDF/X implies that the output intent profile will be used anyway.

If one of the standard output intents listed above is to be used with PDF/X-4 or PDF/X-5, the corresponding ICC profile must be configured with the *ICCProfile* resource.

PDF/X-4p/5pg/5n: The profile is not embedded, but a reference to an external profile is created. The profile must be available when generating the PDF, and it must also be available to the PDF consumer when viewing or printing the document.

PDF/X-5n: an n-colorant ICC profile (also called xCLR profile) must be supplied for usage=outputintent. The externally referenced output intent ICC profile can optionally be included in the document as attachment subject to the embedprofile option.

Scope If usage=outputintent the only allowed scope is document; the output intent should be set immediately after PDF\_begin\_document().

If usage=iccbased the following scopes are allowed: document, page, pattern, template, glyph.

### 8.3 Spot Colors

C++ Java C# int makespotcolor(String spotname)

Perl PHP int makespotcolor(string spotname)

C int PDF\_makespotcolor(PDF \*p, const char \*spotname, int reserved)

Find a built-in spot color name, or make a named spot color from the current fill color.

**spotname** The name of a built-in spot color, or an arbitrary name for a custom spot color to be defined. This name is restricted to a maximum of 63 Unicode characters.

The special spot color name All can be used to apply color to all color separations, which may be useful for painting registration marks. The spot color name None produces no visible output on any color separation. The colorant names Cyan, Magenta, Yellow and Black always refer to CMYK process colors.

reserved (C language binding only) Reserved, must be o.

Returns A spot color handle which can be used in subsequent calls to PDF\_setcolor() or the fillcolor and strokecolor options of PDF\_set\_graphics\_option() and other functions. Spot color handles can be reused across all pages, but not across documents.

Details If spotname is known in the internal color tables of PANTONE and HKS colors, and the global spotcolorlookup option is true (which is default), the specified spot color name and corresponding internal Lab alternate color values are used. Otherwise the color values of the current fill color are used to define the appearance of a new spot color.

If *spotname* has already been used in a previous call to *PDF\_makespotcolor()*, the return value is the same as in the earlier call and does not use the current fill color as alternate color.

This function can usually be avoided by supplying options of type *Color* directly. This way definition and use of a spot color can be achieved in a single option list without the need for passing spot color handles (see Table 1.2 for examples).

Table 8.2 lists relevant global options which affect the behavior of this function (see Section 2.3, »Global Options«, page 25).

PDF/X PDF/X-1a: Pantone colors are not supported.

Scope page, pattern, template, glyph, document; the current fill color must not be a spot color, DeviceN color, or pattern if a custom spot color is defined.

Table 8.2 Spot color related global options for PDF\_set\_option()

option	description
preserveold- pantonenames	(Boolean; deprecated) If false, old-style Pantone spot color names with the suffixes CV, CVV, CVU, CVC and CVP are converted to the corresponding new color names, otherwise they are preserved. Default: false
spotcolorlookup	(Boolean) If false, PDFlib does not use its internal database of spot color names. This can be used to provide custom definitions of known spot colors, which may be required as a workaround to match the definitions used by other applications. This feature should be used with care and is not recommended. Default: true

### 8.4 DeviceN Colors

C++ Java C# int create\_devicen(String optlist)

Perl PHP int create devicen(string optlist)

C int PDF\_create\_devicen(PDF \*p, const char \*optlist)

Create a DeviceN color space with an arbitrary number of color components.

optlist Option list specifying DeviceN color creation options

- ► General option: *errorpolicy* (see Table 2.1)
- ► DeviceN options according to Table 8.1: alternate, names, process, subtype, transform

Returns

A DeviceN color space handle which can be used with the *fillcolor* and *strokecolor* options of *PDF\_set\_graphics\_option()* and other functions. The DeviceN color space handle can be used until the end of the enclosing document scope.

By default, this function thrown an exception in case of an error. However, this behavior can be changed to an error return value of -1 (in PHP: o) with the *errorpolicy* option.

PDF/A P

PDF/A-1/2/3: The color space supplied in the *alternate* option must adhere to the following restrictions:

*alternate=devicegray* requires a grayscale, RGB or CMYK output intent or the *defaultgray* option.

alternate=devicergb requires an RGB output intent or the defaultrgb option.

alternate=devicecmyk requires a CMYK output intent or the defaultcmyk option.

PDF/A-2/3: PDF\_makespotcolor() must be called before PDF\_create\_devicen() for all custom spot colors used in the DeviceN color space.

PDF/X

The color space supplied in the *alternate* option must adhere to the following restrictions:

PDF/X-1a: Only *alternate=devicecmyk* or *devicegray* are allowed.

PDF/X-3: *alternate=iccbased* and *lab* require a grayscale, RGB or CMYK output intent. PDF/X-3/4/5: *alternate=devicegray* requires a grayscale or CMYK output intent or the *defaultgray* option.

alternate=devicergb requires an RGB output intent or the defaultrgb option.

alternate=devicecmyk requires a CMYK output intent or the defaultcmyk option.

PDF/X-4 and PDF/X-5g/pg: the colorspace suboption of the process option must match the PDF/X output intent.

PDF/X-4/5: PDF\_makespotcolor() must be called before PDF\_create\_devicen() for all custom spot colors used in the DeviceN color space. In PDF/X-5n spot colors found in the colorant list of the output intent are excluded from this requirement.

PDF/X-5n: The options subtype=nchannel and process are not allowed.

Scope any except object

_	+		
u	DLI	ion	

#### description

#### alternate

(Keyword or option list; restrictions apply to PDF/A and PDF/X; required) Alternate color space for the DeviceN color space. The following keywords can be supplied: devicegray, devicergb, devicecmyk, lab. Alternatively, an option list with the following suboption can be supplied:

iccbased

(Keyword or ICC profile handle) ICC profile specified by a handle or the keyword srgb. The ICC profile must have been loaded with usage=iccbased.

#### names

(List of name strings; required) List containing up to 32 colorant names (PDF 1.4: up to 8 colorant names). All names must be different from each other except None which may appear more than once. The colorant name All is not allowed. The colorant names Cyan, Magenta, Yellow and Black always refer to CMYK process colors.

If subtype=nchannel the colorant name None is not allowed and the names of all spot colors used in the DeviceN color space must be known to PDFlib, i.e. they must be included in the internal spot color database or PDF makespotcolor() must have been called earlier.

#### process

(Option list; PDF 1.6 or above; required if subtype=nchannel and the names option includes one or more process colors; not allowed for PDF/X-5n). Supported suboptions:

colorspace (Keyword; required) Process color space: devicegray, devicergb, or devicecmyk. PDF/X-4 and PDF/X-5q/pq: the color space must match the PDF/X output intent.

#### components

(List of strings; required) Names of all components of the process color space specified in the colorspace suboption. The list of component names must not include the component name None or built-in or custom spot color names. If the names option includes one or more process colors these must match the names supplied here, but the names may differ from the usual names (e.g. Process Cyan may be used instead of Cyan for colorspace=devicecmyk)

#### subtype

(Keyword; PDF 1.6) Preferred treatment of the colorspace (default: devicen):

**devicen** The color space is treated as plain DeviceN color space.

**nchannel** (Not allowed for PDF/X-5n) The color space is treated as NChannel color space. In this case the names option is subject to certain restrictions.

#### transform

(String; required) PostScript code for the transform function of the DeviceN color space. The transform function must convert N tint values in the range o...1 to values in the alternate color space. The number of output values must correspond to the number of components of the alternate color space. Since the Post-Script code must be enclosed with brace characters { and }, and the option list string also requires surrounding brace characters if it contains whitespace, the option value generally is enclosed by two pairs of brace characters.

### 8.5 Shadings and Shading Patterns

C++ Java C# int shading(String type, double x0, double y0, double x1, double y1, double c2, double c3, double c4, String optlist)

Perl PHP int shading(string type, float xo, float yo, float x1, float y1, float c1, float c2, float c3, float c4, string optlist)

C int PDF\_shading(PDF \*p, const char \*type, double x0, double y0, double x1, double y1, double c1, double c2, double c3, double c4, const char \*optlist)

Define a color shading (color gradient) between two or more colors.

*type* The type of the shading; must be *axial* for linear shadings or *radial* for circle-like shadings.

**xo**, **yo** Starting point (for *type=axial*), or center of the starting circle (for *type=radial*).

*x1*, *y1* Ending point (for *type=axial*), or center of the ending circle (for *type=radial*).

c1, c2, c3, c4 Color values of the shading's end color, interpreted in the color space of the shading's start color. If the current fill color space is a spot color space c1 is ignored, and c2 contains the tint value. The parameters c1, c2, c3, and c4 are ignored if the endcolor or stopcolors option is supplied. Also, they cannot be used for shadings in a DeviceN color space with N>4.

*optlist* Option list describing aspects of the shading according to Table 8.4. The following options can be used:

antialias, boundingbox, end, endcolor, extendo, extend1, N, ro, r1, startcolor, stopcolors, type

Returns A shading handle that can be used in subsequent calls to PDF\_shading\_pattern() and PDF\_shfill() during the enclosing document scope.

This function creates a shading between the colors supplied in the *startcolor* and *endcolor* options. If the option *stopcolors* is supplied, a shading is created between all entries in the specified color list. All colors must be from the same color space and must not use pattern color space. If spot colors are used the names of all spot colors must be identical (see PDFlib Tutorial regarding the use of DeviceN color spaces for constructing gradients between different spot colors).

As an alternative to the *startcolor* option the current fill color can be used. As an alternative to the *endcolor* option the values *c1*, *c2*, *c3*, and *c4* can be used. As an alternative to the combination of the *startcolor* and *endcolor* options the option *stopcolors* can be used. In this case at least two colors must be specified.

Scope any except object

Table 8.4 Options for PDF\_shading() and suboptions for the shading graphics appearance option

Tuble 8.4 Opti	ons for PDF_snaaing() and suboptions for the snaaing graphics appearance option
option	description
antialias	(Boolean) Specifies whether to activate antialiasing for the shading. Default: false
boundingbox	(Rectangle) A rectangle defining the shading's bounding box in user coordinates. The bounding box will be applied as a temporary clipping path when the shading is painted (in addition to the current clipping path which may be in effect). This option may be useful to clip the shading without applying PDF_clip(). Default for PDF_shading(): no clipping  Default for the shading graphics appearance option: the matchbox or table cell rectangle
end	(List of 2 floats or percentages; not for PDF_shading()) Coordinates of the ending point (for type=axial) or a point on the ending circle (for type=radial), specified as percentages of the rectangle's width and height or in user coordinate. Default: {100% 100%}
endcolor	(Color; ignored if stopcolors is supplied; one of the options endcolor and stopcolors is required for the shading graphics appearance option) The shading's end color. Default for PDF_shading(): the last color provided in the stopcolors option if specified, otherwise the values supplied in the parameters c1, c2, c3, and c4
extendo	(Boolean) Specifies whether to extend the shading beyond the starting point or circle. Default: false
extend1	(Boolean) Specifies whether to extend the shading beyond the ending point or circle. Default: false
N	(Positive Float) Exponent for the color transition function. Default: 1
ro	(Float; only for type=radial) Radius of the starting circle. Default: o
r1	(Float; only for type=radial) Radius of the ending circle. Default for PDF_shading(): o. Default for the shading graphics appearance option: distance between start and end
start	(List of 2 floats or percentages; not for PDF_shading()) Coordinates of the starting point (type=axial) or the center of the starting circle (type=radial), specified as percentages of the rectangle's width and height or in user coordinates. Default: {0% 0%}
startcolor	(Color; ignored if stopcolors is supplied) The shading's start color. Default: the first color provided in the stopcolors option if specified, otherwise the color specified in the option fillcolor for the matchbox or table cell
stopcolors	(List of pairs; one of the options endcolor and stopcolors is required for the shading graphics appearance option) List of two or more colors for the shading. Each pair contains a float value or a percentage for the position of an intermediate shading color in the inclusive interval o1 and the corresponding color value. All color values must use the same color space. The positions must be sorted in ascending order, but adjacent position values may be identical. If no value for position o is present the first list entry is used; if no value for position 1 is present the last list entry is used. If this option is supplied the options startcolor and endcolor, the parameters c1,,c4 and the current fill color are ignored. Examples: stopcolors={0 red 0.4 magenta 0.75 green 1 black} stopcolors={0% {cmyk 1 0 0 0} 33% {cmyk 0 0.4 0.3 0}} 100% {cmyk 0 0 0.2 0.8}} stopcolors={0% {spotname {PANTONE 123 U} 1} 100% {spotname {PANTONE 123 U} 1}
type	(Keyword) Shading type: axial for a linear shading or radial for a circle-like shading. Default: value of the parameter type if present (only for PDF_shading()), otherwise: axial

C++ Java C# int shading pattern(int shading, String optlist)

Perl PHP int shading pattern(int shading, string optlist)

C int PDF\_shading\_pattern(PDF \*p, int shading, const char \*optlist)

Define a shading pattern using a shading object.

**shading** Shading handle returned by **PDF** shading().

*optlist* Option list describing details of the shading pattern:

- ► Graphics appearance option according to Table 7.1: *qstate*
- ► Transformation option according to Table 9.12: transform

Returns A pattern handle that can be used in subsequent calls to PDF\_setcolor() and for the options fillcolor and strokecolor during the enclosing document scope.

*Details* The following steps are required to apply a shading to an object:

- ► A shading handle must be retrieved using PDF\_shading().
- ► A shading pattern must be defined based on this shading using PDF\_shading\_pattern().
- ► The pattern handle can be supplied to PDF\_setcolor() or the options fillcolor and strokecolor to set the current color to the shading pattern.

Scope any except object

C++ Java C# void shfill(int shading)

Perl PHP shfill(int shading)

C void PDF\_shfill(PDF \*p, int shading)

Fill an area with a shading.

**shading** Shading handle returned by **PDF** shading().

Details

This function allows shadings to be used without involving PDF\_shading\_pattern() and PDF\_setcolor() or the options fillcolor and strokecolor. However, it works only for simple shapes where the geometry of the object to be filled is the same as that of the shading itself. Since the current clip area will be shaded (subject to the extendo and extend1 options of the shading) this function will generally be used in combination with PDF\_clip().

page, pattern (only if painttype=colored), template, glyph (only if the Type 3 font's colorized option is true)

### 8.6 Tiling Patterns

C++ Java C# int begin\_pattern\_ext(double width, double height, string optlist)

Perl PHP int begin\_pattern\_ext(float width, float height, string optlist)

C int PDF\_begin\_pattern\_ext(PDF \*p, double width, double height, const char \*optlist)

Start the definition of a tiling pattern with options.

*width, height* The dimensions of the pattern's bounding box in the pattern coordinate system.

**optlist** Option list describing pattern details:

- ► The following template-specific options according to Table 8.5 can be used: boundingbox, painttype, tilingtype, topdown, xstep, ystep
- ► The following common XObject options according to Table 9.11 can be used (although no XObject is involved): defaultcmyk, defaultqray, defaultrqb, transform

Returns A pattern handle that can be used in subsequent calls to PDF\_setcolor() and for the options fillcolor and strokecolor during the enclosing document scope.

Details This function starts the definition of a tiling pattern. It resets all text, graphics, and color state parameters to their default values. The *transform* option defines the mapping of the pattern coordinate system to the coordinate system of the page, template or glyph description where the pattern is used. All text and graphics operations can be used on a pattern description, but hypertext functions and functions for opening images, PDF pages or graphics must be avoided. Color operations can be used depending on the *painttype* option.

Bindings any except object; this function starts pattern scope, and must always be paired with a matching PDF\_end\_pattern() call.

Table 8.5 Options for PDF\_begin\_pattern\_ext(); some options can also be used with PDF\_begin\_template\_ext().

option	description	
boundingbox	(Rectangle) Coordinates of the left, bottom, right, and top edges of the pattern cell's bounding box. The bounding box can be used to clip the pattern cell or template, or to create white space around the pattern cell or template. Default: {0 0 width height}	
painttype	(Keyword) Indicates whether the pattern contains color specifications on its own or is used as a stencil which will be colored with the current fill or stroke color when the pattern is used for filling or stroking (default: colored):	
	<b>colored</b> The pattern is colored with one or more calls to PDF_setcolor() or the options fillcolor/strokecolor. The pattern description may place images, PDF pages or graphics.	
	uncolored The pattern does not contain any color specification. Instead, the current fill or stroke color will be applied when the pattern is used for filling or stroking. Image masks may be used, but not any images, placed PDF pages or graphics. Before using the pattern, PDF_setcolor() or the options fillcolor/strokecolor must be called to set the current color with a color space which is not based on a pattern.	

Table 8.5 Options for PDF\_begin\_pattern\_ext(); some options can also be used with PDF\_begin\_template\_ext().

- 1					
option	description				
tilingtype	(Keyword) Controls adjustments to the spacing of pattern tiles (default: constantspacing):  constantspacing  Pattern cells will be spaced consistently, i.e. by a multiple of a device pixel. The PDF consumer may need to distort the pattern cell slightly by making small adjustments to xstep, ystep, and the transformation matrix.  nodistortion  The pattern cell will not be distorted, but the spacing between pattern cells may vary by as much as one device pixel, both horizontally and vertically, when the pattern is painted. This				
	achieves the requested spacing on average but not necessarily for each individual pattern cell.  fastertiling  Pattern cells will be spaced consistently as with constanttiling but with additional distortion permitted to enable a more efficient implementation.				
topdown	(Boolean) If true, the origin of the coordinate system at the beginning of the pattern or template definition is assumed in the top left corner of the bounding box and y coordinates increase downwards; otherwise the coordinate system is used directly. Default: false				
xstep	(Float) Horizontal spacing between pattern cells in pattern coordinates. Default: width				
ystep	(Float) Vertical spacing between pattern cells in pattern coordinates. Default: height				

### C++ Java C# void end\_pattern()

Perl PHP end\_pattern()

C void PDF\_end\_pattern(PDF \*p)

Finish the definition of a tiling pattern.

Scope pattern; this function terminates pattern scope, and must always be paired with a matching PDF\_begin\_pattern\_ext() call.

# 9 Image, SVG and Template Functions

### 9.1 Images

Cookbook A full code sample can be found in the Cookbook topic images/starter\_image.

C++ Java C# int load\_image(String imagetype, String filename, String optlist)

Perl PHP int load\_image(string imagetype, string filename, string optlist)

C int PDF\_load\_image(PDF \*p,

const char \*imagetype, const char \*filename, int len, const char \*optlist)

Open a disk-based or virtual image file subject to various options.

*imagetype* The string *auto* instructs PDFlib to automatically detect the image file type (not possible for CCITT and raw images which must always be loaded with the proper image type). Explicitly specifying the image format with one of the strings *bmp, ccitt, gif, jbig2, jpeg, jpeg2000* (PDF 1.5 and above), *png, raw,* or *tiff* offers slight performance advantages. Details of the image formats are discussed in the PDFlib Tutorial.

**filename** (Name string; will be interpreted according to the global *filenamehandling* option, see Table 2.3) Name of the image file to be opened. This must be the name of a diskbased or virtual file; PDFlib will not pull image data from URLs.

If a file with the specified file name cannot be found and *imagetype=auto* PDFlib tries to determine the appropriate file name suffix automatically; it appends all suffixes from the following list (in both lowercase and uppercase) to the specified *filename* and tries to locate a file with that name in the directories specified in the search path:

```
.bmp, .ccitt, .g3, .g4, .fax, .gif, .jbig2, .jp2, .jpg, .jpeg, .jpx, .jp2, .jpf, .j2k, .png, .raw, .tif, .tiff
```

**len** (C language binding only) Length of *filename* (in bytes). If len = o a null-terminated string must be provided.

**optlist** An option list specifying image-related properties according to Table 9.1. The following options can be used:

- ► General options: *errorpolicy* (see Table 2.1) and *hypertextencoding* (see Table 2.3)
- ► Color-related options: colorize, honoriccprofile, iccprofile, invert, renderingintent
- ► Clipping, masking, and transparency options: alphachannelname, clippingpathname, honorclippingpath, ignoremask, mask, masked
- ► Special PDF features for using the image: *createtemplate*, *interpolate*
- ► The following common XObject options can be used (see Table 9.11): associatedfiles, georeference, iconname, layer, metadata, pdfvt, reference
- ► Option for analyzing the image without writing PDF output: *infomode*
- Options for processing the image data: cascadedflate, ignoreorientation, page, passthrough
- Options for CCITT, JBIG2 and raw images according to Table 9.2:
   bitreverse, bpc, components, copyglobals, height, imagehandle, inline, K, width

Returns An image handle (or template handle if createtemplate=true) which can be used in subsequent image-related calls. If errorpolicy=return the caller must check for a return value of -1 (in PHP: o) since it signals an error. The returned image handle can not be reused across multiple PDF documents. If the function call fails you can request the reason of the failure with PDF get\_errmsg().

Details This function opens and analyzes a raster graphics file in one of the supported formats as determined by the *imagetype* parameter, and copies the relevant image data to the output document. This function will not have any visible effect on the output. In order to actually place the imported image somewhere in the generated output document, <code>PDF\_fit\_image()</code> must be used. Opening the same image more than once per generated document is not recommended because the actual image data will be copied to the output document more than once. If the application cannot prevent this situation you can remove redundant image data with the <code>optimize</code> option of <code>PDF\_begin\_document()</code>.

PDFlib opens the image file with the provided *filename*, processes the contents, and closes the file before returning from this call. Although images can be placed multiply within a document with *PDF\_fit\_image()*, the actual image file will not be kept open after this call.

PDF/A Some options are restricted.

Grayscale images require an output intent (any type) or the defaultgray option.

RGB images require an RGB output intent or the defaultrab option.

CMYK images require a CMYK output intent or the defaultcmyk option.

PDF/A-2/3: JPEG 2000 images must satisfy certain conditions; see PDFlib Tutorial for details.

PDF/X Some options are restricted.

PDF/X-1a: RGB images are not allowed.

PDF/X-1a/3: JBIG2 images are not allowed.

PDF/X-3/4/5p/5pg: Grayscale images require a grayscale or CMYK output intent of the *defaultgray* option.

RGB images require an RGB output intent or the defaultrab option

CMYK images require a CMYK output intent or the *defaultcmyk* option.

JPEG 2000 images must satisfy certain conditions; see PDFlib Tutorial for details.

PDF/X-5n: Grayscale images can only be used if the output intent contains the colorant *Black* or the *defaultgray* option has been set.

RGB images can only be used if the defaultrgb option has been set.

CMYK color can only be used if the output intent contains all of the colorants *Cyan*, *Magenta*, *Yellow* and *Black* or the *defaultcmyk* option has been set.

PDF/VT This call may fail if the usestransparency=false option was specified in PDF\_begin\_document(), but the imported image contains transparency nevertheless.

PDF/UA Images should be tagged as Figure or Artifact.

Scope any except object; should be paired with a matching call to PDF close image().

Table 9.1 Options for PDF load image()

Table 9.1 Options for PDF_load_image()					
option	description				
alphachannel- name	(Name string; only for TIFF images; will be ignored if ignoremask=true) Read the alpha channel with the specified name from the image file and apply it as a soft mask to the image. The named channel must be present in the image file. Default: the first alpha channel in the image				
cascadedflate	(Boolean; only for imagetype=jpeg) If true, an additional layer of Flate compression will be applied to the JPEG-compressed image data. This can reduce output file size in certain cases, e.g. for images with large areas of the same color. Note that for most types of image content this option will not decrease file size, and may even result in larger output. Default: false				
clipping- pathname	(String; only for imagetype=tiff and jpeg; will be ignored if honorclippingpath=false) Read the path with the specified name from the image file and use it as clipping path. The named path must be present in the image file. The special name Work Path can be used to address a temporary path created in Photoshop. Default: name of the path which is provided as clipping path in the image file				
colorize	(Spot or DeviceN color handle, or color defining a spot color; spot colors are ignored if the iccprofile option is provided) Colorize the image with a spot or DeviceN color. Colorizing an image with a spot color works only with black and white or grayscale images. Colorizing an image with a spot color reverses the polarity interpretation of the color values, i.e. color value zero results in the maximum amount of spot color. You can compensate this effect with the invert option.  Colorizing an image with a DeviceN color works only with raw images. The number of image components must match the number N of color components in the DeviceN color space. DeviceN color spaces are always subtractive, i.e. color value o results in white.				
create- template	(Boolean) If true, generate a PDF Image XObject embedded in a Form XObject (called template in PDFlib) instead of a plain Image XObject. This can be useful for creating templates for form field icons which consist of an image only. A handle for the generated template is returned. Default: false				
honor- clippingpath	(Boolean; only for imagetype=tiff and jpeg) Read the clipping path from the image file if available, and apply it to the image. Default: true				
honor- iccprofile	(Boolean; only for imagetype=jpeg, jpeg2000, png, and tiff; forced to false if the colorize option is specified) Honor an ICC profile which may be attached to the image, either directly by embedding or indirectly (e.g. via a reference in the Exif marker) and apply it to the image. Default: true				
iccprofile	(ICC handle or keyword) ICC profile which is applied to the image. The keyword srgb selects the sRGB color space. Default: an embedded profile (or equivalent Exif information in the image file) if present in the image and honoriccprofile=true.				
ignoremask	(Boolean; must be set to true in PDF/X-1/3 and PDF/A-1 for images with an internal alpha channel) Ignore transparency information and alpha channels in the image. Default: false				
ignore- orientation	(Boolean; only for imagetype=tiff and jpeg) Ignores any orientation information in the image. This may be useful for compensating incorrect orientation info in the image data. Default: false				
infomode	(Boolean) If true the image is loaded, but no pixel data is written to the output. Image properties can be queried with PDF_info_image(), but the image cannot be placed on a page with PDF_fit_image() or other functions. This option may be useful to check images without any side effects on the PDF output. If false the pixel data is written to the PDF output immediately. Default: false				
interpolate	(Boolean; must be false for PDF/A) Enables image interpolation to improve the appearance on screen and paper. This is useful for bitmap images for glyph descriptions in Type 3 fonts. Default: false				
invert	(Boolean; not for imagetype=jpeg2000 unless mask=true) Invert the image (swap light and dark colors). This can be used as a workaround for images which are interpreted differently by applications. Default: false				

Table 9.1 Options for PDF\_load\_image()

option	description				
mask	(Boolean; only for bitmap images, i.e. one bit per pixel; forces ignoremask=true). Prepare the image fo use as a stencil mask. If the image itself is placed on the page black pixels are painted with the current for color while white pixels are ignored, i.e. the background remains unchanged. If the image is used to mass another base image with the masked option the contents of the base image are shown where the mask black and ignored where the mask is white.				
masked	(Image handle; PDF/A-1 and PDF/X-1/3: only allowed with 1-bit masks; ignored if the image contains an internal alpha channel and ignoremask=false) Handle for a grayscale image which is applied as alpha channel to the current image. Bitmap masks must have been loaded with the mask option.				
page	(Integer; only for imagetype=gif, jbig2, and tiff; must be 1 if used with other formats) Extract the image with the given number from a multi-page image file. The first image has the number 1. The call will fail if the requested page cannot be found in the image file. Default: 1				
passthrough	(Boolean; only for imagetype=tiff or jpeg) Controls handling of image data.  TIFF images (default: true): If true, compressed TIFF image data is directly passed through to the PDF output if possible. Setting this option to false may help in cases where a TIFF image contains damaged or incomplete data.  JPEG images (default: false): If false, PDFlib transcodes JPEG image data for compatibility with Acrobat. If true, JPEG image data is directly copied to the PDF output. This option is ignored for multiscan and certain CMYK JPEG images. Setting this option to true may speed up processing, but certain rare JPEG flavors won't display correctly in Acrobat.				
rendering- intent	(Keyword) Color rendering intent (default: Auto): Auto, AbsoluteColorimetric, RelativeColorimetric, Saturation, Perceptual				

Table 9.2 Options for PDF\_load\_image() with imagetype=ccitt, jbig2 or raw

option	description
bitreverse	(Boolean; only for imagetype=ccitt) If true, do a bitwise reversal of all bytes in the compressed data. Default: false
bpc	(Integer; only for imagetype=raw; required in this case) Number of bits per component; must be 1, 2, 4, 8 or 16 (in PDF 1.4 the value 16 is not allowed)
components	(Integer; only for imagetype=raw; required in this case unless the colorize option is provided) Number of image components (channels); must be 1, 3, or 4. This option is ignored if the colorize option is supplied since the number of components is determined from the color space.

Table 9.2 Options for PDF load image() with imagetype=ccitt, jbig2 or raw

option

description

copyglobals

(Keyword; only for imagetype=jbig2) Specify which global segments in a JBIG2 stream will be copied to the PDF. If the JBIG2 stream doesn't contain any global segments this option will not have any effect (default: current):

all

Copy the global segments for all pages in the JBIG2 stream to the PDF. This should be used if more than one page from the same JBIG2 stream will be imported. The imagehandle option should be used if more pages from the same JBIG2 stream will be imported later.

Copy only the global segments required for the current page (i.e. the page specified in the page option) in the JBIG2 stream to the PDF. This should be used if no more pages from the same JBIG2 stream will be imported.

height

(Integer; only for imagetype=raw and ccitt; required in this case) Image height in pixels.

imagehandle (Image handle; only for imagetype=jbig2) Add a reference to an existing global segment attached to another image created from the same JBIG2 stream which must have been loaded earlier with the copyglobals=all option. It is an error to refer to an image which has been created from a different file than the current JBIG2 stream. The specified image handle must not have been closed. Default: no image handle, i.e. a new PDF object will be created with all required global segments for the current page only

inline

(Boolean; only for imagetype=ccitt, jpeg, and raw; not allowed if one of the options iccprofile or colorize is provided) If true, the image is written directly into the content stream of a page, pattern, template, or glyph description. This option will implicitly call PDF\_fit\_image() and PDF\_close \_image() (see PDFlib Tutorial). Using this option is recommended only for bitmap glyphs of Type 3 fonts, and should not be used in other situations. If this option is supplied PDF close image() must not be called. Default: false

Κ

(Integer; only for imagetype=ccitt) CCITT parameter for compression scheme selection. Default: o

G4 compression

One-dimensional G3 compression (G3-1D) n

Mixed one- and two-dimensional compression (G3, 2-D)

width

(Integer; only for imagetype=raw and ccitt; required in this case) Image width in pixels

### C++ Java C# void close image(int image)

Perl PHP close image(int image)

C void PDF\_close\_image(PDF \*p, int image)

Close an image or template.

image A valid image or template handle retrieved with PDF load image() or PDF begin template ext().

Details This function only affects PDFlib's associated internal image structure. If the image has been opened from file, the actual image file is not affected by this call since it has already been closed at the end of the corresponding PDF load image() call. An image handle cannot be used any more after it has been closed with this function.

any except *object*; must always be paired with a matching call to *PDF load image()* (unless the *inline* option has been used) or or *PDF* begin template ext().

C++ Java C# void fit\_image(int image, double x, double y, String optlist)

Perl PHP fit image(int image, float x, float y, string optlist)

C void PDF fit image(PDF \*p, int image, double x, double y, const char \*optlist)

Place an image or template on the page, subject to various options.

image A valid image or template handle retrieved with PDF\_load\_image() or PDF\_
begin\_template\_ext(). The image must not have been loaded with infomode=true.
Template handles can only be used if their definition has been finalized with PDF\_end\_
template ext()

**x**, **y** The coordinates of the reference point in the user coordinate system where the image or template will be located, subject to various options.

*optlist* An option list specifying image fitting and processing options. The following options are supported:

- ► Fitting options according to Table 6.1: boxsize, blind, dpi, fitmethod, matchbox, orientate, position, rotate, scale, showborder
- ► Options for image processing according to Table 9.3: adjustpage, gstate, ignoreclippingpath, ignoreorientation
- ► Option for abbreviated structure element tagging according to Table 14.5 (only allowed in *page* scope): *tag*

Details The image or template (collectively referred to as an object below) will be placed relative to the reference point (x, y). By default, the lower left corner of the object will be placed at the reference point. However, the orientate, boxsize, position, and fitmethod options can modify this behavior. By default, an image will be scaled according to its resolution value(s). This behavior can be modified with the dpi, scale, and fitmethod options.

PDF/UA All raster images must be tagged as Artifact or Figure, either with the tag option or with a preceding call to PDF begin item().

Scope page, pattern (only if the pattern's painttype is colored or the image is a mask), template, glyph (only if the Type 3 font's colorized option is true, or if the image is a mask); this function can be called an arbitrary number of times on arbitrary pages, as long as the image handle has not been closed with PDF\_close\_image().

Table 9.3 Options for image, graphics, PDF page and template processing with PDF\_fit\_image(), PDF\_fit\_graphics(), PDF\_fit\_pdi\_page(), PDF\_fill\_imageblock(), PDF\_fill\_graphicsblock() and PDF\_fill\_pdfblock()

#### option

#### description

#### adjustpage

(Boolean; only effective in page scope; not allowed if the topdown option has been supplied in PDF\_be-gin\_page\_ext(); not for PDF\_fill\_\*block()) Adjust the dimensions of the current page to the object such that the upper right corner of the page coincides with the upper right corner of the object plus (x, y) with the function parameters x and y. The MediaBox will be adjusted, and all other box entries will be reset to their defaults. With the value o for the position option the following useful cases shall be noted:

x >= 0 and y >= 0

The object is surrounded by a white margin. This margin has thickness y in horizontal direction and thickness x in vertical direction.

x < o and y < o

Horizontal and vertical strips will be cropped from the image.

Default: false

Table 9.3 Options for image, graphics, PDF page and template processing with PDF\_fit\_image(), PDF\_fit\_graphics(), PDF\_fit pdi page(), PDF fill imageblock(), PDF fill graphicsblock() and PDF fill pdfblock()

, , .,	
option	description
gstate	(Gstate handle) Handle for a graphics state retrieved with PDF_create_gstate(). The graphics state affects all graphical elements created with this function. Default: no gstate (i.e. current settings will be used)
ignore- clippingpath	(Boolean; only for TIFF and JPEG images) A clipping path which may be present in the image file will be ignored. Default: false, i.e. the clipping path will be applied
ignore- orientation	(Boolean; only for TIFF and JPEG images) Ignore any orientation information in the image. This may be useful for compensating wrong orientation info. Default: the value of the ignoreorientation option in PDF_load_image()

C++ Java C# double info\_image(int image, String keyword, String optlist)

Perl PHP float info\_image(int image, string keyword, string optlist)

C double PDF\_info\_image(PDF \*p, int image, const char \*keyword, const char \*optlist)

Format an image or template and query metrics and other properties.

image A valid image or template handle retrieved with PDF\_load\_image() or PDF\_
begin template ext().

**keyword** A keyword specifying the requested information:

- ► Keywords for querying the results of object fitting according to Table 6.3: boundingbox, fitscalex, fitscaley, height, objectheight, objectwidth, width, x1, y1, x2, y2, x3, y3, x4, y4
- Additional keywords according to Table 9.4: clippingpath, checkcolorspace, filename, iccprofile, imageheight, imagemask, imagetype, imagewidth, infomode, mirroringx, mirroringy, orientation, resx, resy, strips, transparent, xid

*optlist* The following options are supported:

- ► Options for *PDF\_fit\_image()*. Options which are not relevant for determining the value of the requested keyword are ignored.
- ► Option for switching between underlying image and template: useembeddedimage

Returns The value of some image property as requested by keyword. If the requested property is not available in the image file, the function returns o. If an object handle is requested (e.g. clippingpath) this function returns a handle to the object, or -1 (in PHP: o) if the object is not available. If the requested keyword produces text, a string index is returned, and the corresponding string must be retrieved with PDF get string().

Details This function performs all calculations required for placing the image according to the supplied options, but will not actually create any output on the page. The image reference point is assumed to be {o o}.

### Scope any except object

Table 9.4 Keywords for PDF\_info\_image()

	2 2 2 2 3 40
keyword	description
clippingpath	Path handle of the image's clipping path, or -1 (in PHP: 0) if no clipping path is present
checkcolorspace	1 if the image or template can safely be placed on the current page without risking a color-related violation of PDF/A or PDF/X; o otherwise. This check takes into account the page's default color space which is not checked when loading the image.
filename	String index for the name of the image file (including a searchpath directory if applicable), or -1 for templates
iccprofile	Handle for the ICC profile embedded in the image or -1 (in PHP: 0) if no profile is present
imageheight	Images: height in pixels Templates: user-supplied height, or automatically determined height for the reference option
imagemask	Image handle of the mask associated with the image, or -1 (in PHP: 0) if no mask is attached
imagetype	String index for the type (format) of the image: bmp, ccitt, gif, jbig2, jpeg, jpeg2000, png, raw, tiff for raster images. If the object related to the supplied handle has been created with PDF_begin_template_ext(), the string template will be returned.
imagewidth	Images: width in pixels Templates: user-supplied width, or automatically determined width for the reference option
infomode	1 if the image has been loaded with the infomode option, o otherwise
mirroringx, mirroringy	Horizontal or vertical mirroring of the image (expressed as 1 or -1) according to the supplied options
orientation	Orientation value of the image. For TIFF images containing an orientation tag the value of this tag will be returned; in all other cases 1 will be returned. PDFlib will automatically compensate orientation values different from 1.
resx, resy	Horizontal or vertical resolution of the image. Positive values represent the image resolution in pixels per inch (dpi). The value zero means that the resolution is unknown. Negative values can be used together to determine the aspect ratio of non-square pixels, but don't have any absolute meaning.
strips	Number of image strips (can be different from 1 only for certain multi-strip TIFF images)
transparent	1 if the image contains transparency (alpha channel with > 1 bit), otherwise o. Transparency is assumed to be present if an alpha channel was read from the original image file, or the image has been loaded with the mask option.
xid	(Only for PDF/VT) String index for the GTS_XID entry of the image or template, or -1 if no GTS_XID value has been assigned. The GTS_XID string can be used in the CIP4/Summary/Content/Referenced metadata property for DPM.

Table 9.5 Option for PDF\_info\_image()

,	3 = 3 = 3
option	description
useembedded- image	(Boolean; ignored if createtemplate=false) If true the information of the image embedded in the template will be queried, otherwise the information of the template. If useembeddedimage=true some keywords (e.g. dpi) are relevant only for the original image, but not for the generated template. In particular, the values should not be used for fitting the template created for the image. Default: false

### 9.2 SVG Graphics

Cookbook A full code sample can be found in the Cookbook topic graphics/starter svg.

C++ Java C# int load\_graphics(String type, String filename, String optlist)

Perl PHP int load graphics(string type, string filename, string optlist)

C int PDF\_load\_graphics(PDF \*p, const char \*type, const char \*filename, int len, const char \*optlist)

Open a disk-based or virtual vector graphics file subject to various options.

**type** Type of vector graphics file. The keyword *auto* automatically determines the file type. It is equivalent to *svg* which specifies SVG graphics.

**filename** (Name string; will be interpreted according to the global *filenamehandling* global option, see Table 2.3) Name of the graphics file to be opened. This must be the name of a disk-based or virtual file; PDFlib will not pull graphics from URLs.

If a file with the specified file name cannot be found PDFlib will try to determine the appropriate file name suffix automatically; it will append all suffixes from the following list (in both lowercase and uppercase) to the specified *filename* and try to locate a file with that name in the directories specified in the searchpath:

.svg, .svgz

**len** (C language binding only) Length of *filename* (in bytes). If len = o a null-terminated string must be provided.

*optlist* An option list specifying graphics-related properties. The following options can be used:

- ► General options: *errorpolicy* (see Table 2.1) and *hypertextencoding* (see Table 2.3)
- Font-related options according to Table 9.6:
   defaultfontfamily, defaultfontoptions, fallbackfontfamily, fallbackfontoptions
- ► Size options according to Table 9.6: fallbackheight, fallbackwidth, forcedheight, forcedwidth
- ► Image-related option according to Table 9.6: defaultimageoptions, fallbackimage
- ► Other SVG processing options according to Table 9.6: errorconditions, lang
- ► Special PDF features according to Table 9.6: devicencolors, templateoptions

Returns A graphics handle which can be used in subsequent graphics-related calls. If errorpolicy=
return the caller must check for a return value of -1 (in PHP: 0) since it signals an error.

The returned graphics handle can be reused across multiple PDF documents. If the function call fails you can request the reason of the failure with PDF get errmsg().

Details This function opens and analyzes a vector graphics file in one of the supported formats as determined by the *type* parameter. The graphics data will be stored in memory until the graphic is closed with <code>PDF\_close\_graphics()</code> or at the end of the PDFlib object's lifetime. This function does not have any visible effect on the PDF output. In order to actually place the imported graphics somewhere in the generated document, <code>PDF\_fit\_graphics()</code> must be used. Opening the same graphics more than once per generated document is not recommended because the graphics data will be copied to the output document multiply.

PDFlib opens the graphics file with the provided *filename*, processes the contents, and closes the file before returning from this call.

Font embedding (especially relevant for PDF/A, PDF/X, and PDF/UA): font outline files for all fonts used in the graphics (or suitable default fonts) must be configured. This can be facilitated with the *enumeratefonts* option (see Section 2.3, »Global Options«, page 25).

PDF/A All required fonts must be embedded. If colors are specified as device-gray, device-rgb, or device-cmyk these are subject to the PDF/A color space requirements (see PDF\_set\_color()).

PDF/A-1: graphics with transparency are not allowed.

PDF/A-2a/3a: if the graphics contain text with PUA characters, the *tag* option with the *ActualText* suboption must be provided.

PDF/X All required fonts must be embedded. If colors are specified as device-gray, device-rgb, or device-cmyk these are subject to the PDF/X color space requirements (see PDF\_set\_color()).

PDF/X-1a: this function must not be called.

PDF/X-3: graphics with transparency are not allowed.

PDF/VT This call may fail if the usestransparency=false option was specified in PDF\_begin\_document(), but the imported graphics contains transparency nevertheless.

PDF/UA Graphics should be tagged as Figure or Artifact. All required fonts must be embedded (see above). If the graphics contain text with PUA characters, the tag option with the ActualText suboption must be provided.

Scope any; object scope is not allowed if templateoptions is specified

Table 9.6 Options for PDF load graphics()

option	description			
defaultfont- family	(Name string) Name of the font family which is used if a font for some text in the graphics file is either not specified or not available. Default: Arial Unicode MS if available, otherwise Helvetica			
defaultfont- options	(Option list) Font loading options according to Table 4.2. When a font is required for text in a graphics file and this font has not already been loaded earlier, the options specified here are supplied to PDF_load_font(). Default: {subsetting embedding skipembedding={latincore standardcjk}}			
defaultimage- options	(Option list) Image loading options according to Table 9.1. When an embedded or external image is processed, the options specified here are supplied to PDF_load_image(). Default: { }			
devicencolors	(List of DeviceN color handles) Supply handles to DeviceN color spaces for use in the loaded SVG graphics. The specified DeviceN color spaces are applied to device-nchannel colors in the SVG graphics according to the number of colorants.			

lable 9.6 Option	ons for PDF_	_load_graphics()		
option	description			
error- conditions	(Option list) List of conditions which trigger an error (default: empty):  attributes (List of strings) An error occurs if one of the specified SVG attributes is present, but is not supported in PDFlib (see PDFlib Tutorial for a list of unsupported attributes). By default, unsupported attributes are ignored.			
	elements (List of strings) An error occurs if one of the specified SVG elements is present, but is not supported in PDFlib (see PDFlib Tutorial for a list of unsupported elements). By default, unsupported elements are ignored.			
	references	(List of keywords) An error occurs if one of the following types of reference cannot be resolved or executed (by default all types except image are silently ignored and a warning is emitted):  image reference to an image or graphics file; see option fallbackimage for default behavior  internal internal reference to an SVG element  external reference to files other than image or graphics  fontfamily reference to a font family  font reference to a full font name specified via font family, weight and style		
fallback- fontfamily	(Name string) Name of the font family which is used to create a fallback font for each font, in addition to the fallback fonts which may have been specified in the graphics file. Default: empty			
fallback- fontoptions	(Option list) Options which will be applied to the fallback fonts created via the fallbackfontfamily option. The following options according to Table 4.3, page 69, can be used: fontsize, forcechars, textrise. Default: empty			
fallback- height	(Float; ignored if forcedheight is supplied) Height of the SVG graphics (in user coordinates) for the fitting process. Default: height provided in the SVG viewBox attribute if present, otherwise 1000			
fallback- image	(Option list) Specify how to visualize the space reserved for the fitbox of a graphics or image element if the element is not available. If this option is supplied without any suboptions a gray semi-transparent checkerboard is painted (default: no fallback display)			
	fillcolor	(sRGB Color or keyword) Color used to fill the area with a checkerboard pattern (if gridsize > 0) where half of the squares are painted with the specified color and the other half of the squares is transparent, or color used to fill the area with solid color if gridsize=0. The keyword none means that the area will not be filled. Default: LightGrey		
	gridsize	(Float or percentage) Width of a square in the checkerboard pattern in default coordinates or as a percentage of the width of the fitbox. Percentages are rounded so that an integer number of squares fits into the area. gridsize=0 means that the area is filled with solid color instead of a checkerboard pattern. Default: 10		
	image	(Image or template handle) Image or template which will be placed with fitmethod=entire into the fitbox. Default: no image or template		
	opacity	(Float in the range 01 or percentage) Opacity of the checkerboard squares or the interior of the area. Default: 0.5		
	strokecolor	(sRGB color or keyword) Color used to stroke the border area and a cross inside the area. The keyword none means that the border and cross is not stroked. Default: Red		
fallback- width		ored if forcedwidth is supplied) Width of the SVG graphics (in user coordinates) for the fitting efault: width provided in the SVG viewBox attribute if present, otherwise 1000		
forcedheight	(Float) The height of the SVG graphics (if present) is ignored and the specified value in the default coordinate system is applied instead. Default: height of the graphics			
forcedwidth	(Float) The width of the SVG graphics (if present) is ignored and the specified value in the default coordinate system is applied instead. Default: width of the graphics			
lang	(String) Natural language for the graphics file which can be used e.g. in an SVG switch element. The format of the language specification is identical to the lang option of PDF_begin_document() (see Table 3.3). Default: the language identifier found in the LANG environment variable.			

Table 9.6 Options for PDF load graphics()

_	+	i - 10	
u	DLI	ion	

description

#### templateoptions

(Option list) Create a template (PDF Form XObject) according to the supplied option list. This option is recommended if the graphics will be placed more than once, or if specific template features are required (e.g. for PDF/VT). The supplied option list (which may be empty) is used for PDF begin template ext(). The following common XObject options can be used (see Table 9.11): associatedfiles, iconname, layer, metadata, pdfvt, transparencygroup.

Width and height of the template are determined based on the size of the graphics. The template is written to the PDF output in PDF close graphics() or at the end of the document (the latter only if PDF fit graphics() was called at least once for this graphics file).

#### C++ Java C# void close graphics(int graphics)

Perl PHP close graphics(int graphics)

C void PDF close graphics(PDF \*p, int graphics)

Close vector graphics.

**graphics** A valid graphics handle retrieved with PDF load graphics().

Details PDFlib's associated internal graphics structure will be deleted. If the templateoptions option was specified in PDF\_load\_graphics() the corresponding PDF template will be created before closing the graphic. If the graphic has been opened from file, the actual graphics file is not affected by this call since it has already been closed at the end of the corresponding PDF load graphics() call. A graphics handle cannot be used any more after it has been closed with this function.

#### Scope

any; object scope is not allowed if templateoptions was specified in the corresponding call to PDF load graphics() and the graphics was placed at least once; must always be paired with a matching call to PDF load graphics().

C++ Java C# void fit graphics(int graphics, double x, double y, String optlist)

Perl PHP fit graphics(int graphics, float x, float y, string optlist)

C void PDF\_fit\_graphics(PDF \*p, int graphics, double x, double y, const char \*optlist)

Place vector graphics on a content stream, subject to various options.

**graphics** A valid graphics handle retrieved with PDF load graphics().

**x**, **y** The coordinates of the reference point in the user coordinate system where the graphic will be placed.

optlist An option list specifying graphics fitting and processing options. The following options are supported:

- ► Fitting options according to Table 6.1: boxsize, fitmethod, matchbox, orientate, position, refpoint, rotate, scale, showborder
- ► Options for graphics processing according to Table 9.3: adjustpage, gstate
- ► Option for processing interactive links in the graphics according to Table 9.7: convertlinks
- ▶ Option for abbreviated structure element tagging according to Table 14.5 (only allowed in page scope): tag

Details The graphics will be placed relative to the reference point (x, y). By default, the lower left corner of the object will be placed at the reference point. However, the *orientate*, *boxsize*, *position*, and *fitmethod* options can modify this behavior. By default, a graphic will be scaled according to its internally specified size. This behavior can be modified with the *scale* and *fitmethod* options.

It is recommended to use <code>PDF\_info\_graphics()</code> with the <code>fittingpossible</code> keyword before calling <code>PDF\_fit\_graphics()</code> to check whether <code>PDF\_fit\_graphics()</code> will succeed (and avoid an exception in case of a failure).

*PDF/UA* Graphics containing vector graphics or raster images must be tagged as *Figure* or *Artifact*.

Scope page, pattern (only if the pattern's painttype is 1), template, glyph (only if the Type 3 font's colorized option is true); this function can be called an arbitrary number of times on arbitrary pages as long as the graphics handle has not been closed with PDF\_close\_graphics().

Table 9.7 Additional option for PDF fit graphics()

### option

### description

### convertlinks

(Boolean) If true, interactive links in the graphics file are converted to interactive Link annotations in PDF. Regardless of this setting links are not created in the following situations (default: true):

- ► this function is called in a scope other than page
- ► the templateoptions option was supplied in PDF load\_graphics()
- ► Tagged PDF mode: the currently active structure item is an Artifact;
- ► PDF/X: the link annotation is located inside the BleedBox (or TrimBox/ArtBox if no BleedBox is present).

### C++ Java C# double info\_graphics(int graphics, String keyword, String optlist)

Perl PHP float info graphics(int graphics, string keyword, string optlist)

C double PDF info graphics(PDF \*p, int graphics, const char \*keyword, const char \*optlist)

Format vector graphics and query metrics and other properties.

**graphics** A valid graphics or template handle retrieved with PDF load graphics().

**keyword** A keyword specifying the requested information:

- ► Keywords for querying the results of object fitting according to Table 6.3: boundingbox, fitscalex, fitscaley, height, objectheight, objectwidth, width, x1, y1, x2, y2, x3, y3, x4, y4
- Additional keywords according to Table 9.8: description, filename, fittingpossible, graphicswidth, graphicsheight, istemplate, metadata, title, type, xid

**optlist** An option list specifying options for *PDF\_fit\_graphics()*. Options which are not relevant for determining the value of the requested keyword will be ignored.

Returns

The value of some graphics property as requested by *keyword*. If a geometrical property is requested outside of a page, this function returns -1 (in PHP: o). If an object handle is requested this function returns a handle to the object, or -1 (in PHP: o) if the object is not available. If the requested keyword produces text, a string index is returned, and the corresponding string must be retrieved with *PDF\_get\_string()*.

Details This function performs all calculations required for placing the graphics according to the supplied options, but will not actually create any output on the page. The graphics reference point is assumed to be {o o}.

Scope any

Table 9.8 Keywords for PDF\_info\_graphics()

, ,	2
keyword	description
description	String index for the contents of the desc element of the outermost svg element if present, or of the outermost g element if present, or -1 otherwise. The string may contain markup.
filename	String index for the name of the graphics file (including a searchpath directory if applicable)
fittingpossible	Check whether the graphics could be placed with PDF_fit_graphics() in the current context. The value 1 is returned if the graphics can be placed. The value 0 is returned if fitting fails (i.e. PDF_fit_graphics()) would throw an exception) for one of the following reasons:  An internal problem in the graphics file.
	► A conflict with current standards requirements (e.g. transparency not allowed, font must be embedded but no font file available)
	If o is returned the nature of the problem can be queried with PDF_get_errmsg(). Since the result is valid only for the current context this check should be applied immediately before attempting to place a page.
graphicswidth, graphicsheight	Width and height of the graphic in the default coordinate system according to the information in the graphics file. If no values are available in the graphics file, o will be returned.
istemplate	1 if the templateoptions option has been supplied, o otherwise
metadata	String index for the contents of the metadata element of the outermost svg element, or -1 if this element is not present. The string may contain markup.
title	String index for the contents of the title element of the outermost svg element if present, or of the outermost g element if present, or -1 otherwise. The string may contain markup.
type	String index for the type (format) of the graphics: always svg
xid	(Only for PDF/VT) String index for the GTS_XID entry of the template created for graphic, or -1 if no template was created or no GTS_XID value has been assigned to the template. The GTS_XID string can be used in the CIP4/Summary/Content/Referenced metadata property for DPM.

# 9.3 Templates

Note We use the term "template" as a synonym for PDF Form XObjects. The template functions described in this section are unrelated to variable data processing with PDFlib Blocks. Use PDF\_fill\_\*block() to fill Blocks prepared with the PDFlib Block Plugin (see Chapter 11, "Block Filling Functions (PPS)", page 207).

C++ Java C# int begin\_template\_ext(double width, double height, String optlist)

Perl PHP int begin\_template\_ext(float width, float height, string optlist)

C int PDF begin template ext(PDF\*p, double width, double height, const char \*optlist)

Start a template definition.

width, height The dimensions of the template's bounding box in points. The width and height parameters can be o. In this case they must be supplied in PDF\_end\_template\_ext() or with the boundingbox option. Ultimately both values must be different from o unless the postscript or watermark option is specified.

optlist Option list specifying template-related properties.

- ► The following common XObject options can be used (see Table 9.11): associatedfiles, iconname, layer, metadata, pdfvt, reference, transform, transparencygroup
- ► The following geometric options of PDF\_begin\_pattern\_ext()can be used (see Table 8.5): boundingbox, topdown
- ► The following options for special template features can be used (see Table 9.9): postscript, watermark

Returns A template handle which can be used in subsequent calls to PDF\_fit\_image(), PDF\_info\_image(), and various options of other functions, or -1 (in PHP: o) in case of an error.

Details This function resets all text, graphics, and color state parameters to their default values, and establishes a coordinate system according to the *topdown* option. Hypertext functions must not be used during a template definition, but all text, image, graphics, and color functions can be used.

Template size: in the simplest case width and height are supplied in *PDF\_begin\_template\_ext()*. However, if they are not yet known they can also be specified as zero. In this case they must be supplied in the corresponding call to *PDF\_end\_template\_ext()*.

If the *reference* option has been supplied the size is determined automatically from the size of the target PDF page, and no values must be specified. However, if *width* and *height* are specified nevertheless they will be used, but are automatically adjusted to the same aspect ratio as the target page.

If the watermark option is supplied, the template defines a watermark which can be edited or removed in Acrobat. In this case only PDF\_fit\_textline() can be used in the template, as well as functions which are allowed in document or object scope. The bounding box of the Textline defines the width and height of the template; the width and height parameters and the options boundingbox and transform are ignored. The bounding box of a watermark's Textline is calculated from its rotation angle and size, especially the option boxheight. A Textline used as watermark has a default boxheight of {ascender descender} instead of {capheight o} (see Table 6.4, page 131). The parameters x and y of PDF\_fit\_textline() are ignored.

The watermark template is automatically placed on all pages specified by the suboptions *startpage/endpage/pagesubset*. It is marked as an Artifact. The following rules must be obeyed for creating and using the watermark template:

- ► The watermark template must be created before the first page where it is used.
- ► The watermark option can be used only once per document.
- ➤ The watermark template's handle must not be used in any call to PDF\_fit\_image() or any option list with an image handle (e.g. in PDF\_add\_table\_cell()) since the watermark is placed automatically.

The following rules must be obeyed regarding the watermark template's contents:

- ► PDF\_fit\_textline() must be called exactly once, and its text parameter must not be empty.
- Only the following color spaces can be used for the fillcolor and strokecolor options: gray, iccbasedgray, iccbased with a grayscale or RGB profile, rgb (or an HTML color name or hexadecimal RGB value), iccbasedrgb

PDF/A The postscript option must not be used.

PDF/X The postscript option must not be used.

Scope any except object; this function starts template scope, and must always be paired with a matching PDF\_end\_template\_ext() call.

Table 9.9 Option for PDF\_begin\_template\_ext()

option	description		
postscript	(Option list; not for PDF/A and PDF/X) Create a PostScript XObject instead of a PDF Form XObject. This option should only be used in scenarios with tight control over post-processing of the generated PDF documents; it is not suitable for importing EPS graphics. The PostScript XObject will be written immediately. Although the scope will change to template, no API function calls for producing graphical output are allowed until the corresponding call to PDF_end_template_ext(). If this option is supplied no other options are allowed. Supported suboption:		
	filename (Name string; required) Name of a disk-based or virtual file containing PostScript code. The PostScript code should be terminated with a whitespace character. This code will be inserted in the PostScript XObject without any validation. The user is responsible for the PostScript contents.		
watermark	(Option list; can only be used once per document) Create an editable watermark according to the option in Table 9.10		

C++ Java C# void end\_template\_ext(double width, double height)

Perl PHP end\_template\_ext(float width, float height)

C void PDF\_end\_template\_ext(PDF \*p, double width, double height)

Finish a template definition.

width, height The dimensions of the template's bounding box in points. If width or height is o, the value supplied in PDF\_begin\_template\_ext() are used. Otherwise the values supplied in the boundingbox option and the width and height parameters of PDF\_begin\_template\_ext() are overridden. However, if the reference or watermark option has been specified in the corresponding call to PDF\_begin\_template\_ext(), the values supplied to PDF\_end\_template\_ext() are ignored.

Table 9.10 Subortions for the watermark option of PDF begin template ext()

Table 9.10 Sub	options for the watermark option of PDF_begin_template_ext()		
option	description		
endpage	(Integer or keyword) Number of the last page with a watermark, or the keyword last for the final page. Default: last		
fixedprint	(Boolean) Keep position and size of the watermark constant when printing on different page sizes. Default: false		
horizalign	(Keyword) One of keywords left/center/right to specify the relative horizontal position of the water-mark's bounding box on the page¹. Default: center		
horizshift	(Float) Shift from the relative horizontal position in points. Default: o		
location	(Keyword) Specify whether the watermark appears behind or on top of other page contents (default: ontop):		
	behind The watermark appears behind the page contents. If location=behind is supplied all future calls to PDF_begin_page_ext() in the same document must supply a value different from o for the width and height parameters.		
	ontop The watermark appears on top of the page contents.		
onprint	(Boolean; requires PDF 1.5; the value false is not allowed in PDF/A-2/3, PDF/X-4/5, and PDF/UA-1) If true, the watermark is shown when printing the page. Default: true		
onscreen	(Boolean; requires PDF 1.5; the value false is not allowed in PDF/A-2/3, PDF/X-4/5, and PDF/UA-1) If true, the watermark is shown when displaying the page on screen. Default: true		
opacity	(Float or percentage; must have the value 1 in PDF/A-1 and PDF/X-1/3) Opacity value for painting the watermark on the page. Default: 1		
pagessubset	(Keyword) Select a subset of the pages in the range specified by startpage and endpage (default: all):  all Select all pages in the range.  even Select all pages in the range with an even number.  odd Select all pages in the range with an odd number.		
scale	(Float, percentage, or keyword) Scaling factor of the watermark's bounding box relative to the target page. Scaling preserves the aspect ratio of the Textline's bounding box (default: 1). Supported keyword: none No scaling		
startpage	(Integer) Number of the first page with a watermark (the first page has number 1). If the next page, i.e. the page created with the next call to PDF_begin_page_ext(), has a higher number than the one specified in startpage, the value is increased to the next page. Default: the next page		
vertalign	(Keyword) One of keywords bottom/center/top to specify the relative vertical position of the water- mark's bounding box on the page¹. Default: center		

<sup>1.</sup> The page size is defined by the CropBox if present, otherwise the MediaBox.

vertshift

Scope template; this function terminates template scope, and must always be paired with a  $matching \begin\_template\_ext() call.$ 

(Float) Shift from the relative vertical position in points. Default: o

# 9.4 Common XObject Options

PDF XObjects are created for images, imported vector graphics (if the *template options* list was supplied) imported PDF pages, and templates. The options listed in this section apply to the following functions which can create XObjects:

- ► PDF load image()
- ► PDF load graphics() with the templateoptions option
- ► PDF open pdi page()
- ► PDF begin template ext()

The following XObject options are available (see Table 9.11 for details): associatedfiles, defaultcmyk, defaultgray, defaultrgb, georeference, iconname, layer, metadata, pdfvt, reference, transparencygroup

PDF/A Some options are restricted.

*PDF/X* Some options are restricted. The *reference* option is relevant for PDF/X-5g/5pg.

*PDF/VT* The *pdfvt* option is relevant for PDF/VT.

Table 9.11 Common XObject options for PDF\_load\_image(), PDF\_open\_pdi\_page(), and PDF\_begin\_template\_ext() as well as PDF\_load\_graphics() with the templateoptions option

option	description
associatedfiles	(List of asset handles; only for PDF 2.0 and PDF/A-3) Asset handles for associated files. The files must have been loaded with PDF_load_asset() and type=attachment.
defaultgray defaultrgb defaultcmyk	(ICC handle or keyword; not for PDF_load_image() and PDF_open_pdi_page(); not for PDF/X-1a) Set a default gray, RGB, or CMYK color space for the template according to the supplied ICC profile handle. The option defaultrgb also supports the keyword srgb. The specified color space is used to map device-dependent gray, RGB, or CMYK colors on the template (but not on nested templates).
georeference	(Option list; PDF 1.7ext3; only for PDF_load_image()) Description of an earth-based coordinate system associated with the XObject to use for geospatial measuring; see Section 12.7, »Geospatial Features«, page 243, for details.
iconname	(Hypertext string) Attach a name to the XObject so that it can be referenced via JavaScript, e.g. to use the XObject as an icon for form fields.  PDF_load_image(): this option will be ignored if inline=true; forces createtemplate=true
layer	(Layer handle; PDF 1.5) Layer to which the XObject will belong unless another layer has been activated with PDF_begin_layer() prior to placing the object. Calling PDF_begin_layer() to activate a layer before placing the XObject overrides the object's layer option. Call PDF_end_layer() before placing the object to make sure that the object's layer option will not be overridden.
metadata	(Option list) Metadata for the XObject (see Section 14.2, »XMP Metadata«, page 261).
pdfvt	(Option list; only for PDF/VT) PDF/VT suboptions for the XObject according to Table 9.14

Table 9.11 Common XObject options for PDF\_load\_image(), PDF\_open\_pdi\_page(), and PDF\_begin\_template\_ext() as well as PDF\_load\_graphics() with the templateoptions option

### option

### description

### reference

(Option list; not for PDF\_load\_image(); not allowed in PDF/A, PDF/X-1a/3/4, PDF/X-5n, PDF/VT-1, and PDF/UA-1; not available in PDFlib source code packages) Reference a page in an external PDF (the »target« document). The page opened with PDF\_open\_pdi\_page() or the template created with PDF\_begin\_template\_ext() or the graphics loaded with PDF\_load\_graphics() will be used as proxy for this reference. Depending on viewer configuration and availability of the target PDF either the internal proxy or the external target will be displayed and printed. See Table 9.13 for available suboptions.

PDF\_open\_pdi\_page(): The target PDF must be available locally and must contain the page addressed with the pagelabel or pagenumber suboption. The target must not require a user or master password. The size of the reference page is determined according to the pdiusebox suboption of the reference option. It can be retrieved with the imagewidth/imageheight keywords of PDF\_info\_image(). The proxy page and the target page must have compatible page geometry, i.e. the page boxes selected with the pdiusebox option must be identical to make sure that both pages can be placed at the same location on the page.

PDF\_begin\_template\_ext(): If width and height have been supplied with the value o the template size can be retrieved with the imagewidth/imageheight keywords of PDF\_info\_image(). If width and height have been supplied with values different from o, the following suboptions can also be used (see Table 6.1): fitmethod, position.

PDF\_load\_graphics(): the graphic will be adjusted to the size of the target page; the following suboptions can also be used (see Table 6.1): fitmethod, position.

PDF/X-5g/5pg: the target must conform to one of the following standards: PDF/X-1a:2003, PDF/X-3:2003, PDF/X-4, PDF/X-4p, PDF/X-5g, or PDF/X-5pg, and must have been prepared for the same output intent. PDF/VT-2: the target must conform to one of the following standards: PDF/X-1a:2003, PDF/X-3:2003, PDF/X-4, PDF/X-4p, or PDF/VT-1 and must have been prepared for the same output intent. See the PDFlib Tutorial regarding the required Acrobat configuration for viewing referenced pages.

### transform

(Transformation list according to Table 9.12; ignored if the cloneboxes option of PDF\_open\_pdi\_page() has been supplied for the page; not for PDF\_load\_image()) A list which defines the transformation that maps the page, pattern, or template coordinate system to the default coordinate system of the target page, template or glyph description where the page/pattern/template is used. The concatenation of the page, pattern or template matrix with that of the target page, template or glyph description establishes the coordinate system within which all graphics objects in the page, pattern or template are interpreted.

The list contains pairs of a keyword and a float list according to Table 9.12 where each pair defines a transformation. The interpretation and length of the number list depends on the transformation. The transformations are applied in the specified order. The elements within a pair may be separated with equals signs '='. Default: no transformations are applied.

Example: transform={rotate=45 translate={100 0}}

### transparency group

(Option list or keyword; not for PDF\_load\_image(); not for PDF/A-1 and PDF/X-1a/3; restrictions apply to PDF/A-2/3 and PDF/X-4/5) Create a transparency group for the imported page or graphics or the generated template. The following keywords are supported (default: auto):

auto If an imported page contains a transparency group it is copied to the generated Form XObject. However, if it conflicts with a CMYK ICC profile in a PDF/X-4 output intent it is ignored (in this case a transparency group isn't required anyway).

For graphics and templates no transparency group is created.

none Don't create any transparency group, even for imported pages which already contain one.

The following suboptions can be used to explicitly create a transparency group:

colorspace (Keyword or ICC profile handle; required with a value different from none if the template is used for the softmask option of PDF\_create\_gstate() with type=luminosity) Blending color space; see Table 3.9 (option transparencygroup) for supported keywords and restrictions (default: none).

isolated (Boolean) Specifies whether the transparency group is isolated. Default: falseknockout (Boolean) Specifies whether the transparency group is a knockout group. Default: false

Table 9.12 Keywords and float lists for the transform option of PDF\_begin\_pattern\_ext(), PDF\_begin\_template\_ext() and PDF\_open\_pdi\_page()

Keyword	description
align	Rotate by the direction vector $\{dx \ dy\}$ . The vector $\{0 \ 0\}$ implies no rotation.
matrix	Specify a non-degenerate transformation matrix with six values {a b c d e f}.
rotate	Rotate by $\{phi\}$ , where the angle $phi$ is measured in degrees counterclockwise from the positive $x$ axis of the pattern, page or template coordinate system.
scale	Scale by {sx sy}. If sy is not provided it is assumed to be equal to sx.
skew	Skew (shear) by {alpha beta}, where alpha is measured in degrees counterclockwise from the positive x axis of the pattern coordinate system and beta is measured clockwise from the positive y axis. Both angles must not be odd multiples of 90°.
translate	Translate by $\{tx\ ty\}$ . Since translations are compensated when placing the page, this translation doesn't have any visible effect for imported PDF pages.

Table 9.13 Suboptions for the reference option in PDF\_begin\_template\_ext(), PDF\_open\_pdi\_page() as well as PDF\_load\_graphics() with the templateoptions option

.o.a.ag.a.pes(	/ With the templateoptions option		
option	description		
filename	(Name string; required) Name of the file containing the target PDF. This name will be stored in the PDF and used by the viewer. It will also be used to locate the target PDF locally (i.e. the PDF must exist) unless the target option has been supplied. It is recommended to use plain base names without any directories.		
hypertext- encoding	(Keyword) Specifies the encoding for the pagelabel option. An empty string is equivalent to unicode. Default: value of the global hypertextencoding option		
pagelabel	(Hypertext string; must not be combined with pagenumber) Page label of the page to be referenced		
pagenumber	(Integer) Number of the page to be referenced. The first page has page number 1. Default: 1 (this may be overwritten by pagelabel, however).		
pdiusebox	(Keyword; forced to media in PDF/X-5g/5pg) Specifies which box dimensions will be used for determining the size of the target page. Default: media in PDF/X-5g/5pg mode, else crop.  media		
strongref	(Boolean; forced to true in PDF/X-5g/5pg) If true, PDFlib will use the target's ID entry to create a strong reference to the target. The reference will break (i.e. the viewer will use the proxy) if the target is replaced with another document. If the flexibility of swapping targets is desired, this option must be set to false, and the local target and the target which is ultimately used for rendering the document must have identical page boxes and rotation entries. Default: true		
target	<ul> <li>(PDF document handle) Handle to the target document retrieved with PDF_open_pdi_document(). The target PDF must have been opened with the repair=none option and without the password option. Supplying a document handle in addition to the filename may be useful in two situations:</li> <li>If many generated documents reference the same target PDF, the target must be opened only once and the results can be cached internally.</li> <li>The filename of the local target is different from the target filename to be stored in the PDF.</li> </ul>		

Table 9.14 Suboptions for the pdfvt option in  $PDF\_load\_image()$ ,  $PDF\_open\_pdi\_page()$ ,  $PDF\_begin\_template\_ext()$  as  $PDF\_load\_graphics()$  with the templateoptions option

_			
option	description		
environment	(Hypertext string; required if scope=stream or scope=global) Specifies a PDF/VT environment context, i.e. an identifier that can be used by a PDF/VT processor to provide a management interface for managing related XObjects. For example, the customer name or job name could be used to identify the environment.		
scope	unknown	PDF/VT scope (not related to PDFlib function scope) of the XObject (default: unknown): The scope of the XObject is not known. The XObject is referenced only once in the PDF/VT file.	
	record	(Only allowed if the recordlevel option for PDF_begin_document() has been specified) The XObject is referenced more than once in the pages belonging to a single record, but is not referenced within other records.	
	file	The XObject is referenced more than once in the PDF/VT file. If the recordlevel option has been supplied, scope=file should only be used if the XObject is used in more than one record (and scope=record otherwise).	
	stream	(Requires the environment option; only allowed for documents which will be included in a PDF/VT-2s stream) The XObject or an equivalent XObject is referenced more than once in the PDF/VT-2s stream containing the PDF/VT file.	
	global	(Requires the environment option) The XObject or an equivalent XObject is referenced in more than one PDF/VT file or PDF/VT-2s stream.	
xid	(String; only for PDF_begin_template_ext() since identifiers will automatically be created for all other types of XObjects) Unique identifier for the Form XObject created for the template. It is strongly recommended to provide this identifier in the format suggested in ISO 16612-2:2010, section 6.7.2, i.e. a URI with the uuid scheme and 128-bit number according to RFC 4122. The identifiers should be identical for template definitions which create equivalent PDF Form XObjects according to PDF/VT (i.e. templates which		

the unid scheme and 128-bit number according to RFC 4122. The identifiers should be identical for template definitions which create equivalent PDF Form XObjects according to PDF/VT (i.e. templates which create the same visual output). Templates which are not equivalent must have different identifiers or no identifier at all.

It is strongly recommended to supply the xid option for templates with scope=stream or scope=global

to allow caching of Form XObjects across documents.

Example xid in the recommended format: uuid:1228c416-48f2-e817-ad69-8206e41dca2d

<del></del>			
<del></del>			
	190 Chapter o	Image, SVG and Templ	ate Fun
		ام المارين	

# 10 PDF Import (PDI) and pCOS Functions

Note All functions described in this chapter require the PDF import library (PDI) which is included in PDFlib+PDI and PDFlib Personalization Server (PPS), but not in the base PDFlib product. Please visit our Web site for more information on obtaining PDI.

### 10.1 Document Functions

Cookbook A full code sample can be found in the Cookbook topic pdf import/starter pdfmerge.

C++ Java C# int open\_pdi\_document(String filename, String optlist)

Perl PHP int open\_pdi\_document(string filename, string optlist)

C int PDF open pdi document(PDF \*p, const char \*filename, int len, const char \*optlist)

Open a disk-based or virtual PDF document and prepare it for later use.

*filename* (Name string; will be interpreted according to the global *filenamehandling* option, see Table 2.3) Name of the PDF file.

*optlist* An option list specifying PDF open options:

- ► General option: *errorpolicy* (see Table 2.1)
- ► PDF document options according to Table 10.1: checkoutputintentprofile, infomode, inmemory, passwordrepair, requiredmode, shrug
- ► Tagged PDF processing options according to Table 10.1: checktags, usetags
- ► Layer processing options according to Table 10.1: parentlayer, parenttitle, uselayers

*len* (C language binding only) Length of *filename* (in bytes). If len = o a null-terminated string must be provided.

A PDI document handle which can be used for processing individual pages of the document or for querying document properties. A return value of -1 (in PHP: o) indicates that the PDF document couldn't be opened. An arbitrary number of PDF documents can be opened simultaneously. The return value can be used until the end of the enclosing document scope. If the function call fails you can request the reason of the failure with PDF get errmsg().

The error behavior can be changed with the errorpolicy option.

Details By default, the document is rejected if at least one of the following conditions is true:

- ► The document is damaged and couldn't be repaired (or *repair=none* was specified).
- ► The document is encrypted, but the corresponding master password has not been supplied in the password option. The shruq option can be used to enable page import from protected documents under certain conditions (see PDFlib Tutorial).

Except for the first reason, the infomode option can be used to open the document nevertheless. This may be useful to query information about the PDF using the PDF pcos *get* \*() functions, such as encryption, document info fields, etc.

In order to get more detailed information about the nature of a PDF import-related problem (wrong PDF file name, bad PDF data, etc.), use PDF\_get\_errmsg() to receive a more detailed error message.

Scope any; in object scope a PDI document handle can only be used in the PDF\_pcos\_get\_\*() functions.

Table 10.1 Options for PDF open pdi document()

checktags (K	pen_pdi_p i <b>one</b>	Specifies whether the structure element nesting rules (see PDFlib Tutorial) are checked in PDF_ page() for imported structure elements. Supported keywords (default: none):	
ομ	pen_pdi_p i <b>one</b>	page() for imported structure elements. Supported keywords (default: none):	
re	elaxed	Tag nesting rules are not enforced. This setting is default since many real-world documents violate structure element nesting rules, and couldn't otherwise be imported.  Similar to strict except that a few rules are not enforced (see PDFlib Tutorial).  If an imported tag violates the nesting rules the call to PDF_open_pdi_page() will fail.	
intentprofile te	(Boolean, only relevant for PDF/A and PDF/X) If true, the number of color components of an output intent is checked against the number of components in the associated ICC profile. This guards against inconsistent input documents. Setting this option to false reduces memory requirements, but should be used only if the input documents are known to contain consistent output intent profiles. Default: true		
te po w	(Boolean) If true, the document will be opened such that information can be queried with the pCOS interface, but the pages can not be imported into the current output document with PDF_open_pdi_page(). The following documents can be opened when infomode=true: encrypted PDFs where the password is not known (exception: PDF 1.6 and above documents created with the Distiller setting »Object Level Compression: Maximum«). Default: false if requiredmode=full, otherwise true		
a	(Boolean) If true, PDI will load the complete file into memory and process it from there. This can result in a tremendous performance gain on some systems (especially z/OS) at the expense of memory usage. If false, individual parts of the document will be read from disk as needed. Default: false		
laj be	(Layer handle; ignored if the input document doesn't contain any layers or uselayers=false) Insert all layer definitions imported from the document as children of the specified layer. If the specified layer has been activated anywhere in the output document it is used as parent; otherwise it is used as title (separator) only. Default: no parent layer		
tit	(Hypertext string; ignored if the input document doesn't contain any layers or uselayers=false) Add a title layer which does not directly control the visibility of page contents, but serves as a hierarchical separator for the imported layer definitions. Default: no parent title		
us ha en	(String) Master password required to open a protected PDF document for import. If infomode=true the user password (which may even be empty) is sufficient to query document information. If no password has been supplied at all for an encrypted document the document handle can only be used to query its encryption status. The shrug option can be used to import pages from protected documents under certain conditions (see PDFlib Tutorial).		
th m <b>a</b> ı	(Keyword) Specifies how to treat damaged PDF input documents. Repairing a document takes than normal parsing, but may allow processing of certain damaged PDFs. Note that some doc may be damaged beyond repair. Supported keywords (default: auto):  auto Repair the document only if problems are detected while opening the PDF.		
•	one	Unconditionally try to repair the document, regardless of whether or not it has problems. No attempt will be made at repairing the document. If there are problems in the PDF the function call will fail.	

Table 10.1 Options for PDF open pdi document()

option	description
requiredmode	(Keyword) The minimum pcos mode (minimum/restricted/full) which is acceptable when opening the document. The call will fail if the resulting pcos mode would be lower than the required mode. If the call succeeds it is guaranteed that the resulting pcos mode is at least the one specified in this option. However, it may be higher; e.g. requiredmode=minimum for an unencrypted document will result in full mode. Default: full
shrug	(Boolean) If true, the shrug feature will be activated to enable page import from protected documents under certain conditions (see PDFlib Tutorial). By using the shrug option you assert that you honor the PDF document author's rights. Default: false
uselayers	(Boolean; only relevant if the input contains layers) If true, all layer definitions used on any of the imported pages are imported. This option affects only layer definitions, but not the actual layer contents since PDI always imports the contents of all layers on a page. Default: true
usetags	(Boolean; only relevant for tagged PDF input and output; must be true in PDF/UA-1 mode) If true, the structure hierarchy of the imported document is read so that structure element tags can later be imported along with the pages. Default: true

C int PDF\_open\_pdi\_callback(PDF \*p, void \*opaque, size\_t filesize, size\_t (\*readproc)(void \*opaque, void \*buffer, size\_t size), int (\*seekproc)(void \*opaque, long offset), const char \*optlist)

Open a PDF document from a custom data source and prepare it for later use.

**opaque** A pointer to some user data that might be associated with the input PDF document. This pointer will be passed as the first parameter of the callback functions, and can be used in any way. PDI will not use the opaque pointer in any other way.

filesize The size of the complete PDF document in bytes.

**readproc** A callback function which copies *size* bytes to the memory pointed to by *buffer*. If the end of the document is reached it may copy less data than requested. The function must return the number of bytes copied.

**seekproc** A callback function which sets the current read position in the document. *offset* denotes the position from the beginning of the document (o meaning the first byte). If successful, this function must return 0, otherwise -1.

optlist An option list specifying PDF open options; all options of PDF\_open\_pdi\_
document() are supported.

Returns A PDI document handle which can be used for processing individual pages of the document or for querying document properties. A return value of -1 indicates that the PDF document couldn't be opened. An arbitrary number of PDF documents can be opened simultaneously. The return value can be used until the end of the enclosing document scope. If the function call fails you can request the reason of the failure with PDF\_get\_errmsq().

Details This is a specialized interface for applications which retrieve arbitrary chunks of PDF data from some data source instead of providing the PDF document in a disk file or in memory.

Scope any; in object scope a PDI document handle can only be used to query information from a PDF document.Bindings Only available in the C binding.

C++ Java C# void close\_pdi\_document(int doc)

Perl PHP close\_pdi\_document(int doc)

C void PDF\_close\_pdi\_document(PDF \*p, int doc)

Close all open PDI page handles, and close the input PDF document.

**doc** A valid PDF document handle retrieved with PDF open pdi document().

Details This function closes a PDF import document, and releases all resources related to the document. All document pages which may be open are implicitly closed. The document handle must not be used after this call. A PDF document should not be closed if more pages are to be imported. Although you can open and close a PDF import document an arbitrary number of times, doing so may result in unnecessary large PDF output files.

Scope any

# 10.2 Page Functions

C++ Java C# int open\_pdi\_page(int doc, int pagenumber, String optlist)

Perl PHP int open\_pdi\_page(int doc, int pagenumber, string optlist)

C int PDF\_open\_pdi\_page(PDF \*p, int doc, int pagenumber, const char\* optlist)

Prepare a page for later use with PDF fit pdi page().

**doc** A valid PDF document handle retrieved with PDF open pdi document().

pagenumber The number of the page to be opened. The first page has page number 1.

optlist An option list specifying page-specific options:

- ► General options: *errorpolicy* (see Table 2.1) and *hypertextencoding* (see Table 2.3)
- ► PDF page options according to Table 10.2: boxexpand, checktransgroupprofile, clippingarea, cloneboxes, forcebox, pdiusebox, usetags
- Common XObject options (see Table 9.11):
   associatedfiles, iconname, layer, metadata, pdfvt, reference, transform, transparencygroup

A PDI page handle which can be used for placing pages with <code>PDF\_fit\_pdi\_page()</code>. A return value of -1 (in PHP: o) indicates that the page couldn't be opened. If the function call fails you can request the reason of the failure with <code>PDF\_get\_errmsg()</code>. The returned handle can be used until the end of the enclosing <code>document</code> scope. If the <code>infomode</code> option was <code>true</code> when the document has been opened with <code>PDF\_open\_pdi\_document()</code>, the handle can not be used with <code>PDF\_open\_pdi\_page()</code>.

The error behavior can be changed with the errorpolicy option.

Details This function copies all data comprising the imported page to the output document, but does not have any visible effect on the output. In order to actually place the imported page somewhere in the generated output document, PDF\_fit\_pdi\_page() must be used. This function fails in the following cases:

- ► The document uses a PDF version which is incompatible to the current PDF document. For PDF versions up to PDF 1.6 all versions up to and including the same version are compatible. PDF 1.7, PDF 1.7ext3, PDF 1.7ext8 and PDF 2.0 are all compatible to each other as far as page import with PDI is concerned. However, in PDF/A mode the input PDF version number is ignored since PDF version headers must be ignored in PDF/A.
- ► The document is not compatible to the current PDF/A, PDF/X, PDF/VT or PDF/UA output conformance level, or uses an incompatible output intent.
- ► If the document contains an inconsistent PDF/A or PDF/X output intent no pages can be imported.

In order to get more detailed information about a problem related to PDF import (bad PDF data, etc.) you can call PDF\_get\_errmsg().

If the imported page contains referenced XObjects, *PDF\_open\_pdi\_page()* copies both proxy and reference to the target.

An arbitrary number of pages can be opened simultaneously. If the same page is opened multiply, different handles will be returned, and each handle must be closed exactly once.

- *PDF/A* The imported document must be compatible to the current PDF/A output conformance level (see PDFlib Tutorial for details) and output intent.
- PDF/X The imported document must be compatible to the current PDF/X output conformance level (see PDFlib Tutorial for details), and must use the same output intent as the generated document.

PDF/X-4/5: the imported page is rejected if it uses a CMYK ICC profile which is identical to the generated document's output intent profile.

- PDF/VT The imported document must be compatible to the current PDF/VT output level (see PDFlib Tutorial for details), and must use the same output intent as the generated document. Document Part Metadata (DPM) in the imported document is not imported. This call may fail if the usestransparency=false option was specified in PDF\_begin\_document(), but the imported page contains transparency nevertheless.
- PDF/UA The imported document must conform to PDF/UA. The rolemap of the imported document must be compatible with the mapping provided by the *rolemap* option of PDF\_begin\_document() (see PDFlib Tutorial for details). This means that custom element types must not be mapped to different standard types by the *rolemap* option (or previously imported documents) and the rolemap of the imported document.

The heading structure of the imported page must be compatible with the structure type of the generated document, i.e. if *structuretype=weak* only *H1*, *H2*, etc. (but not *H)* must be used on the page; if *structuretype=strong* only *H* (but not *H1*, *H2*, etc.) must be used on the imported page. Pages with both numbered and unnumbered headings are rejected.

Scope any except object

Table 10.2 Options for PDF\_open\_pdi\_page()

option	description		
boxexpand	(Float or list with four floats) Expand the page box selected via the pdiusebox option on all four sides by the same amount (if one value is provided) or on the left/right/bottom/top sides individually (if four values are provided). Negative values are allowed to reduce the page size. This option may be used to place content which is located outside of all page boxes of the imported page, or to add margins. Default: o		
checktrans- groupprofile	(Boolean, only relevant for PDF/A and PDF/X) If true and the imported page contains a transparency group, its color space is checked for consistency and compatibility with the generated output document. This guards against inconsistent input documents and color space conflicts which could lead to non-conforming PDF/X or PDF/A output. Setting this option to false reduces memory requirements, but should be used only if the imported page is known to contain a conforming transparency group (if any). Default: true		
clippingarea	side the sp words (def art bleed crop media	Specify which of the page boxes of the imported page will be used for clipping. Content outecified area will not be visible after placing the imported page on a new page. Supported keyfault: pdiusebox):  Use the ArtBox if present, else the CropBox Use the BleedBox if present, else the CropBox Use the CropBox if present, else the MediaBox Use the MediaBox (which is always present) Use the box specified in the pdiusebox option Use the TrimBox if present, else the CropBox	

Table 10.2 Options for PDF\_open\_pdi\_page()

option	description		
cloneboxes	(Boolean; not allowed if boxexpand, forcebox, or pdiusebox is supplied; must match the cloneboxes option in PDF_fit_pdi_page()) If true, the page will be prepared for box cloning with the cloneboxes option of PDF_fit_pdi_page(). Default: false		
forcebox	(Rectangle) Force the page box to the specified values. This option overrides the pdiusebox and boxexpand options. It may be used to place content which is located outside of all page boxes of the imported page. The values must be chosen carefully if the imported page contains a /Rotate key. The boxexpand option is preferable since it works regardless of any /Rotate key. Default: the box selected with the pdiusebox option		
ignore- pdfversion	(Boolean) If true, the PDF version number of the input PDF document is ignored, i.e. pages from documents with a higher PDF version than the current PDF output document can be imported. This may be useful for PDF documents with a higher PDF version which are nevertheless fully compatible to PDF 1.7. The user is responsible for making sure that the imported pages do not violate the PDF output compatibility level. Default: false in general, but true in PDF/A and PDF/X mode		
pdiusebox	(Keyword; not allowed if cloneboxes is supplied) Specifies which box dimensions will be used for det mining an imported page's size. The box size will be used for scaling operations in PDF_fit_pdi_page. This box will also determine the visible contents of the page unless modified with the clippingarea tion. Default: crop.  art Use the ArtBox if present, else the CropBox bleed Use the BleedBox if present, else the CropBox crop Use the CropBox if present, else the MediaBox media Use the MediaBox (which is always present) trim Use the TrimBox if present, else the CropBox		
usetags	(Boolean; only relevant for tagged PDF input and output and if the document has been opened with usetags=true) If true, the structure tags of the imported page will be copied to the structure hierarchy of the generated output document. In this case PDF_fit_pdi_page() can only be called in page scope. Default: true		

## C++ Java C# void close\_pdi\_page(int page)

Perl PHP close\_pdi\_page(int page)

C void PDF\_close\_pdi\_page(PDF \*p, int page)

Close the page handle and free all page-related resources.

page A valid PDF page handle (not a page number!) retrieved with PDF\_open\_pdi\_ page().

Details This function closes the page associated with the page handle identified by page, and releases all related resources. page must not be used after this call.

Scope any except object

C++ Java C# void fit pdi page(int page, double x, double y, String optlist)

Perl PHP fit pdi page(int page, float x, float y, string optlist)

C void PDF fit pdi page(PDF \*p, int page, double x, double y, const char \*optlist)

Place an imported PDF page on the output page subject to various options.

**page** A valid PDF page handle (not a page number!) retrieved with PDF\_open\_pdi\_page(). The infomode option must have been false when opening the document. The page handle must not have been closed.

**x**, **y** The coordinates of the reference point in the user coordinate system where the page will be located, subject to various options.

optlist An option list specifying page options:

- ► Fitting options according to Table 6.1: blind, boxsize, fitmethod, matchbox, orientate, position, rotate, scale, showborder
- ► Options for page processing according to Table 9.3: adjustpage, gstate
- ► The *cloneboxes* option according to Table 10.3.
- Option for abbreviated structure element tagging according to Table 14.5 (only allowed in page scope): tag

Details This function is similar to PDF\_fit\_image(), but operates on imported PDF pages instead.

A tagged page (i.e. tagged PDF is created and the page is imported with *usetags=true* from a tagged PDF) cannot be placed more than once.

In Tagged PDF mode it is recommended to use PDF\_info\_pdi\_page() with the fitting-possible keyword before calling PDF\_fit\_pdi\_page() to check whether PDF\_fit\_pdi\_page() will succeed (and avoid an exception in case of a failure).

Scope page, pattern, template, glyph; however, if a page from a Tagged PDF document has been loaded with usetags=true this function can only be called in page scope.

Table 10.3 Additional option for PDF\_fit\_pdi\_page()

# option description cloneboxes (Boolean; not allowed if the topdown option has been supplied in PDF\_begin\_page\_ext(); must match the cloneboxes option in PDF\_open\_pdi\_page(); only in page scope). Setting this option to true has the following consequences (Default: false): All of the Rotate, MediaBox, TrimBox, ArtBox, BleedBox and CropBox entries which are present in the imported page will be copied to the current output page. The page contents will be placed such that the input page is duplicated; the user cannot change position or size of the placed page. The parameters x, y and the following options will therefore be ignored: adjustpage, boxsize, fitmethod, orientate, position, rotate, scale. Duplication of the input page is only possible if the default coordinate system is active when calling PDF\_fit\_pdi\_page(). Page boxes created by the cloneboxes option override the artbox, bleedbox, cropbox, trimbox, mediabox, and rotate options as well as the width and height parameters of PDF\_begin\_page\_ext().

C++ Java C# double info pdi page(int page, String keyword, String optlist)

Perl PHP float info pdi page(int page, string keyword, string optlist)

C double PDF info pdi page(PDF \*p, int page, const char \*keyword, const char \*optlist)

Perform formatting calculations for a PDI page and query the resulting metrics.

page A valid page handle retrieved with PDF open pdi page().

**keyword** A keyword specifying the requested information:

- ► Keywords for querying the results of object fitting according to Table 6.3: boundingbox, fitscalex, fitscaley, height, objectheight, objectwidth, width, x1, y1, x2, y2, x3, y3, x4, y4
- ► Page-related keywords according to Table 10.4: mirroringx, mirroringy, pageheight, pagewidth, rotate, xid
- ► Keywords related to Tagged PDF according to Table 10.4: fittingpossible, lang, topleveltag, topleveltagcount

**optlist** An option list specifying scaling and placement details:

- ► General option: *errorpolicy* (see Table 2.1)
- ► Fitting options according to Table 6.1 (if the PDF page has been opened with the cloneboxes option of PDF\_open\_pdi\_page() these options will be ignored): boxsize, fitmethod, matchbox, orientate, position, rotate, scale
- ► Options for page processing according to Table 9.3 don't make sense; however, they can be supplied but are ignored to facilitate unified option lists for PDF\_fit\_pdi\_page() and PDF\_info\_pdi\_page(): adjustpage, gstate
- ► Option for abbreviated structure element tagging according to Table 14.5: tag
- ► Option for selecting one of the page's top-level structure elements to retrieve some information from it: *index*

The value of some page property as requested by *keyword*. If the requested property is not available for the page, the function returns o. If an object handle is requested (e.g. *clippingpath*) this function will return a handle to the object, or -1 (in PHP: 0) if the object is not available. If the requested keyword produces text, a string index is returned, and the corresponding string must be retrieved with *PDF get string()*.

Details This function performs all calculations required for placing the imported page according to the supplied options, but will not actually create any output on the page. The reference point for placing the page is assumed to be {o o}. If the cloneboxes option of PDF\_open\_pdi\_page() has been supplied, the page will be placed on the same location (relative to the page boxes) as in the original page.

*PDF/UA* The check for *fittingpossible* is stricter than in non-PDF/UA mode.

Scope any except object

Table 10.4 Keywords for PDF\_info\_pdi\_page()

Tuble 10.4 Keyworus	Joi Per_injo_pur_puge()
keyword	description
fittingpossible	<ul> <li>(Only relevant for Tagged PDF output) o if the page cannot be placed (i.e. PDF_fit_pdi_page() would throw an exception) for one of the following reasons:</li> <li>► One of the page's top-level tags is not allowed under the currently active tag according to the nesting rules for structure elements.</li> </ul>
	► The non-empty page is untagged or contains no structure elements, and direct content is not allowed as child of the currently active tag.
	► The page has already been placed.
	► PDF/UA-1 with weak document structure: there is a gap in the heading level numbers between the current structure element and its parents, and the imported structure sub-hierarchy.
	The value 1 is returned if the page can be placed in the current context. The tag option of PDF_fit_pdi_page() can be supplied and is taken into account for the result. Only the tagname suboption of the tag option is evaluated; no other suboptions should be supplied.
	Since the result is valid only for the current context this keyword should be used immediately before attempting to place a page.
lang	String index for the Lang attribute of one of the imported page's top-level structure elements, or -1 if no Lang attribute could be determined. The index option can be used to select one of the top level elements if there is more than one.
mirroringx, mirroringy	Horizontal or vertical mirroring of the page (expressed as 1 or -1) according to the supplied options
pageheight, pagewidth	Original page height and width in points
rotate	If cloneboxes=true: the rotation angle of the imported page in degrees, i.e. the value of the page's Rotate key. Possible values are 0, 90, 180, and 270).  If cloneboxes=false: always o
topleveltag	String index for the name of one of the imported page's top-level structure elements if the page has been opened with usetags=true and contains marked content associated with a structure element, otherwise -1 (e.g., for a page representing an Artifact). The index option can be used to select one of the top-level elements if there is more than one. If the tag is a custom element which is rolemapped in the imported document's rolemap, the corresponding standard element name is reported, and not the custom element name.
topleveltagcount	Number of structure elements at the top level of the imported page's structure hierarchy. The lang and topleveltag keywords can be used to retrieve information about these elements, using the index option to select one. o is returned if no structure elements are imported, either because the page is untagged or contained no marked content corresponding to a structure element.
xid	(Only for PDF/VT) String index for the GTS_XID entry of the page, or -1 if no GTS_XID value has been assigned. The GTS_XID string can be used in the CIP4/Summary/Content/Referenced metadata property for DPM.

Table 10.5 Option for PDF\_info\_pdi\_page()

option	description
index	(Integer; only relevant for the lang and topleveltag keywords) Selects one of the page's top-level structure elements whose attribute is retrieved. The value must be in the range 0(toplevelcount-1). Default: o

# 10.3 Other PDI Processing

C++ Java C# int process pdi(int doc, int page, String optlist)

Perl PHP int process pdi(int doc, int page, string optlist)

C int PDF\_process\_pdi(PDF \*p, int doc, int page, const char\* optlist)

Process certain elements of an imported PDF document.

**doc** A valid PDF document handle retrieved with PDF open pdi document().

page If optlist requires a page handle (see Table 10.6), page must be a valid PDF page handle (not a page number!) retrieved with PDF open pdi page(). The page handle must not have been closed. If optlist does not require any page handle, page must be -1 (in PHP: o).

optlist An option list specifying PDI processing options:

- ► General option: *errorpolicy* (see Table 2.1)
- ▶ PDI processing options according to Table 10.6: action, block

The value 1 if the function succeeded, or an error code of -1 (in PHP: o) if the function call failed. If errorpolicy=exception this function will throw an exception in case of an error. If no Blocks were found on the input page for action=copyallblocks the function returns 1.

PDF/A

The output intent can be set using this function with the *copyoutputintent* option or with PDF load iccprofile(). If only device-independent colors are used in the document no output intent is required.

PDF/X

The output intent must be set using this function with the *copyoutputintent* option or with PDF load iccprofile().

Scope document for action=copyoutputintent, page for action=copyallblocks and action=copyblock

Table 10.6 Options for PDF process pdi()

### option

### description

action

(Keyword; required; this option does not require a page handle) Specifies the kind of PDF processing:

copyoutputintent

(Doesn't do anything if the output document neither conforms to PDF/X nor PDF/A) Copy the PDF/X or PDF/A output intent ICC profile of the imported document to the output document. The second and subsequent attempts to copy an output intent are ignored. If the document contains more than one output intent the first one is used. Standard output intents (without an embedded ICC profile) cannot be copied with this method.

If the input and output documents conform to PDF/X-4p or PDF/X-5pq/5n the reference to the external output intent ICC profile is copied. If a referenced profile is embedded the attached profile is also copied. The option action=copyoutputintent is not allowed if the input conforms to PDF/X-4p/5pg/5n, but not the output.

### copyallblocks

(Only available in PPS) Copy all PDFlib Blocks from a page of the input document to the current output page according to the block option.

copyblock (Only available in PPS) Copy a PDFlib Block from a page of the input document to the current output page according to the block option.

### Table 10.6 Options for PDF process pdi()

Table 16.6 Options for 151 process_pan()		
option	description	
block	(Option list; required for action=copyallblocks and action=copyblock) Specify details of the Block copying process. The following suboptions are supported:	
	<b>blockname</b> (Name string; only for action=copyblock and required in this case) Name of the Block	
	outputblockname (Name string; only for action=copyblock) Name under which the Block will be stored in the output page. Default: value of the blockname option	
	pagenumber (Integer; required) The 1-based number of the page in the input document on which the Block is located.	

# 10.4 pCOS Functions

All pCOS functions work with paths designating the target object in the PDF document. pCOS paths are discussed in detail in the pCOS Path Reference.

Cookbook A full code sample for using pCOS within PDFlib+PDI or PPS can be found in the Cookbook topic pdf import/starter pcos. A large number of pCOS programming samples is available in the pCOS Cookbook.

Note In evaluation mode pCOS accepts input documents up to a maximum of 1 MB or 10 pages. However, the following elements can also be queried for larger documents in evaluation mode: page count, page dimensions, Block details, and all universal pseudo objects.

C++ Java C# double pcos\_get\_number(int doc, string path)

Perl PHP double pcos\_get\_number(long doc, string path)

C double PDF\_pcos\_get\_number(PDF \*p, int doc, const char \*path, ...)

Get the value of a pCOS path with type *number* or *boolean*.

**doc** A valid document handle obtained with PDF\_open\_pdi\_document().

path A full pCOS path for a numerical or boolean object.

Additional parameters (Clanguage binding only) A variable number of additional parameters can be supplied if the key parameter contains corresponding placeholders (%s for strings or %d for integers; use %% for a single percent sign). Using these parameters will save you from explicitly formatting complex paths containing variable numerical or string values. The client is responsible for making sure that the number and type of the placeholders matches the supplied additional parameters.

Returns The numerical value of the object identified by the pCOS path. For Boolean values 1 will

be returned if they are true, and o otherwise.

Scope any

C++ Java C# string pcos\_get\_string(int doc, string path)

Perl PHP string pcos\_get\_string(long doc, string path)

C const char \*PDF\_pcos\_get\_string(PDF \*p, int doc, const char \*path, ...)

Get the value of a pCOS path with type name, number, string, or boolean.

doc A valid document handle obtained with PDF\_open\_pdi\_document().

path A full pCOS path for a name, string, or boolean object.

Additional parameters (C language binding only) A variable number of additional parameters can be supplied if the key parameter contains corresponding placeholders (%s for strings or %d for integers; use %% for a single percent sign). Using these parameters will save you from explicitly formatting complex paths containing variable numerical or string values. The client is responsible for making sure that the number and type of the placeholders matches the supplied additional parameters.

Returns A string with the value of the object identified by the pCOS path. For Boolean values the strings *true* or *false* will be returned.

Details This function raises an exception if pCOS does not run in full mode and the type of the object is *string*. However, some objects can nevertheless be retrieved in restricted mode under certain conditions; see pCOS Path Reference for details.

This function assumes that strings retrieved from the PDF document are text strings. String objects which contain binary data should be retrieved with PDF\_pcos\_get\_stream() instead which does not modify the data in any way.

Scope any

Bindings C language binding: The string will be returned in UTF-8 format (on zSeries and i5/ iSeries: EBCDIC-UTF-8) without BOM. The returned strings will be stored in a ring buffer with up to 10 entries. If more than 10 strings are queried, buffers will be reused, which means that clients must copy the strings if they want to access more than 10 strings in parallel. For example, up to 10 calls to this function can be used as parameters for a printf() statement since the return strings are guaranteed to be independent if no more than 10 strings are used at the same time.

C++ language binding: The string will be returned as *wstring* in the default *wstring* configuration of the C++ wrapper. In *string* compatibility mode on zSeries and i5/iSeries the result will be returned in EBCDIC-UTF-8 without BOM.

Bindings COM: the result will be provided as Unicode string in UTF-16 format. If no text is available an empty string will be returned.

Java, .NET, and Python: the result will be provided as Unicode string. If no text is available a null object will be returned.

Perl and PHP language bindings: the result will be provided as UTF-8 string. If no text is available a null object will be returned.

RPG language binding: the result will be provided as EBCDIC-UTF-8 string.

-C++ Java C# const unsigned char \*pcos\_get\_stream(int doc, int \*length, string optlist, string path)

Perl PHP string pcos\_get\_stream(long doc, string optlist, string path)

C const unsigned char \*PDF\_pcos\_get\_stream(PDF \*p, int doc, int \*length, const char \*optlist, const char \*path, ...)

Get the contents of a pCOS path with type stream, fstream, or string.

**doc** A valid document handle obtained with PDF open pdi document().

*length* (C and C++ language bindings only) A pointer to a variable which will receive the length of the returned stream data in bytes.

*optlist* An option list specifying stream retrieval options according to Table 10.7.

*path* A full pCOS path for a stream or string object.

**Additional parameters** (C language binding only) A variable number of additional parameters can be supplied if the *key* parameter contains corresponding placeholders (%s for strings or %d for integers; use %% for a single percent sign). Using these parameters will save you from explicitly formatting complex paths containing variable numerical

or string values. The client is responsible for making sure that the number and type of the placeholders matches the supplied additional parameters.

Returns

The unencrypted data contained in the stream or string. The returned data will be empty (in C: NULL) if the stream or string is empty, or if the contents of encrypted attachments in an unencrypted document are queried and the attachment password has not been supplied.

If the object has type *stream*, all filters will be removed from the stream contents (i.e. the actual raw data will be returned) unless *keepfilter=true*. If the object has type *fstream* or *string* the data will be delivered exactly as found in the PDF file, with the exception of ASCII85 and ASCIIHex filters which will be removed.

Details

This function will throw an exception if pCOS does not run in full mode. As an exception, the object /Root/Metadata can also be retrieved in restricted pCOS mode if nocopy= false or plainmetadata=true. An exception will also be thrown if path does not point to an object of type stream, fstream, or string.

Despite its name this function can also be used to retrieve objects of type string. Unlike PDF\_pcos\_get\_string(), which treats the object as a text string, this function will not modify the returned data in any way. Binary string data is rarely used in PDF, and cannot be reliably detected automatically. The user is therefore responsible for selecting the appropriate function for retrieving string objects as binary data or text.

Scope any

Bindings

COM: Most client programs will use the Variant type to hold the stream contents. Java-Script with COM does not allow to retrieve the length of the returned variant array (but it does work with other languages and COM).

C and C++ language bindings: The returned data buffer can be used until the next call to this function.

Python: the result will be returned as 8-bit string (Python 3: bytes).

Note This function can be used to retrieve embedded font data from a PDF. Users are reminded that fonts are subject to the respective font vendor's license agreement, and must not be reused without the explicit permission of the respective intellectual property owners. Please contact your font vendor to discuss the relevant license agreement.

Table 10.7 Options for PDF pcos aet stream()

Tuble 16.1, Options for PB1 _peos_get_stream()		
option	description	n
convert		will be ignored for streams which are compressed with unsupported filters) Controls r not the string or stream contents will be converted (default: none):
	none	Treat the contents as binary data without any conversion.
	unicode	Treat the contents as textual data (i.e. exactly as in PDF_pcos_get_string()), and normalize it to Unicode. In non-Unicode-capable language bindings this means the data will be converted to UTF-8 format without BOM.  This option is required for the data type »text stream« in PDF which is rarely used (e.g. it can be used for JavaScript, although the majority of JavaScripts is contained in string objects, not stream objects).
keepfilter	pressed wi which is sp	recommended only for image data streams; will be ignored for streams which are com- ith unsupported filters) If true, the stream data will be compressed with the filter pecified in the image's filterinfo pseudo object. If false, the stream data will be un- id. Default: true for all unsupported filters, false otherwise

# 11 Block Filling Functions (PPS)

The PDFlib Personalization Server (PPS) offers dedicated functions for processing variable Blocks of type *Text, Image,* and *PDF.* These PDFlib Blocks must be contained in the imported PDF page, but will not be retained in the generated output. The imported page must have been placed on the output page with *PDF\_fit\_pdi\_page()* before using any of the Block filling functions. When calculating the Block position on the page, the Block functions take into account the scaling options which have been in effect when placing the imported page with *PDF\_fit\_pdi\_page()*.

Note The Block processing functions discussed in this chapter require the PDFlib Personalization Server (PPS). The PDFlib Block plugin for Adobe Acrobat is required for creating PDFlib Blocks in PDF templates interactively. Alternatively, Blocks can be created with PPS itself.

Cookbook A full code sample for filling Blocks with PPS can be found in the Cookbook topic blocks/ starter block.

# 11.1 Rectangle Options for Block Filling Functions

Table 11.1 lists rectangle options for PDF\_fill\_textblock(), PDF\_image\_block(), PDF\_fill\_pdfblock(), and PDF\_graphics\_block(). Options which are specific for a particular Block type (i.e. text, image, or PDF Blocks) are listed in the next sections. Almost all Block properties can be overridden with options with the same name, except for the following properties which can not be overridden with options:

Name, Description, Subtype, Type

Table 11.1 Rectangle options for the PDF fill \*block() functions

Tubic IIII Recei	ungle options for the Polyme Block(y) unctions	
option	description	
Rect	(Rectangle) The coordinates of the Block in the coordinate system of the Block PDF. The Block rectangle can be specified with the refpoint and boxsize options (in user coordinates).	
Status	(Keyword) Describes how the Block will be processed (default: active):  active The Block will be fully processed according to its properties.  ignore The Block will be ignored.  ignoredefault  Like active, except that the defaulttext/image/pdf properties will be ignored, i.e. the Block remains empty if no contents have been provided. This may be useful to make sure that the Block's default contents will not be used for filling Blocks on the server side although the Block may contain default contents for the Preview in the Block Plugin. It can also be used to disable the default contents for previewing a Block without removing it from the Block properties.  static No variable contents will be placed; instead, the Block's default text, image, or PDF contents will be used if available.	
background- color	(Color) Fill color for the Block; this color will be applied before filling the Block. This may be useful to hide existing page contents. Default: none	
bordercolor	(Color) Border color for the Block; this color will be applied before filling the Block. Default: none	
linewidth	(Float; must be greater than o) Stroke width of the line used to draw the Block rectangle; only used if bordercolor is set. Default: 1	

# 11.2 Textline and Textflow Blocks

C++ Java C# int fill\_textblock(int page, String blockname, String text, String optlist)

Perl PHP int fill\_textblock(int page, string blockname, string text, string optlist)

C int PDF\_fill\_textblock(PDF \*p,

int page, const char \*blockname, const char \*text, int len, const char \*optlist)

Fill a Textline or Textflow Block with variable data according to its properties.

page A valid PDF page handle for a page containing PDFlib Blocks. The input PDF page with Blocks must have been placed on the page earlier, either directly with PDF fit\_pdi\_page(), indirectly in a table cell with PDF fit\_table(), or as contents of a PDF Block with PDF fill pdfblock().

**blockname** (Name string) Name of the Block.

**text** (Content string) The text to be filled into the Block, or an empty string if the default text (as defined by Block properties) is to be used. If the *textflowhandle* option is supplied and contains a valid Textflow handle this parameter will be ignored.

*len* (C language binding only) Length of *text* (in bytes). If *len* = *o* a null-terminated string must be provided.

*optlist* An option list specifying text Block filling options. The following options are supported:

- ► General option: *errorpolicy* (see Table 2.1)
- ► Rectangle options for Block filling functions according to Table 11.1: Rect, Status, backgroundcolor, bordercolor, linewidth
- ► Fitting options (see Section 6.1, »Object Fitting«, page 123)
- ► Textline Blocks, i.e. the *textflow* property or option is *false*: all Textline options (see Section 5.1, »Single-Line Text with Textlines«, page 89)
- ► Textflow Blocks, i.e. the *textflow* property or option is *true*: all options for *PDF\_add/create\_textflow()* (see Section 5.2, »Multi-Line Text with Textflows«, page 95) and all options for *PDF\_fit\_textflow()* (see Table 5.12)
- ► Text Block options according to Table 11.2: textflow, textflowhandle
- ► Option for default contents: defaulttext (see PDFlib Tutorial)

Returns

-1 (in PHP: o) if the named Block doesn't exist on the page, the Block cannot be filled (e.g. due to font problems), the Block has wrong type, or the Block requires a newer PPS version for processing; 1 if the Block could be processed successfully. If the *textflowhandle* option is supplied a valid Textflow handle is returned which can be used in subsequent calls. If the property *Status* has the value *ignore*, a handle to an empty Textflow is returned if *textflowhandle=-1*, otherwise the supplied Textflow handle is returned without modifying the Textflow (since no output is created).

If the PDF document is found to be corrupt, this function will either throw an exception or return -1 subject to the *errorpolicy* option.

Details

The supplied text will be formatted into the Block, subject to the Block's properties. If *text* is empty the function will use the Block's default text if available (unless *Status=ignoredefault*), and silently return otherwise. This may be useful to take advantage of other Block properties, such as fill or stroke color.

Font selection: If neither the *font* option is supplied nor implicit font loading based on options is used, the font will be implicitly loaded based on the Block properties. Since the encoding for the font can only be specified as an option, but not as a Block property it will be set as follows by default:

- ► builtin if the font is a symbolic font and charref=false and (only relevant for non-Unicode aware languages) textformat=auto or bytes.
- ► unicode otherwise.

It is recommended to avoid the *encoding*, *charref* and *textformat* options if *defaulttext* is to be used.

Special care should be taken regarding the *embedding* option: if the font is implicitly loaded based on Block properties it will not automatically be embedded. If font embedding is desired the *embedding* option must be specified.

Linking Textflow Blocks: If a Textflow doesn't fit into a Block, the *textflowhandle* option can be used to connect multiple Blocks to a chain so that they hold multiple parts of the same Textflow:

- ► In the first call a value of -1 (in PHP: 0) must be supplied. The Textflow handle created internally is returned by *PDF fill textblock()*, and must be stored by the user.
- ► In the next call the Textflow handle returned in the previous step can be supplied to the *textflowhandle* option (the text supplied in the *text* parameter is ignored in this case, and should be empty). The Block is filled with the remainder of the Textflow.
- ► This process can be repeated with more Textflow Blocks.
- ► The returned Textflow handle can be supplied to PDF\_info\_textflow() in order to determine the results of Block filling, e.g. the end position of the text.

This process can be repeated an arbitrary number of times. The user is responsible for deleting the Textflow handle with *PDF* delete textflow() at the end.

PDF/UA Block decoration, i.e. ruling and shading created according to the backgroundcolor, bordercolor, linewidth properties is automatically tagged as Artifact.

Table 11.2 Additional options for PDF\_fill\_textblock()

	· · · · · · · · · · · · · · · · · · ·
option	description
textflow	(Boolean) Control single- or multiline processing. This property can be used to switch between Textline and Textflow Blocks:
	false Text can span a single line and will be processed with PDF_fit_textline().
	<b>true</b> Text can span multiple lines and will be processed with PDF_fit_textflow().
	The default depends on the Block type: true for Textflow Blocks, and false for Textline Blocks
textflow- handle	(Textflow handle; only for PDF_fill_textblock() with textflow=true) This option can be used for Text-flow Block chaining. For the first Block in a chain of Blocks a value of -1 (in PHP: 0) must be supplied; the value returned by this function can be supplied as Textflow handle in subsequent calls for other Blocks in the chain. This option will change the default of fitmethod to clip. Note that all properties in the Text Preparation, Text Formatting and Appearance property groups of the Block will be ignored if textflow-handle is supplied since the corresponding values used for creating the Textflow will be applied.

# 11.3 Image Blocks

C++ Java C# int fill\_imageblock(int page, String blockname, int image, String optlist)

Perl PHP int fill\_imageblock(int page, string blockname, int image, string optlist)

C int PDF\_fill\_imageblock(PDF \*p, int page, const char \*blockname, int image, const char \*optlist)

Fill an image Block with variable data according to its properties.

page A valid PDF page handle for a page containing PDFlib Blocks. The input PDF page with Blocks must have been placed on the page earlier, either directly with PDF fit\_pdi\_page(), indirectly in a table cell with PDF fit\_table(), or as contents of a PDF Block with PDF fill\_pdfblock().

blockname (Name string) Name of the Block.

*image* A valid image handle for the image to be filled into the Block, or -1 if the default image (as defined by Block properties) is to be used.

*optlist* An option list specifying image Block filling options. The following options are supported:

- ► General option: *errorpolicy* (see Table 2.1)
- ► Rectangle options for Block filling functions according to Table 11.1: Rect, Status, backgroundcolor, bordercolor, linewidth
- ► Fitting options (see Section 6.1, »Object Fitting«, page 123)
- ▶ Options for image processing according to Table 9.3
- ► Option for default contents: defaultimage (see PDFlib Tutorial)

-1 (in PHP: o) if the named Block doesn't exist on the page, the Block cannot be filled, the Block has wrong type, or the Block requires a newer PPS version for processing; 1 if the Block could be processed successfully. Use PDF\_get\_errmsg() to get more information about the nature of the problem.

Details The image referred to by the supplied image handle will be placed in the Block, subject to the Block's properties. If *image* is -1 (in PHP: o) the function will use the Block's default image if available (unless Status=iqnoredefault), and silently return otherwise.

If the PDF document is found to be corrupt, this function will either throw an exception or return -1 subject to the *errorpolicy* option.

PDF/UA All raster images must be tagged as Artifact or Figure with a preceding call to PDF\_begin\_item().

Block decoration, i.e. ruling and shading created according to the *backgroundcolor*, *bordercolor*, *linewidth* properties is automatically tagged as *Artifact*.

# 11.4 PDF Blocks

C++ Java C# int fill\_pdfblock(int page, String blockname, int contents, String optlist)

Perl PHP int fill\_pdfblock(int page, string blockname, int contents, string optlist)

C int PDF\_fill\_pdfblock(PDF \*p, int page, const char \*blockname, int contents, const char \*optlist)

Fill a PDF Block with variable data according to its properties.

page A valid PDF page handle for a page containing PDFlib Blocks. The input PDF page with Blocks must have been placed on the page earlier, either directly with PDF fit\_pdi\_page(), indirectly in a table cell with PDF fit\_table(), or as contents of a PDF Block with PDF fill\_pdfblock().

blockname (Name string) Name of the Block.

**contents** A valid PDF page handle for the PDF page to be filled into the Block, or -1 if the default PDF page (as defined by Block properties) is to be used.

*optlist* An option list specifying PDF Block filling options. The following options are supported:

- ► General option: *errorpolicy* (see Table 2.1))
- ► Rectangle options for Block filling functions according to Table 11.1: Rect, Status, backgroundcolor, bordercolor, linewidth
- ► Fitting options (see Section 6.1, »Object Fitting«, page 123)
- ► Options for page processing according to Table 9.3
- ► Options for default contents: defaultpdf, defaultpdfpage (see PDFlib Tutorial)

-1 (in PHP: o) if the named Block doesn't exist on the page, the Block cannot be filled, the Block has wrong type, or the Block requires a newer PPS version for processing; 1 if the Block could be processed successfully. Use PDF\_get\_errmsg() to get more information about the nature of the problem.

Details The PDF page referred to by the supplied page handle contents will be placed in the Block, subject to the Block's properties. If contents is -1 (in PHP: o) the function will use the Block's default PDF page if available (unless Status=ignoredefault), and silently return otherwise.

If the PDF document is found to be corrupt, this function will either throw an exception or return -1 subject to the *errorpolicy* option.

PDF/UA Block decoration, i.e. ruling and shading created according to the backgroundcolor, bordercolor, linewidth properties is automatically tagged as Artifact.

# 11.5 Graphics Blocks

C++ Java C# int fill\_graphicsblock(int page, String blockname, int contents, String optlist)

Perl PHP int fill\_graphicsblock(int page, string blockname, int contents, string optlist)

C int PDF\_fill\_graphicsblock(PDF\*p, int page, const char \*blockname, int contents, const char \*optlist)

Fill a graphics Block with variable data according to its properties.

page A valid PDF page handle for a page containing PDFlib Blocks. The input PDF page with Blocks must have been placed on the page earlier, either directly with PDF\_fit\_pdi\_page(), indirectly in a table cell with PDF\_fit\_table(), or as contents of a PDF Block with PDF\_fill\_pdfblock().

blockname (Name string) Name of the Block.

*graphics* A valid graphics handle for the graphics to be filled into the Block, or -1 if the default graphics (as defined by Block properties) is to be used.

*optlist* An option list specifying graphics Block filling options. The following options are supported:

- ► General option: *errorpolicy* (see Table 2.1)
- ► Rectangle options for Block filling functions according to Table 11.1: Rect, Status, backgroundcolor, bordercolor, linewidth
- ► Fitting options (see Section 6.1, »Object Fitting«, page 123)
- ► Options for graphics processing according to Table 9.3
- ► Option for default contents: defaultgraphics (see PDFlib Tutorial)

-1 (in PHP: o) if the named Block doesn't exist on the page, the Block cannot be filled, the Block has wrong type, or the Block requires a newer PPS version for processing; 1 if the Block could be processed successfully. Use PDF\_get\_errmsg() to get more information about the nature of the problem.

Details The graphics referred to by the supplied graphics handle will be placed in the Block, subject to the Block's properties. If graphics is -1 (in PHP: 0) the function will use the Block's default graphics if available (unless Status=ignoredefault), and silently return otherwise.

If the PDF document is found to be corrupt, this function will either throw an exception or return -1 subject to the *errorpolicy* option.

PDF/UA Block decoration, i.e. ruling and shading created according to the backgroundcolor, bordercolor, linewidth properties is automatically tagged as Artifact.

# 12 Interactive Features

# 12.1 Bookmarks

C++ Java C# int create\_bookmark(String text, String optlist)

Perl PHP int create bookmark(string text, string optlist)

C int PDF create bookmark(PDF \*p, const char \*text, int len, const char \*optlist)

Create a bookmark subject to various options.

text (Hypertext string) Text for the bookmark.

**len** (C language binding only) Length of text (in bytes). If len = o a null-terminated string must be provided.

*optlist* An option list specifying the bookmark's properties. The following options can be used:

- ► General options: *errorpolicy* (see Table 2.1), *hypertextencoding and hypertextformat* (see Table 2.3)
- ► Bookmark control options according to Table 12.1: action, destination, destiname, fontstyle, index, item, open, parent, textcolor

Returns A handle for the generated bookmark, which may be used with the *parent* option in subsequent calls.

Details This function adds a PDF bookmark with the supplied text. Unless the destination option is specified the bookmark points to the current page (or the least recently generated page if used in document scope, or the first page if used before the first page).

Creating bookmarks sets the openmode option of PDF\_begin/end\_document() to bookmarks unless another mode has explicitly been set.

PDF/UA Creating bookmarks is recommended for PDF/UA-1.

Scope document, page

Table 12.1 Options for PDF\_create\_bookmark()

option	description
action	(Action list) List of bookmark actions for the following event (default: GoTo action with the target specified in the destination option):  activate Actions to be performed when the bookmark is activated. All types of actions are permitted.
destination	(Option list; will be ignored if an activate action has been specified) Option list specifying the bookmark destination according to Table 12.10. Default: {type fitwindow page 0} if destination, destname, and action are absent.
destname	(Hypertext string; may be empty; will be ignored if the destination option has been specified) Name of a destination which has been defined with PDF_add_nameddest(). Destination or destname actions will be dominant over this option. If destname is an empty string (i.e. {}) and neither destination nor action are specified, the bookmark won't have any action. This may be useful for separator bookmark.
fontstyle	(Keyword) Specifies the font style of the bookmark text: normal, bold, italic, bolditalic. Default: normal

Table 12.1 Options for PDF\_create\_bookmark()

option	description
index	(Integer) Index where to insert the bookmark within the parent. Values between o and the number of bookmarks of the same level will be used to insert the bookmark at that specific location within the parent. The value -1 can be used to insert the bookmark as the last one on the current level. Default: -1. However, for inserted or resumed pages bookmarks will be placed as if all pages had been generated in their physical order (i.e. the bookmarks reflect the page order).
item	(Item handle or keyword; the handle must not refer to an active structure element, but not to an inline or pseudo element; only for Tagged PDF) Handle for a structure item which will be associated with the bookmark. The value o always refers to the structure tree root. The value -1 and the equivalent keyword current refer to the currently active element.
open	(Boolean) If false, subordinate bookmarks will not be visible. If true, all children will be folded out. Default: false
parent	(Bookmark handle) The new bookmark will be specified as a subordinate of the bookmark specified in the handle. If parent=0 a new top-level bookmark will be created. Default: o
textcolor	(Color) Specifies the color of the bookmark text. Supported color spaces: none, gray, rgb.  Default: rgb {0 0 0} (=black)

# 12.2 Annotations

C++ Java C# void create\_annotation(double llx, double lly, double urx, double ury, String type, String optlist)

Perl PHP create\_annotation(float llx, float lly, float urx, float ury, string type, string optlist)

C void PDF\_create\_annotation(PDF \*p,

double llx, double lly, double urx, double ury, const char \*type, const char \*optlist)

Create an annotation on the current page.

*Ilx, Ily, urx, ury* x and y coordinates of the lower left and upper right corners of the annotation rectangle in default coordinates (if the *usercoordinates* option is *false*) or user coordinates (if it is *true*). Acrobat will align the upper left corner of the annotation at the upper left corner of the specified rectangle.

Note that annotation coordinates are different from the parameters of the PDF\_rect() function. While PDF\_create\_annotation() expects parameters for two corners directly, PDF\_rect() expects the coordinates of one corner, plus width and height values. If the usematchbox option has been specified, ||Ix/|Iy/urx/ury| will be ignored.

*type* The annotation type according to Table 12.2. Markup annotations are marked in the table since certain options apply only to markup annotations.

Table 12.2 Annotation types

type	notes; options specific for this type (in addition to general options)
3D	(PDF 1.6) 3D model: 3Dactivate, 3Ddata, 3Dinteractive, 3Dshared, 3Dinitialview
Caret <sup>1</sup>	(PDF 1.5; the Caret annotation is usually associated with a Popup annotation which references the Caret annotation via parentname): rectdiff, symbol
Circle <sup>1</sup>	cloudy, createrichtext, inreplyto, interiorcolor, replyto
File- Attachment <sup>1</sup>	attachment, calloutline, createrichtext, iconname, inreplyto, replyto
FreeText <sup>1</sup>	alignment, calloutline, cloudy, createrichtext, endingstyles, fillcolor, font, fontsize, inreplyto, orientate, replyto
Highlight <sup>1</sup>	createrichtext, inreplyto, polylinelist, replyto
Ink¹	createrichtext, inreplyto, polylinelist, replyto
Line <sup>1</sup>	captionoffset, captionposition, createrichtext, endingstyles, interiorcolor, inreplyto, leaderlength, leaderoffset, line, showcaption, replyto
Link	destination, destname, highlight
Movie	(Movie annotation; deprecated in PDF 2.0; use type=RichMedia instead) attachment, movieposter, playmode, showcontrols, soundvolume, windowposition, windowscale
Polygon <sup>1</sup>	(PDF 1.5; vertices connected by straight lines): cloudy, createrichtext, inreplyto, polylinelist, replyto
PolyLine <sup>1</sup>	(PDF 1.5; similar to polygons, except that the first and last vertices are not connected) createrichtext, endingstyles, inreplyto, interiorcolor, polylinelist, replyto
Рорир	open, parentname
RichMedia	(PDF 1.7ext3) richmedia

Table 12.2 Annotation types

type	notes; options specific for this type (in addition to general options)
Square <sup>1</sup>	cloudy, createrichtext, inreplyto, interiorcolor, replyto
Squiggly <sup>1</sup>	(squiggly-underline annotation) createrichtext, inreplyto, polylinelist, replyto
Stamp <sup>1</sup>	createrichtext, iconname, inreplyto, orientate, replyto
StrikeOut <sup>1</sup>	createrichtext, inreplyto, polylinelist, replyto
Text <sup>1</sup>	(In Acrobat this type is called sticky note) createrichtext, iconname, inreplyto, open, replyto
Underline <sup>1</sup>	createrichtext, inreplyto, polylinelist, replyto

<sup>1.</sup> Markup annotation; this is relevant for the createrichtext option.

### **optlist** An option list specifying annotation properties:

- ► General option: *hypertextencoding* (see Table 2.3)
- ► The following common options according to Table 12.3 are supported for all annotation types:
  - action, annotcolor, borderstyle, cloudy, contents, createdate, custom, dasharray, datestring, display, layer, linewidth, locked, lockedcontents, name, opacity, popup, readonly, rotate, subject, template, title, usematchbox, usercoordinates, zoom
- ► The following type-specific options according to Table 12.3 are supported only for some annotation types according to Table 12.2: alignment, calloutline, captionoffset, captionposition, createrichtext, destname, endingstyles, fillcolor, font, fontsize, highlight, iconname, inreplyto, interiorcolor, leaderlength, leaderoffset, line, movieposter, open, orientate, parentname, playmode, polylinelist, rectdiff, replyto, showcaption, showcontrols, soundvolume, symbol, windowposition, windowscale
- ► Options for *type=3D* according to Table 13.4: 3Dactivate, 3Ddata, 3Dinteractive, 3Dshared, 3Dinitialview
- ► The richmedia option for type=RichMedia according to Table 13.4 with related suboptions in Table 13.7.
- ► Option for abbreviated structure element tagging according to Table 14.5: tag
- Details In tagged PDF mode this function automatically creates a suitable OBJR element for the generated annotation. The user must create a corresponding Link or Annot container element (see PDFlib Tutorial) before calling this function.
- *PDF/A* PDF/A-1: only the following annotation types are allowed:
- Circle, FreeText, Highlight, Ink, Line, Link, Popup, Square, Squiggly, Stamp, StrikeOut, Text, Underline PDF/A-2/3: only *type=Link* is allowed.

Some options are restricted, see Table 12.3.

- PDF/X Annotations are only allowed if they are positioned completely outside of the BleedBox (or TrimBox/ArtBox if no BleedBox is present). PDF/X-1a/3: the annotation type *FileAttachment* is not allowed.
- PDF/UA A non-grouping structure element must be created with PDF begin item() or the tag option when this function is called to create a visible annotation.

The option contents or the option tag with the suboption Actual Text must be supplied for visible annotations.

Table 12.3 Options for PDF create annotation()

Table 12.3 Opti	ions for PDF_create_annotation()	
option	description	
action	(Action list) List of annotation actions for the following events (default: empty list). All types of actions are permitted:  activate (Only for type=Link) Actions to be performed when the annotation is activated.  close (PDF 1.5) Actions to be performed when the page containing the annotation is closed.  open (PDF 1.5) Actions to be performed when the page containing the annotation is opened.  invisible (PDF 1.5) Actions to be performed when the page containing the annotation is no longer visible.  visible (PDF 1.5) Actions to be performed when the page containing the annotation becomes visible.	
alignment	(Keyword; only for type=FreeText) Alignment of text in the annotation: left, center, or right. Default: left	
annotcolor	(Color) The color of the background of the annotation's icon when closed, the title bar of the annotation's pop-up window, and the border of a link annotation. Supported color spaces: none (not for type=Square, Circle), gray, rgb, and (in PDF 1.6) cmyk. Default: white for type=Square, Circle, otherwise none PDF/A-1: this option can only be used if an RGB output intent has been specified, and gray or rgb color must be used.	
attachment	(Asset handle; only for type=FileAttachment and Movie; required) File attachment which has been loaded with PDF_load_asset() and type=attachment. Supported suboptions: see Table 13.6.  For type=FileAttachment: the file associated with the annotation  For type=Movie: the media file in one of the following formats: AVI or QuickTime movie, WAV or AIFF sound. Note that the attachment must have been loaded with type=Attachment and external=true in PDF_load_asset().	
borderstyle	(Keyword) Style of the annotation border or the line of the annotation types Polygon, PolyLine, Line, Square, Circle, Ink: solid, beveled, dashed, inset, or underline. Note that the beveled, inset, and underline styles do not work reliably in Acrobat. Default: solid	
calloutline	(List of four or six floats; PDF 1.6; only for type=FreeText) List of 4 or 6 float values specifying a callout line attached to the FreeText annotation. Six numbers $\{x1\ y1\ x2\ y2\ x3\ y3\}$ represent the starting, knee point, and end coordinates of the line. Four numbers $\{x1\ y1\ x2\ y2\}$ represent the starting and end coordinates of the line. The coordinates will be interpreted in default coordinates (if the usercoordinates option is false) or user coordinates (if it is true). The start point will be decorated with the symbol specified in the first keyword of the endingstyles option.	
captionoffset	(2 Floats; only for type=Line; PDF 1.7) The offset of the caption text from its normal position. The first value specifies the horizontal offset along the annotation line from its midpoint, with a positive value indicating offset to the right and a negative value indicating offset to the left. The second value specifies the vertical offset perpendicular to the annotation line, with a positive value indicating a shift up and a negative value indicating a shift down. Default: {0, 0}, i.e. no offset from the normal position	
caption- position	(Keyword; only for type=Line; PDF 1.7) The annotation's caption position. This option will be ignored if showcaption=false. Supported keywords (default: Inline):  Inline The caption will be centered inside the line.  Top The caption will be positioned on top of the line.	
cloudy	(Float; only for type=Circle, FreeText, Polygon, and Square; PDF 1.5) Specifies the intensity of the »cloud« effect used to render the polygon. Possible values are o (no effect), 1, and 2. If this option is used the borderstyle option will be ignored. Default: o	

Table 12.3 Opt	ions for PDF_create_annotation()		
option	description		
contents	(String for type=FreeText, otherwise Hypertext string with a maximum length of 65535 bytes; PDF/UA-1: required if no ActualText is supplied in the tag option, and always required for type=Link) Text to be displayed for the annotation or (if the annotation does not display text) an alternate description of its contents in human-readable form. Carriage return or line feed characters can be used to force a new paragraph. PDF/A-1a/2a/3a: recommended for annotations which do not display text.		
createdate	(Boolean; PDF 1.5) If true, a date/time entry is created for the annotation. Default: true for Markup annotations, false otherwise		
createrich- text	(Option list; only for markup annotations; option contents must be empty; PDF 1.5) Create rich text contents from a Textflow. This may be useful to generate formatted text for annotations. Supported suboptions:		
	textflow  (Textflow handle) A Textflow which will be attached to the annotation as rich text. Color specifications in the Textflow must use only grayscale or RGB colors. If the Textflow handle has been supplied to PDF_fit_textflow/table() before the call to PDF_create_annotation() only the remaining text is used for the annotation. If no more text is available the Textflow is restarted from the beginning. Using a Textflow for an annotation does not affect subsequent calls to PDF_fit_textflow/table().		
	userunit (Keyword) Measurement unit for scalar values (e.g. firstlinedist, fontsize): cm (centimeter), in (inches), mm (millimeters), or pt (points). Default: pt		
	The following Textflow options are honored when creating rich text; all others are ignored:		
	nextline, alignment, fillcolor, underline, strikeout, font, fontsize, textrise, text formatting options		
	Note: setting font and alignment doesn't have the expected effect in Acrobat.		
custom	(List of option lists; only for advanced users) This option can be used to insert an arbitrary number of private entries in the annotation dictionary, which may be useful for specialized applications such as inserting processing instructions for digital printing machines. Using this option requires knowledge of the PDF file format and the target application. Supported suboptions:		
	<b>key</b> (String; required) Name of the dictionary key (excluding the / character). Any non-standard PDF key can be specified, as well as the following standard keys: Contents, Name (option iconname), NM (option name), and Open. The corresponding options will be ignored in this case.		
	type (Keyword; required) Type of the corresponding value, which must be one of boolean, name, or string		
	value (Hypertext string if type=string, otherwise string; required) Value as it will appear in the PDF output; PDFlib will automatically apply any decoration required for strings and names.		
dasharray	(List of two non-negative floats; only for borderstyle=dashed). The lengths of dashes and gaps for a dashed border in default units (see Table 7.1). Default: 3 3		
datestring	(String; forces createdate=true) PDF date string with the desired creation date for the annotation. The date string is written unmodified to the annotation dictionary. It is an error to supply an invalid date string. Default (only relevant if createdate=true: the current date		
destination	(Option list; only for type=Link; will be ignored if an activate action has been specified) Option list according to Table 12.10 defining the destination to jump to		
destname	(Hypertext string; only for type=Link; will be ignored if the destination option has been specified) Name of a destination which has been defined with PDF_add_nameddest(). Actions created with the destination or destname options of PDF_create_action() are dominant over this option.		
display	(Keyword; will be forced to visible in PDF/A) Visibility on screen and paper: visible, hidden, noview, noprint. Default: visible		

### Table 12.3 Options for PDF create annotation()

Table 12.3 Opti	ions for PDF_create_annotation()
option	description
endingstyles	(Keyword list; only for type=FreeText, Line, PolyLine) A list with two keywords specifying the line ending styles. The second keyword will be ignored for type=FreeText (default: {none none}): none, square, circle, diamond, openarrow, closedarrow Additionally for PDF 1.5: butt, ropenarrow, rclosedarrow Additionally for PDF 1.6: slash
filename	Deprecated, use attachment
fillcolor	(Color; only for type=FreeText) Fill color of the text. Supported color spaces are none, gray, rgb, and (in PDF 1.6) cmyk. Default: {gray 0} (=black) PDF/A-1: this option can only be used if an RGB output intent has been specified, and gray or rgb color must be used.
font	(Font handle; only for type=FreeText; required) Specifies the font to be used for the annotation.
fontsize	(Fontsize; only for type=FreeText; required) The font size in default or user coordinates depending on the usercoordinates option. The value o or keyword auto means that Acrobat adjusts the fontsize to the rectangle.
highlight	(Keyword; only for type=Link) Highlight mode of the annotation when the user clicks on it: none, invert, outline, push. Default: invert
iconname	(String; only for type=Text, Stamp, FileAttachment) Name of an icon to be used in displaying the annotation (to create an annotation without any visible icon set opacity=0):  For type=Text (default: note):  comment , key , note , help , newparagraph , paragraph , insert   For type=Stamp, but note that these don't work reliably in Adobe Reader; the template option is recommended instead (default: draft):  approved, experimental, notapproved, asis, expired, notforpublicrelease, confidential, final, sold, departmental, forcomment, topsecret, draft, forpublicrelease  For type=FileAttachment (default: pushpin):
	graph 🛅 , pushpin 🗯 , paperclip 🚦 , tag 🚗
	The template option can be used to create custom icons.
inreplyto	(Hypertext string; PDF 1.5; only for markup annotations; required if the replyto option is supplied) The name of the annotation (see option name) that this annotation is in reply to. Both annotations must be on the same page of the document. The relationship between the two annotations must be specified by the replyto option.
interiorcolor	(Color; only for type=Line, PolyLine, Square, Circle) The color for the annotation's line endings, rectangle, or ellipse, respectively. Supported color spaces are none, gray, rgb, and (in PDF 1.6) cmyk. Default: none PDF/A-1: this option can only be used if an RGB output intent has been specified, and gray or rgb color must be used.
layer	(Layer handle; PDF 1.5) Layer to which the annotation will belong. The annotation will only be visible if the corresponding layer is visible.

Table 12.3 Options for PDF_create_annotation()		
option	description	
leaderlength	(List with one or two floats; the second float must not be negative; only for type=Line; PDF 1.6) The length of leader lines in default coordinates (if the usercoordinates option is false) or user coordinates (if it is true). Leader lines are auxiliary lines which are drawn from each endpoint of the line perpendicular to the line itself. The length is specified by two numbers (default: {0 0}):	
	The first number is the extension from each endpoint of the line perpendicular to the line itself. A positive value means that the leader lines appear in the direction that is clockwise when traversing the line from its start point to its end point (as specified by the line option); a negative value indicates the opposite direction.	
	The second value, which can be omitted, represents the length of leader line extension which is drawn on the opposite side of the line. A positive value is ignored if the first value is o.	
leaderoffset	(Non-negative float; only for type=Line; PDF 1.7) The length of the leader line offset, which is the amount of empty space between the endpoints of the annotation and the beginning of the leader lines in default coordinates (if the usercoordinates option is false) or user coordinates (if it is true). Default: o	
line	(Line; only for type=Line; required) A list of four numbers x1, y1, x2, y2 specifying the start and end points of the line in default coordinates (if the usercoordinates option is false) or user coordinates (if it is true).	
linewidth	(Integer) Width of the annotation border or the line of the annotation types Line, PolyLine, Polygon, Square, Circle, Ink in default units (=points). If linewidth=0 the border will be invisible. Default: 1	
locked	(Boolean) If true, the annotation properties (e.g. position and size) cannot be edited in Acrobat. However, the contents can still be modified. Default: false	
locked- contents	(Boolean; PDF 1.7) If true, the annotation contents cannot be edited in Acrobat. However, the annotation can still be deleted or properties changed (e.g. position and size) Default: false	
mimetype	Deprecated, use attachment	
movieposter	(Keyword; only for type=Movie) Keyword which specifies a poster image representing the movie on the page. Supported keywords: auto (the poster image will be retrieved from the movie file), none (no poster will be displayed). Default: none	
name	(Hypertext string) Name uniquely identifying the annotation. The name is necessary for some actions, and must be unique on the page. Default: none	
opacity	(Float or percentage; not for PDF/A-1) The constant opacity value (0-1 or 0%-100%) to be used in painting the annotation. Default: 1	
open	(Boolean; only for type=Text, Popup) If true, the annotation will initially be open. Default: false	
orientate	(Keyword; only for type=FreeText, Stamp) Specifies the desired orientation of the annotation within its rectangle. Supported keywords: north (upright), east (pointing to the right), south (upside down), west (pointing to the left). Default: north	
parentname	(String; only for type=PopUp) Name of the parent annotation for the popup annotation. If this option is supplied, the options contents, annotcolor and title of the parent annotation override the corresponding values of the popup annotation.	
playmode	(Keyword; only for type=Movie) The mode for playing the movie or sound. Supported keywords: once (play once and stop), open (play and leave the movie controller bar open), repeat (play repeatedly from beginning to end until stopped), palindrome (play continuously forward and backward until stopped). Default: once	

Table 12.3 Options for PDF create annotation()

Table 12.3 Opti	ions for PDF_create_annotation()	
option	description	
polylinelist	(List containing one or more polylines or quadrilaterals; only for type=Polygon, PolyLine, Ink, Highlight, Underline, Squiggly, Strikeout). The coordinates will be interpreted in default coordinates (if the usercoordinates option is false) or user coordinates (if it is true). Default: a polyline connecting the vertices of the annotation rectangle.  type=Polygon, PolyLine, Ink  A single list containing a polyline with n segments (minimum: n=2).  others  The list contains n sublists with 8 float values each, specifying n quadrilaterals (minimum: n=1). Each quadrilateral encompasses a word or group of contiguous words in the text underlying the annotation. The quadrilaterals must be provided in zigzag order (top right, top left, lower right, lower left).	
рорир	(String) Name of a PopUp annotation for entering or editing the text associated with this annotation. Default: none	
readonly	(Boolean) If true, do not allow the annotation to interact with the user. The annotation may be displayed or printed, but should not respond to mouse clicks or change its appearance in response to mouse motions. Default: false	
rectdiff	(Rectangle; only for type=Caret) Four non-negative numbers which describe the difference between the annotation rectangle and the boundaries of the underlying caret.	
replyto	(Keyword; PDF 1.6; only for markup annotations) Specifies the relationship (the reply type) between this annotation and the one specified by the inreplyto option. Supported keywords (default: reply):  reply  The annotation must be considered a reply to the annotation specified by inreplyto.  The annotation must be grouped with the annotation specified by inreplyto.	
richmedia	(Option list; required for type=RichMedia) Rich media options according to Table 13.7	
rotate	(Boolean; must not be set to true for text annotations in PDF/A) If true, rotate the annotation to match the rotation of the page. Otherwise the annotation's rotation will remain fixed. This option will be ignored for the icons of text annotations. Default: false for text annotations in PDF/A, otherwise true	
showcaption	(Boolean; only for type=Line; PDF 1.6) If true, the text specified in the contents or createrichtext options will be replicated as a caption in the appearance of the line. Default: false	
showcontrols	(Boolean; only for type=Movie) If true a controller bar while playing the movie or sound will be displayed. Default: false	
soundvolume	(Float; only for type=Movie) The initial sound volume at which to play the movie, in the range -1.0 to 1.0. Higher values denote greater volume; negative values mute the sound. Default: 1.0	
subject	(Hypertext string; PDF 1.5) Text representing a short description of the subject being addressed by the annotation. Default: none	
symbol	(Keyword; only for type=Caret) Type of the caret symbol (default: none):  paragraph paragraph symbol  none no symbol	

### option

#### description

### template

(Option list) Visual appearance of the annotation for one or more states. This may be useful e.g. for custom stamps. Supported suboptions:

### normal/rollover/down

entire

(Template handle or keyword) Template which will be used for the annotation's normal, mouse rollover, or mouse button down appearance, respectively. The keyword viewer instructs Acrobat to create the appearance when rendering the page. Default for normal: viewer; default for rollover and down: the value of normal

fitmethod (Keyword) Method to fit the template into the annotation rectangle. If fitmethod is different from entire the annotation rectangle will be adapted to the template box (default: entire):

> nofit Position the template only, without any scaling or clipping.

meet Position the template according to the position option, and scale it so that it entirely fits into the rectangle while preserving its aspect ratio. Generally at least two edges of the template will meet the corresponding edges of the rectangle.

Position the template according to the position option, and scale it such that it entirely covers the rectangle. Generally this method will distort the template.

#### position

(List of floats or keywords) One or two values specifying the position of the reference point (x, y) within the template with  $\{0 \ 0\}$  being the lower left corner of the template, and {100 100} the upper right corner. The values are expressed as percentages of the template's width and height. If both percentages are equal it is sufficient to specify a single float value. The keywords left, center, right (in x direction) or bottom, center, top (in y direction) can be used as equivalents for the values 0, 50, and 100. If only one keyword has been specified the corresponding keyword for the other direction will be added. Default: {left bottom}.

### title

(Hypertext string; recommended for movie annotations) The text label to be displayed in the title bar of the annotation's pop-up window when open and active. This string corresponds to the Author field in Acrobat. The maximum length of title is 255 single-byte characters or 126 Unicode characters. However, a practical limit of 32 characters is advised. Default: none

### usematchbox

(List of strings) The 11x/11y/uxx/uxy parameters are ignored and the named matchbox is used instead. The first element in the option list is a name string which specifies a matchbox. The second element is either an integer specifying the number of the desired rectangle, or the keyword all to specify all rectangles referring to the selected matchbox. If the second element is missing, it defaults to all.

If the matchbox itself or the specified rectangle does not exist on the current page, the function silently returns without creating any annotation. When using matchboxes to create annotations in a table cell PDF create annotation() must be called after PDF fit table() to make sure that the matchbox size has already been calculated.

### usercoordinates

(Boolean) If false, annotation coordinates and font size will be expected in the default coordinate system; otherwise the current user coordinate system will be used. Default: the value of the global usercoordinates option

### windowposition

(List of 2 floats or keywords; only for type=Movie) For floating movie windows, the relative position of the window on the screen. The two values specify the position of the floating window on the screen, with {0 0} denoting the lower left corner of the screen and {100 100} the upper right corner. The keywords left, center, right (in horizontal screen direction) or bottom, center, top (in vertical screen direction) can be used as equivalents for the values 0, 50, and 100. Default: {center center}

### windowscale

(Float or keyword; only for type=Movie) The zoom factor at which to play the movie in a floating window. If the option is absent, the movie will be played in the annotation rectangle. The value of this option is either a zoom factor for the movie, or the following keyword (default: option is absent, i.e. the movie is played in the annotation rectangle):

fullscreen The movie will be played using all of the available screen area.

### zoom

(Boolean; must not be set to true for text annotations in PDF/A) If true, scale the annotation to match the magnification of the page. Otherwise the annotation's size will remain fixed. This option will be ignored for the icons of text annotations. Default: false for text annotations in PDF/A, otherwise true

### 12.3 Form Fields

Cookbook A full code sample can be found in the Cookbook topic webserver/starter\_webform.

C++ Java C# void create\_field(double llx, double lly, double urx, double ury,
String name, String type, String optlist)

Perl PHP create\_field(float llx, float lly, float urx, float ury, string name, string type, string optlist)

C void PDF\_create\_field(PDF \*p, double llx, double lly, double urx, double ury,

const char \*name, int len, const char \*type, const char \*optlist)

Create a form field on the current page subject to various options.

*Ilx, Ily, urx, ury* x and y coordinates of the lower left and upper right corners of the field rectangle in default coordinates (if the *usercoordinates* option is *false*) or user coordinates (if it is *true*).

Note that form field coordinates are different from the parameters of the PDF\_rect() function. While PDF\_create\_field() expects coordinates for two corners directly, PDF\_rect() expects the coordinates of one corner, plus width and height values.

**name** (Hypertext string) The form field name, possibly prefixed with the name(s) of one or more groups which have been created with <code>PDF\_create\_fieldgroup()</code>. Group names must be separated from each other and from the field name by a period ».« character. Field names must be unique on a page, and must not end in a period ».« character.

**len** (C language binding only) Length of text (in bytes). If len = o a null-terminated string must be provided.

*type* The field type according to Table 12.4.

### Table 12.4 Form field types

Tuble 12.14 Tollin Jielu Eypes		
type	icon	Options specific for this type (in addition to general options)
pushbutton	ОK	buttonlayout, caption, captiondown, captionrollover, charspacing, fitmethod, icon, icondown, iconrollover, position, submitname
checkbox	✓	currentvalue, itemname
radiobutton	<b>©</b>	buttonstyle, currentvalue, itemname, toggle, unisonselect  The name must be prefixed with a group name since radio buttons must always belong to a group. For all other field types group membership is optional.
listbox	≣≑	charspacing, currentvalue, itemnamelist, itemtextlist, multiselect, sorted, topindex
combobox		commitons elect, charspacing, current value, editable, itemnamelist, itemtextlist, sorted, spell check
textfield	ŢŢ	comb, charspacing, currentvalue, fileselect, maxchar, multiline, password, richtext, scrollable, spellcheck
	0123	Text fields are also used for barcodes: barcode
signature	X_	charspacing, lockmode

optlist An option list specifying field properties:

- ► General options: errorpolicy (see Table 2.1), hypertextencoding and hypertextformat (see Table 2.3)
- Options for field properties according to Table 12.5. The following options are supported for all field types: action, alignment, backgroundcolor, barcode, bordercolor, borderstyle, calcorder, dasharray, defaultvalue, display, exportable, fieldtype, fillcolor, font, fontsize, highlight, layer, linewidth, locked, orientate, readonly, required, strokecolor, taborder, tooltip, user-
- ► The options listed in Table 12.4 are supported for specific field types. They are also detailed in Table 12.5.
- ► (Not for *PDF\_create\_fieldgroup()*) Option for abbreviated structure element tagging according to Table 14.5: *tag*

Details The tab order of the fields on the page (the order in which they receive the focus when the tab key is pressed) is determined by the order of calls to PDF\_create\_field() by default, but a different order can be specified with the taborder option. The tab order can not be modified after creating the fields. However, this behavior can be overridden with the taborder option of PDF\_begin/end\_page\_ext().

In Acrobat it is possible to assign a format (number, percentage, etc.) to text fields. However, this is not specified in the PDF standard, but implemented with custom Java-Script. You can achieve the same effect by attaching JavaScript actions to the field which refers to the predefined (but not standardized) JavaScript functions in Acrobat (see PDFlib Tutorial).

In tagged PDF mode this function automatically creates a suitable *OBJR* element for the generated form field. The user must create the corresponding *Form* container element (see PDFlib Tutorial) before calling this function.

Fonts and the associated encodings for use in form fields must be selected with care to work around restrictions in Acrobat. Some recommendations:

- ► The font should be installed on the viewing machine if possible.
- Type 1 fonts except core fonts should be loaded with an 8-bit encoding; encoding= unicode should be avoided.
- ➤ TrueType and OpenType fonts should be loaded with an 8-bit encoding and the option *simplefont*; *encoding=unicode* should be avoided. *encoding=builtin* can be used for symbol fonts.
- ► If Unicode encoding is required, a Unicode CMap should be used if possible (e.g. *UniGB-UTF16-H*). If *embedding=false* the option *keepnative* should be set.
- ► The encodings *pdfdoc* and *macroman* should be avoided.

*PDF/A* This function must not be called.

*PDF/X* Form fields are only allowed if they are positioned completely outside of the BleedBox (or TrimBox/ArtBox if no BleedBox is present).

PDF/UA A structure element of type Form must be created with PDF\_begin\_item() or the tag option when this function is called. The tooltip option is required.

Scope page

C++ Java C# void create\_fieldgroup(String name, String optlist)

Perl PHP create fieldgroup(string name, string optlist)

C void PDF create fieldgroup(PDF \*p, const char \*name, int len, const char \*optlist)

Create a form field group subject to various options.

**name** (Hypertext string) The name of the form field group, which may in turn be prefixed with the name of another group. Field groups can be nested to an arbitrary level. Group names must be separated with a period ».« character. Group names must be unique within the document, and must not end in a period ».« character.

**len** (C language binding only) Length of text (in bytes). If len = o a null-terminated string must be provided.

optlist An option list with field options for PDF\_create\_field()

Details Field groups are useful for mirroring the contents of a field in one or more other fields. If the name of a field group is provided as prefix for a field name created with PDF\_create\_field(), the new field becomes part of this group. All field property options provided in the optlist for a group are inherited by all fields belonging to this group.

*PDF/A* This function must not be called.

PDF/UA The tooltip option is required. The ZapfDingbats font is required for type=radiobutton and checkbox. Since all fonts must be embedded in PDF/UA, an embeddable font outline file for ZapfDingbats must be configured.

Scope any except object

option	description.		
	description		
action	(Action list) List of field actions for one or more of the following events. The activate event is allowed all field types, the other events are not allowed for type=pushbutton, checkbox, radiobutton. Defaul empty list		
	activate Actions to be performed when the field is activated.		
	<b>blur</b> Actions to be performed when the field loses the input focus.		
	<b>calculate</b> JavaScript actions to be performed in order to recalculate the value of this field when the value of another field changes.		
	close (PDF 1.5) Actions to be performed when the page containing the field is closed.		
	<b>down</b> Actions to be performed when the mouse button is pressed inside the field's area.		
	enter Actions to be performed when the mouse enters the field's area.		
	exit Actions to be performed when the mouse exits the field's area.		
	<b>focus</b> Actions to be performed when the field receives the input focus.		
	<b>format</b> JavaScript actions to be performed before the field is formatted to display its current value This allows the field's value to be modified before formatting.		
	invisible (PDF 1.5) Actions to be performed when the page containing the field is no longer visible.		
	<b>keystroke</b> JavaScript actions to be performed when the user types into a text field or combo box, or modifies the selection in a scrollable list box.		
	<b>open</b> (PDF 1.5) Actions to be performed when the page containing the field is opened.		
	<b>up</b> Actions to be performed when the mouse button is released inside the field's area (this is typically used to activate a field).		
	<b>validate</b> JavaScript actions to be performed when the field's value is changed. This allows the new value to be checked for validity.		
	visible (PDF 1.5) Actions to be performed when the page containing the field becomes visible.		
alignment	(Keyword) Alignment of text in the field: left, center, right. Default: left		
background- color bordercolor	(Color) Color of the field background or border. Supported color spaces: none, gray, rgb, cmyk. Default: none		
barcode	(Option list; only for type=textfield; implies readonly; PDF 1.7ext3) Create a barcode field according to the options in Table 12.6. The field should provide the action option with a calculate event script which determines the barcode contents based on the contents of other fields or supplies a static value: action={calculate=}.  The barcode is rendered only in Acrobat, but not Adobe Reader. Acrobat X crashes if the first field on a page is a barcode field. In order to work around this problem you must create another field before adding the barcode field. The first field may be as simple as a dummy text field with zero width and height to prevent the crash.		
borderstyle	(Keyword) Style of the field border, which is one of solid, beveled, dashed, inset, underline. Default: solid		
button- layout	(Keyword; only for type=pushbutton) The position of the button caption relative to the button icon, provided both have been specified: below, above, right, left, overlaid. Default: right		
buttonstyle	(Keyword; only for type=radiobutton and checkbox) Specifies the symbol to be used for the field: check cross, diamond, circle, star, square. Default: check		
calcorder	(Integer; only used if the field has a JavaScript action for the calculate event) Specifies the calculation der of the field relative to other fields. Fields with smaller numbers will be calculated before fields wit higher numbers. Default: 10 plus the maximum calcorder used on the current page (and 10 initially)		

Table 12.5	Options for field	properties with PDF	_create_field() and PDF	create fieldgroup()

Table 12.5 Options for field properties with PDF_create_field() and PDF_create_fieldgroup()		
option	description	
caption	(Content string; only for type=pushbutton; one of the caption or icon options must be supplied for push buttons) The caption text which is visible when the button doesn't have input focus. It is displayed with the font supplied in the font option. An empty string (i.e. caption {}) produces neither caption nor icon. Default: none	
caption- down	(Content string; only for type=pushbutton; requires highlight=push) The caption text which will be visible when the button is activated. It will be displayed with the font supplied in the font option. Default: none	
caption- rollover	(Content string; only for type=pushbutton; requires highlight=push) The caption text which will be visible when the button has input focus. It will be displayed with the font supplied in the font option. Default: none	
charspacing	(Float; not for type=radiobutton, checkbox) The character spacing for text in the field in units of the current user coordinate system. Default: o	
comb	(Boolean; only for type=textfield; PDF 1.5) If true and the multiline, fileselect, and password options are false, and the maxchar option has been supplied with an integer value, the field will be divided into a number of equidistant subfields (according to the maxchar option) for individual characters. Default: false	
commit- onselect	(Boolean; only for type=listbox, combobox; PDF 1.5) If true, an item selected in the list will be committed immediately upon selection. If false, the item will only be committed upon exiting the field. Default: false	
currentvalue	(Not for type=pushbutton, signature) The field's initial value. Type and default depend on the field type:  checkbox, radiobutton  (String) Arbitrary string other than Off means that the button is activated. The string Off means that the button is deactivated. This option should be set for the first button. Default: Off  textfield, combobox  (Content string) Contents of the field. It will be displayed with the font supplied in the font option. Default: empty  listbox  (List of integers) Indices of the selected items within itemtextlist. Default: none	
dasharray	(List of two non-negative floats; only for borderstyle=dashed). The lengths of dashes and gaps for a dashed border in default units (see Table 7.1). Default: 3 3	
defaultvalue	The field's value after a ResetForm action. Types and defaults are the same as for the currentvalue option. Exception: for listboxes only a single integer value is allowed.	
display	(Keyword) Visibility on screen and paper: visible, hidden, noview, noprint. Default: visible	
editable	(Boolean; only for type combobox) If true, the currently selected text in the box can be edited. Default: false	
exportable	(Boolean) The field will be exported when a SubmitForm action happens. Default: true	
fieldtype	(Keyword; only for PDF_create_fieldgroup()) Type of the fields contained in the group: mixed, pushbutton, checkbox, radiobutton, listbox, combobox, textfield, or signature. Unless fieldtype=mixed the group may only contain fields of the specified type. If a particular fieldtype has been specified for the group, the current value is displayed in all contained fields simultaneously, even if the fields are located on separate pages. If fieldtype=radiobutton the option unisonselect must be supplied. The options itemtextlist, itemnamelist, currentvalue and defaultvalue must be specified in the options of PDF_create_fieldgroup(), and not in the options of PDF_create_field(). Default: mixed	
fileselect	(Boolean; only for type=textfield) If true, the text in the field will be treated as a file name. Default: false	
fillcolor	(Color) Fill color for text. Supported color spaces: gray, rgb, cmyk. Default: {gray 0} (=black)	

Table 12.5 Options for field properties with PDF_create_field() and PDF_create_fieldgroup()		
option	description	
fitmethod	(Keyword; only for type=pushbutton) Method of placing a template provided with the icon, icondown, and iconrollover options within the button. Supported keywords (default: meet):  auto same as meet if the template fits into the button, otherwise clip  nofit same as clip  clip template will not be scaled, but clipped at the field border  meet template will be scaled proportionally so that it fits into the button  slice same as meet  entire template will be scaled so that it fully fits into the button	
font	(Font handle). Font to be used for the field; see Details section above regarding font and encoding restrictions and recommendations. Acrobat can display characters even if they are not included in the font's encoding. For example, you can use encoding=winansi and supply Unicode characters outside winansi. Font usage depends on the field type:  ► Fields with type=listbox, combobox, or textfield: this option is required.  ► For type=pushbutton this option is required if one or more of the caption, captionrollover, or captiondown options are specified.  ► Fields with type=radiobutton or checkbox always use ZapfDingbats and encoding=builtin.	
fontsize	(Fontsize) Font size in user coordinates. The value o or keyword auto which means that Acrobat will adjust the fontsize to the rectangle.Default: auto	
highlight	(Keyword) Highlight mode of the field when the user clicks on it: none, invert, outline, push. Default: invert	
icon	(Template handle <sup>1</sup> ; only for type=pushbutton; one of the caption or icon options must be supplied for push buttons) Handle for a template which will be visible when the button doesn't have input focus. Default: none	
icondown	(Template handle <sup>1</sup> ; only for type=pushbutton; requires highlight=push) Handle for a template which will be visible when the button is activated. Default: none	
iconrollover	(Template handle <sup>1</sup> ; only for type=pushbutton; requires highlight=push) Handle for a template which will be visible when the button has input focus. Default: none	
itemname	(Hypertext string; only for type=radiobutton, checkbox; must be used if the export value is not a Latin 1 string) Export value of the field. Item names for multiple radio buttons in a group may be identical. Default: field name	
item- namelist	(Hypertext string; only for type=listbox, combobox) Export values of the list items. Multiple items may have the same export value. Default: none	
itemtextlist	(List of content strings; only for type=listbox and combobox, and required in these cases) Text contents for all items in the list. If both itemnamelist and itemtextlist are specified both must contain the same number of strings.	
layer	(Layer handle; PDF 1.5) Layer to which the field will belong. The field will only be visible if the corresponding layer is visible.	
linewidth	(Integer) Line width of the field border in default coordinates. Default: 1	
locked	(Boolean) If true, the field properties cannot be edited in Acrobat. Default: false	
lockmode	(Keyword; only for type=signature; PDF 1.5) Indicates the set of fields that should be locked when the field is signed:  All fields in the document will be locked.	
maxchar	(Integer or keyword; only for type=textfield) The upper limit for the number of text characters in the field, or the keyword unlimited if there is no limit. Default: unlimited	

Table 12.5 Opti	ions for field properties with PDF_create_field() and PDF_create_fieldgroup()
option	description
multiline	(Boolean; only for type=textfield) If true, text will be wrapped to multiple lines if required. Default: false
multiselect	(Boolean; only for type=listbox) If true, multiple items in the list can be selected. Default: false
orientate	(Keyword) Orientation of the contents within the field: north, west, south, east. Default: north
password	(Boolean; only for type=textfield) If true, the text will be simulated with bullets or asterisks upon input. Default: false
position	(List of floats or keywords; only for type=pushbutton) One or two values specifying the position of a template provided with the icon options within the field rectangle, with {o o} being the lower left corner of the field, and {100 100} the upper right corner. The values are expressed as percentages of the field rectangle's width and height. If both percentages are equal it is sufficient to specify a single float value. The keywords left, center, right (in x direction) or bottom, center, top (in y direction) can be used as equivalents for the values 0, 50, and 100. If only one keyword has been specified, the corresponding keyword for the other direction will be added. Default: {center}. Examples:  {0 50} or {left center} left-justified template  {100 50} or {right center} right-justified template
readonly <sup>2</sup>	(Boolean) If true, the field does not allow any input. Default: false
required	(Boolean) If true, the field must contain a value when the form is submitted. Default: false
richtext	(Boolean; only for type=textfield; PDF 1.5) Allow rich text formatting. If true, the fontsize must not be o, and fillcolor must not use color space cmyk. Default: false
scrollable	(Boolean; only for type=textfield) If true, text will be moved to the invisible area outside the field if the text doesn't fit into the field. If false, no more input will be accepted when the text fills the full field. Default: true
sorted	(Boolean; only for type=listbox and combobox) If true, the contents of the list will be sorted. Default: false
spellcheck	(Boolean; only for type=textfield and combobox) If true, the spell checker will be active in the field. Default: true
strokecolor	(Color) Stroke color for text. Supported color spaces: gray, rgb, cmyk. Default: {gray 0} (=black).
submitname	(Hypertext string; recommended only for type=pushbutton) URL-encoded string of the Internet address to which the form will be submitted. Default: none
taborder	(Integer) Specifies the tab order of the field relative to other fields. Fields with smaller numbers will be reached before fields with higher numbers. Default: 10 plus the maximum taborder used on the current page (and 10 for the first field on the page); the result of this default is that the creation order will specify the tab order.
toggle	(Boolean; only for PDF_create_fieldgroup() and type=radiobutton) If true, a radio button within a group can be activated and deactivated by clicking. If false, it can only be activated by clicking, and deactivating by clicking another button. Default: false
tooltip <sup>2</sup>	(Hypertext string; non-empty value required in PDF/UA-1) The text visible in the field's tooltip, also used by screen readers. For radio buttons and groups Acrobat uses the tooltip of the first button in the group, others are ignored. Default: none
topindex	(Integer; only for type=listbox) Index of the first visible entry. The first item has index o. Default: o
unisonselect	(Boolean; only for PDF_create_fieldgroup(), type=radiobutton and PDF 1.5) If true, radio buttons with the same field name or item name will be selected simultaneously. Default: false

Table 12.5 Options for field properties with PDF\_create\_field() and PDF\_create\_fieldgroup()

option	description
user- coordinates	(Boolean) If false, field coordinates are expected in the default coordinate system; otherwise the current user coordinate system will be used. Default: the value of the usercoordinates global option

<sup>1.</sup> Templates for icons can be created with the PDF\_begin\_template\_ext() function; if the icon consists of an image only you can create the template by supplying the template option to PDF\_load\_image().

2. For type=radiobutton this option should not be used with PDF\_create\_field(), but only with PDF\_create\_fieldgroup().

Table 12.6 Suboptions for the barcode option of PDF\_create\_field() and PDF\_create\_fieldgroup()

option	description	
caption	(Hypertext string) Caption which will be rendered below the barcode. By default, Acrobat creates the file: URL for the document as caption.	
dataprep	<ul> <li>(Integer) Applicable data preparation. Supported values (default: 0):</li> <li>Do not apply any compression before encoding the data in the barcode.</li> <li>Compress the data with the Flate compression algorithm before encoding the data.</li> </ul>	
есс	(Integer; required for symbology=PDF417 and QRCode) Error correction coefficient where higher values create better error correction through redundancy, but require a larger barcode. For symbology=PDF417 the values must be in the range o-8; for symbology=QRCode the values must be in the range o-3.	
resolution	(Positive integer) Resolution in dpi at which the barcode is rendered (default: 300)	
symbology	(Keyword; required) Barcode technology to use:  PDF417 PDF417 bar code according to ISO 15438  QRCode QR Code 2005 bar code according to ISO 18004  DataMatrix Data Matrix bar code according to ISO 16022	
xsymheight	(Integer; only for symbology=PDF417, and required in this case) Vertical distance between two barcode modules in pixels. The ratio xsymheight/xsymwidth must be an integer value. The allowed range for this ratio is 1-4.	
xsymwidth	(Integer; required) Horizontal distance between two barcode modules in pixels	

### 12.4 Actions

C++ Java C# int create\_action(String type, String optlist)

Perl PHP int create action(string type, string optlist)

C int PDF\_create\_action(PDF \*p, const char \*type, const char \*optlist)

Create an action which can be applied to various objects and events.

type The action type according to Table 12.7.

### Table 12.7 Action types

Table 12.7 Action types				
type	notes; options allowed for this type			
GoTo	Go to a destination in the current document: destination, destname			
GoTo3DView	(PDF 1.6) Set the current view of a 3D animation: 3Dview, target			
GoToE	(PDF 1.6) Go to a destination in an embedded document: destination, destname, filename, newwindow, targetpath			
GoToR	Go to a destination in another (remote) document: destination, destname, filename, newwindow			
Hide	Hide or show an annotation or form field: hide, namelist			
ImportData	Import form field values from a file: filename			
JavaScript	Execute a script with JavaScript code: script, scriptname			
Launch	Launch an application or document: defaultdir, filename, newwindow, operation, parameters			
Movie	(Deprecated in PDF 2.0; use type=RichMediaExecute instead) Play an external sound or movie file in a floating window or within the rectangle of a movie annotation: operation, target			
Named	Execute an Acrobat menu item identified by its name: menuname			
ResetForm	Set some or all form fields to their default values: exclude			
RichMedia- Execute	(PDF 1.7ext3) Send a command to a RichMedia annotation: functionname, instance, richmediaargs, target			
SetOCGState	(PDF 1.5) Hide or show layers: layerstate, preserveradio			
SubmitForm	Send data to a uniform resource locator, i.e. an Internet address (submits which require basic authentication don't work in Acrobat): canonicaldate, exclude, exportmethod, submitemptyfields, url			
Trans	(PDF 1.5) Update the display using some visual effect. This can be useful to control the display during a sequence of multiple actions: duration, transition			
URI	Resolve a uniform resource identifier, i.e. jump to an Internet address: ismap, url			

### *optlist* An option list specifying properties of the action:

- ► General options: errorpolicy (see Table 2.1) and hypertextencoding (see Table 2.3)
- ► The following type-specific options according to Table 12.8 are supported for specific action types according to Table 12.7:

  3Dview, richmediaargs, canonicaldate, defaultdir, destination, destname, duration, exclude, exportmethod, filename, functionname, hide, instance, ismap, layerstate, menuname, namelist, newwindow, operation, parameters, preserveradio, script, scriptname, submitemptyfields, target, targetpath, transition, url

Returns An action handle which can be used to attach actions to objects within the document The action handle can be used until the end of the enclosing *document* scope.

Details This function creates a single action. Various objects (e.g. pages, form field events, bookmarks) can be provided with one or more actions, but each action must be generated with a separate call to PDF\_create\_action(). Using an action multiply for different objects is allowed. It is recommended to re-use existing handles if an action with the same options has already been created earlier.

PDF/A Only the following action types are allowed:

GoTo, GoToE, GoToR, Named, RichMediaExecute, SubmitForm, URI

*PDF/X* This function must not be called.

*PDF/UA* The *ismap=true* option is not allowed.

Scope any except object. The returned handle can be used until the next call to PDF\_end\_document().

Table 12.8 Options for action properties with PDF\_create\_action()

1001C 12.0 Op	tions for action properties with For _create_action()	
option	description	
3Dview	(Keyword or 3D view handle; GoTo3DView; required) Selects the view of a 3D annotation; One of the keywords first, last, next, previous (referring to the respective entries in the annotation's views option), or default (referring to the annotation's defaultview option), or a 3D view handle created with PDF_create_3dview().	
canonical- date	(Boolean; SubmitForm) If true, any submitted field values representing dates are converted to a standard format. The interpretation of a field as a date is not specified explicitly in the field itself, but only in the JavaScript code that processes it. Default: false	
defaultdir	(String; Launch) Set the default directory for the launched application. This is only supported by Acrobat on Windows. Default: none	
destination	(Option list; GoTo, GoToE, GoToR; required unless destname is supplied) Option list according to Table 12. defining the destination to jump to.	
destname	(Hypertext string) GoTo (required unless destination is supplied): name of a destination which has been defined with PDF_add_nameddest(). The destination can be created before or after referring to it.  GoToR, GoToE (required unless destination is supplied): name of a destination in the remote or embedded document.	
duration	(Float; Trans) Set the duration of the transition effect in seconds for the current page. Default: 1	
exclude	(Boolean) SubmitForm: If true, the namelist option specifies which fields to exclude; all fields in the document are submitted except those listed in the namelist array and those whose exportable option is false. If false, the namelist option specifies which fields to include in the submission. All members of specified field groups will be submitted as well. Default: false	
	ResetForm: If true, the namelist option specifies which fields to exclude; all fields in the document are reset except those listed in the namelist array. If false, the namelist option specifies which fields to include in resetting. All members of specified field groups will be reset as well. Default: false	

(Keyword list; SubmitForm) Controls how the field names and values are submitted. Default: fdf.  html, fdf, xfdf, pdf	able 12.8 Options for action properties with PDF_create_action()			
html, fdf, xfdf, pdf In HTML, FDF, XFDF, or PDF format, respectively annotfields (Only for fdf) Include all annotations and fields. coordinate (Only for fdf) Include all annotations and fields. coordinate (Only for fdf) Include all annotations and fields. coordinate (Only for fdf) The submitted FDF will exclude the url string. getrequest (Only for fdf) The submitted FDF will exclude the url string. getrequest (Only for fdf) The submitted FDF will exclude the url string. getrequest (Only for fdf) And annotfields) The submit will include only those annotations whose name matches the name of the current user, as determined by the remote server.  updates (Only for fdf) Include all incremental updates contained in the underlying PDF document Example for combined options: exportmethod (fdf updates onlyuser) filename (Hypertext string) GoToR, Launch (required): name of an external (PDF or other) file or application which will be opened when the action is triggered. UNC file names must be written as \\server\volume. ImportData (required): name of the external file containing forms data.  GoToE: name of the root document of the target relative to the root document of the source. If this entry is absent, the source and target share the same root document.  functionname (Hypertext string; RichNediaExecute; required) String specifying the script command as a primitive Actionscript or lavaScript function name (not a full script.) If the target instance is period by the instance option contains Flash content, the command string represents an ActionScript ExternalInterface call to the script rapide context specific to the target instance. If the target instance is a D model, the call is made in the global context of the annotation's instance of the 3D JavaScript ExternalInterface call to the script engine context specific to the target instance. If the target instance is a D model, the call is made in the global context of the annotation for which to execute the script. Default: 1  ismap (Boolean; WRI; true not allowed for PD	option	description		
onlyuser (Only for fdf and annotfields) The submit will include only those annotations whose name matches the name of the current user, as determined by the remote server.  updates (Only for fdf) Include all incremental updates contained in the underlying PDF document Example for combined options: exportmethod {fdf updates onlyuser}  filename (Hypertext string) GoToR, Launch (required): name of an external (PDF or other) file or application which will be opened when the action is triggered. UNC file names must be written as \\server\volume. ImportData (required): name of the external file containing forms data.  GoToE: name of the root document of the target relative to the root document of the source. If this entry is absent, the source and target share the same root document.  functionname (Hypertext string; RichMediaExecute; required) String specifying the script command as a primitive ActionScript to JavaScript function name (not a full script). If the target instance specified by the instance option contains Flash content, the command string represents an ActionScript ExternalInterface call to the script engine context specific to the target instance. If the target instance is a 3D model, the call is made in the global context of the annotation's instance of the 3D JavaScript engine.  hide (Boolean; Hide) Indicates whether to hide (true) or show (false) annotations. Default: true instance  (Integer, RichMediaExecute) Index of the option list (starting with 1) in the instances suboption of the configuration suboption of the richmedia option of PDF create_annotation() to specify a Flash or 3D instance of the RichMedia annotation for which to execute the script. Default: 1  ismap (Boolean; URI; true not allowed for PDF/UA-1) if true, the coordinates of the mouse position will be added to the target URI when the url is resolved. Default: false  (Boolean; URI; true not allowed for PDF/UA-1) if true, the coordinates of the mouse position will be added to the target URI when the url is resolved. Default: false  (	export- method	html, fdf, x annotfields coordinate exclurl	fdf, pdf In HTML, FDF, XFDF, or PDF format, respectively (Only for fdf) Include all annotations and fields. (Only for html) The coordinates of the mouse click that caused the submitform action will be transmitted as part of the form data. The coordinate values are relative to the upper-left corner of the field's rectangle. (Only for fdf) The submitted FDF will exclude the url string.	
will be opened when the action is triggered. UNC file names must be written as \server\volume. ImportData (required): name of the external file containing forms data.  GoToE: name of the root document of the target relative to the root document of the source. If this entry is absent, the source and target share the same root document.  functionname  (Hypertext string; RichNediaExecute; required) String specifying the script command as a primitive ActionScript or JavaScript function name (not a full script). If the target instance specified by the instance option contains Flash content, the command string represents an ActionScript ExternalInterface call to the script engine context specific to the target instance. If the target instance is a 3D model, the call is made in the global context of the annotation's instance of the 3D JavaScript engine.  hide  (Boolean; Hide) Indicates whether to hide (true) or show (false) annotations. Default: true  instance  (Integer; RichMediaExecute) Index of the option list (starting with 1) in the instances suboption of the configuration suboption of the richmedia option of PPF_create_annotation() to specify a Flash or 3D instance of the RichMedia annotation for which to execute the script. Default: 1  ismap  (Boolean; URI; true not allowed for PDF/UA-1) If true, the coordinates of the mouse position will be added to the target URI when the url is resolved. Default: false  (Option list; SetOCGState; required) List of pairs where each pair consists of a keyword and a layer handle. Supported keywords:  on Activate the layer  off Deactivate the layer  toggle Reverse the state of the layer. If this is used preserveradio should be set to false.  menumame  (String; Named; required) The name of the menu item to be performed. In PDF/A only nextpage, prevpage, firstpage, lastpage are allowed. Otherwise more names will be accepted. A full code sample for finding the names of other menu items can be found in the Cookbook topic interactive/acrobat_menu_items.  (SubmitForm) The names (inclu		onlyuser updates	(Only for fdf and annotfields) The submit will include only those annotations whose name matches the name of the current user, as determined by the remote server.  (Only for fdf) Include all incremental updates contained in the underlying PDF document	
tionScript or JavaScript function name (not a full script). If the target instance specified by the instance option contains Flash content, the command string represents an ActionScript ExternalInterface call to the script engine context specific to the target instance. If the target instance is a 3D model, the call is made in the global context of the annotation's instance of the 3D JavaScript engine.  hide (Boolean; Hide) Indicates whether to hide (true) or show (false) annotations. Default: true instance (Integer, RichMediaExecute) Index of the option list (starting with 1) in the instances suboption of the configuration suboption of the richmedia option of PDF_create_annotation() to specify a Flash or 3D instance of the RichMedia annotation for which to execute the script. Default: 1  ismap (Boolean; URI; true not allowed for PDF/UA-1) If true, the coordinates of the mouse position will be added to the target URI when the url is resolved. Default: false  layerstate (Option list; SetOCGState; required) List of pairs where each pair consists of a keyword and a layer handle. Supported keywords:  on Activate the layer  off Deactivate the layer  toggle Reverse the state of the layer. If this is used preserveradio should be set to false.  menuname (String; Named; required) The name of the menu item to be performed. In PDF/A only nextpage, prevpage, firstpage, lastpage are allowed. Otherwise more names will be accepted. A full code sample for finding the names of other menu items can be found in the Cookbook topic interactive/acrobat_menu_items.  (List of strings; Hide; required) The names (including group names) of the annotations or fields to be hidden or shown.  (SubmitForm) The names (including group names) of form fields to include in the submission or which to exclude, depending on the setting of the exclude option. Default: all fields are submitted except those whose exportable option is false.  (ResetForm) The names (including group names) of form fields to include in the resetting or which to ex-	filename	will be opened when the action is triggered. UNC file names must be written as \\server\volume.  ImportData (required): name of the external file containing forms data.  GoToE: name of the root document of the target relative to the root document of the source. If this entry		
<ul> <li>(Integer; RichMediaExecute) Index of the option list (starting with 1) in the instances suboption of the configuration suboption of the richmedia option of PDF_create_annotation() to specify a Flash or 3D instance of the RichMedia annotation for which to execute the script. Default: 1</li> <li>ismap (Boolean; URI; true not allowed for PDF/UA-1) If true, the coordinates of the mouse position will be added to the target URI when the url is resolved. Default: false</li> <li>layerstate (Option list; SetOCGState; required) List of pairs where each pair consists of a keyword and a layer handle. Supported keywords:         <ul> <li>on Activate the layer</li> <li>off Deactivate the layer</li> <li>toggle Reverse the state of the layer. If this is used preserveradio should be set to false.</li> </ul> </li> <li>menuname (String; Named; required) The name of the menu item to be performed. In PDF/A only nextpage, prevpage, firstpage, lastpage are allowed. Otherwise more names will be accepted. A full code sample for finding the names of other menu items can be found in the Cookbook topic interactive/acrobat_menu_items.</li> </ul> <li>namelist (List of strings; Hide; required) The names (including group names) of the annotations or fields to be hidden or shown.         <ul> <li>(SubmitForm) The names (including group names) of form fields to include in the submission or which to exclude, depending on the setting of the exclude option. Default: all fields are submitted except those whose exportable option is false.</li> <li>(ResetForm) The names (including group names) of form fields to include in the resetting or which to ex-</li> </ul> </li>	functionname	tionScript or JavaScript function name (not a full script). If the target instance specified by the instance option contains Flash content, the command string represents an ActionScript ExternalInterface call to the script engine context specific to the target instance. If the target instance is a 3D model, the call is		
configuration suboption of the richmedia option of PDF_create_annotation() to specify a Flash or 3D instance of the RichMedia annotation for which to execute the script. Default: 1  ismap  (Boolean; URI; true not allowed for PDF/UA-1) If true, the coordinates of the mouse position will be added to the target URI when the url is resolved. Default: false  layerstate  (Option list; SetOCGState; required) List of pairs where each pair consists of a keyword and a layer handle. Supported keywords:  on Activate the layer  off Deactivate the layer  toggle Reverse the state of the layer. If this is used preserveradio should be set to false.  menuname  (String; Named; required) The name of the menu item to be performed. In PDF/A only nextpage, prevpage, firstpage, lastpage are allowed. Otherwise more names will be accepted. A full code sample for finding the names of other menu items can be found in the Cookbook topic interactive/acrobat_menu_items.  namelist  (List of strings; Hide; required) The names (including group names) of the annotations or fields to be hidden or shown.  (SubmitForm) The names (including group names) of form fields to include in the submission or which to exclude, depending on the setting of the exclude option. Default: all fields are submitted except those whose exportable option is false.  (ResetForm) The names (including group names) of form fields to include in the resetting or which to ex-	hide	(Boolean; Hide) Indicates whether to hide (true) or show (false) annotations. Default: true		
layerstate  (Option list; SetOCGState; required) List of pairs where each pair consists of a keyword and a layer handle. Supported keywords:  on Activate the layer  off Deactivate the layer  toggle Reverse the state of the layer. If this is used preserveradio should be set to false.  menuname  (String; Named; required) The name of the menu item to be performed. In PDF/A only nextpage, prevpage, firstpage, lastpage are allowed. Otherwise more names will be accepted. A full code sample for finding the names of other menu items can be found in the Cookbook topic interactive/acrobat_menu_items.  (List of strings; Hide; required) The names (including group names) of the annotations or fields to be hidden or shown.  (SubmitForm) The names (including group names) of form fields to include in the submission or which to exclude, depending on the setting of the exclude option. Default: all fields are submitted except those whose exportable option is false.  (ResetForm) The names (including group names) of form fields to include in the resetting or which to ex-	instance	configurat	tion suboption of the richmedia option of PDF_create_annotation() to specify a Flash or 3D	
dle. Supported keywords:  on Activate the layer  off Deactivate the layer  toggle Reverse the state of the layer. If this is used preserveradio should be set to false.  menuname (String; Named; required) The name of the menu item to be performed. In PDF/A only nextpage, prevpage, firstpage, lastpage are allowed. Otherwise more names will be accepted. A full code sample for finding the names of other menu items can be found in the Cookbook topic interactive/acrobat_menu_items.  namelist (List of strings; Hide; required) The names (including group names) of the annotations or fields to be hidden or shown.  (SubmitForm) The names (including group names) of form fields to include in the submission or which to exclude, depending on the setting of the exclude option. Default: all fields are submitted except those whose exportable option is false.  (ResetForm) The names (including group names) of form fields to include in the resetting or which to ex-	ismap			
firstpage, lastpage are allowed. Otherwise more names will be accepted. A full code sample for finding the names of other menu items can be found in the Cookbook topic interactive/acrobat_menu_items.  (List of strings; Hide; required) The names (including group names) of the annotations or fields to be hidden or shown.  (SubmitForm) The names (including group names) of form fields to include in the submission or which to exclude, depending on the setting of the exclude option. Default: all fields are submitted except those whose exportable option is false.  (ResetForm) The names (including group names) of form fields to include in the resetting or which to ex-	layerstate	dle. Suppor on off	ted keywords: Activate the layer Deactivate the layer	
den or shown.  (SubmitForm) The names (including group names) of form fields to include in the submission or which to exclude, depending on the setting of the exclude option. Default: all fields are submitted except those whose exportable option is false.  (ResetForm) The names (including group names) of form fields to include in the resetting or which to ex-	menuname	firstpage, lastpage are allowed. Otherwise more names will be accepted. A full code sample for finding		
	namelist	den or shown.  (SubmitForm) The names (including group names) of form fields to include in the submission or which to exclude, depending on the setting of the exclude option. Default: all fields are submitted except those whose exportable option is false.  (ResetForm) The names (including group names) of form fields to include in the resetting or which to expect the setting of the except the setting or which to expect the setting of the setting of the except the setting of the setting of the except the except the except the setting of the except the		

Table 12.8 Options for action properties with PDF\_create\_action()

option	description		
newwindow	(Boolean; GoToE, GoToR) A flag specifying whether to open the destination document in a new window. I this flag is false, the destination document will replace the current document in the same window. Launch: This entry is ignored if the file is not a PDF document. Default: Acrobat behaves according to the current user preference.		
operation	(Keyword; Launch) A keyword specifying the operation to be applied to the document specified in the filename option. This is only supported by Acrobat on Windows. If the filename option designates an application instead of a document, this option will be ignored and the application is launched. Supported keywords (default: open):  open open a document  print print a document  (Keyword; Movie) A keyword specifying the operation to be applied to the movie or sound. Supported keywords (default: play):		
	playStart playing the movie, using the mode specified in the movie annotation's playmode option. If the movie is currently paused, it is repositioned to the beginning before playing.stopStop playing the movie.pausePause a playing movie.resumeResume a paused movie.		
parameters	(String; Launch) A parameter string to be passed to the application specified with the filename option. This is only supported by Acrobat on Windows. Multiple parameters can be separated with a space character, but individual parameters must not contain any space characters. This option should be omitted if filename designates a document. Default: none		
preserve- radio	(Boolean; SetOCGState) If true, preserve the radio-button state relationship between layers. Default: true		
richmediaargs	(POCA container handle; RichMediaExecute) Handle for an array container which specifies an arbitrary number of arguments for the command. Valid arguments are objects of type string, integer, float, or Boolean. The array must have been created with the option usage=richmediaargs. Default: no arguments		
script	(Hypertext string; JavaScript; required) A string containing the JavaScript code to be executed. In order to pass arbitrary strings with this option the option list syntax described in »Unquoted string values«, page 10, may be useful.		
scriptname	(Hypertext string; JavaScript) If present, the JavaScript supplied in the script option will be inserted as a document-level JavaScript with the supplied name. If the same scriptname is supplied more than once in a document only the last script will be used. Document-level JavaScript will be executed after loading the document in Acrobat. This may be useful for scripts which are used in form fields.		
submit- emptyfields	(Boolean; SubmitForm) If true, all fields characterized by the namelist and exclude options are submitted, regardless of whether they have a value. For fields without a value, only the field name is transmitted. If false, fields without a value are not submitted. Default: false		
target	(String; GoTo3DView, Movie; RichMediaExecute; required) Name of the target 3D, movie, or rich media annotation for which to execute the script as specified in the name option of PDF_create_annotation().		
targetpath	(Option list; GoToE; required unless filename is specified) A target option list (see Table 12.9) specifying path information for the target document. Each target option list specifies one element in the full path to the target and may have nested target option lists with additional elements.		

Table 12.8 Options for action properties with PDF\_create\_action()

option	description
transition	(Keyword; Trans) Set the transition effect; see Table 3.9 for a list of keywords. Default: replace
url	(String; URI and SubmitForm; required) A Uniform Resource Locator encoded in 7-bit ASCII or EBCDIC (but only containing ASCII characters) specifying the link target (for type=URI) or the address of the script at the Web server that will process the submission (for type=SubmitForm). It can point to an arbitrary (Web or local) resource, and must start with a protocol identifier (such as http://).

Table 12.9 Suboptions for the targetpath option of PDF\_create\_action()

	1 3 2 2 2 17		
option	description		
annotation	(Hypertext string; required if relation=child and the target is associated with a file attachment annotation) Specifies the name of the target's file attachment annotation on the page specified by pagenumber or destname.		
destname	(Hypertext string; required unless pagenumber is supplied and relation=child and the target is associated with a file attachment annotation) Specifies a named destination for a page in the current document which contains the target's file attachment annotation. This option will be ignored if pagenumber is specified.		
name	(Hypertext string; required if relation=child and the target is located in the attachments list; otherwise it must be absent; will be ignored if annotation is specified) Name of the target in the attachments list of PDF_begin/end_document().		
pagenumber	(Integer; required unless destname is supplied and relation=child and the target is associated with a file attachment annotation; will be ignored if destname is specified) Specifies the number of a page in the current document which contains the target's file attachment annotation.		
relation	(Keyword; required) Specifies the relationship of the current document and the target (which may be an intermediate target). Supported keywords:  parent The target is the parent of the current document.  child The target is a child of the current document.		
targetpath	(Option list) A target option list according to Table 12.9 specifying additional path information to the target document. If this option is absent the current document is the target file containing the destination.		

### 12.5 Named Destinations

C++ Java C# void add\_nameddest(String name, String optlist)

Perl PHP add nameddest(string name, string optlist)

C void PDF\_add\_nameddest(PDF \*p, const char \*name, int len, const char \*optlist)

Create a named destination on a page in the document.

**name** (Hypertext string) The name of the destination, which can be used as a target for links, bookmarks, or other triggers. Destination names must be unique within a document. If the same name is supplied more than once for a document only the last definition is used, the others are silently ignored.

**len** (C language binding only) Length of *name* (in bytes). If len = o a null-terminated string must be provided.

**optlist** An option list specifying the destination. An empty list is equivalent to {type=fitwindow page=o}. The following options can be used:

- ► General options: *errorpolicy* (see Table 2.1), *hypertextencoding and hypertextformat* (see Table 2.3)
- Destination control options according to Table 12.10:
   bottom, group, left, page, right, top, type, zoom
   Coordinates in these options are always interpreted in the default coordinate system; user
   coordinates are not supported since the coordinate system of the target page is not known.

Details The destination details must be specified in optlist, and the destination may be located on any page in the current document. The provided name can be used with the destiname option in PDF\_create\_action(), PDF\_create\_annotation(), PDF\_create\_bookmark(), and PDF\_begin/end\_document(). This way defining and using a destination can be split into two separate steps.

Alternatively, if the destination is known at the time when it is used, defining and using the named destination can be combined by using the *destination* option of those functions, and *PDF add nameddest()* is not required in this case.

Scope any except object

Table 12.10 Destination options for PDF\_add\_nameddest(), as well as for the destination option in PDF\_create\_action(), PDF create annotation(), PDF create bookmark(), and PDF begin/end document().

option	description		
bottom	(Float; only for type=fitrect) The y coordinate of the page in default coordinates which will positioned at the bottom edge of the window. Default: o		
group	(String; required if the page option has been specified and the document uses page groups; not allowed otherwise.) Name of the page group that the destination page belongs to.		
left	(Float; only for type=fixed, fitheight, fitrect, or fitvisibleheight) The x coordinate of the page in default coordinates which will positioned at the left edge of the window. Default: o		
page	(Integer) Page number of the destination page (first page is 1). The page must exist in the destination PDF. Page o means the current page if in page scope, and page 1 if in document scope. Default: o		
right	(Float; only for type=fitrect) The x coordinate of the page in default coordinates which will positioned at the right edge of the window. Default: 1000		

Table 12.10 Destination options for PDF\_add\_nameddest(), as well as for the destination option in PDF\_create\_action(), PDF\_create\_annotation(), PDF\_create\_bookmark(), and PDF\_begin/end\_document().

		,		
option	descriptio	description		
top		(Float; only for type=fixed, fitwidth, fitrect, or fitvisiblewidth) The y coordinate of the page in default coordinates which will positioned at the top edge of the window. Default: 1000		
type	(Keyword) Specifies the location of the window on the target page. Supported keywords (defa fitwindow):			
	fitheight	Fit the page height to the window, with the x coordinate left at the left edge of the window.		
	fitrect	Fit the rectangle specified by left, bottom, right, and top to the window.		
	fitvisible	Fit the visible contents of the page (the ArtBox) to the window.		
	fitvisibleheight			
		Fit the visible contents of the page to the window with the x coordinate left at the left edge of the window.		
	fitvisiblewidth			
		Fit the visible contents of the page to the window with the y coordinate top at the top edge of the window.		
	fitwidth	Fit the page width to the window, with the y coordinate top at the top edge of the window.		
	fitwindow Fit the complete page to the window.			
	fixed	Use a fixed destination view specified by the left, top, and zoom options. If any of these is missing its current value will be retained.		
zoom	(Float or percentage; only for type=fixed) The zoom factor (1 means 100%) to be used to display the page contents. If this option is missing or 0 the zoom factor which was in effect when the link was activated will be retained.			

# 12.6 PDF Packages and Portfolios

Portfolio features are implemented with the following functions and options:

- ► Portfolios can be created with the *portfolio* option of *PDF\_end\_document()*. This function is described in Section 3.1, »Document Functions«, page 41, the *portfolio* option is described below in Table 12.13.
- ► Files and folders can be added to a portfolio with PDF\_add\_portfolio\_folder() and PDF\_add\_portfolio\_file(). These functions are described below.
- Actions for navigating within a portfolio can be created with PDF\_create\_action() and type=GoToE (see Section 12.4, »Actions«, page 231).

C++ Java C# int add\_portfolio\_folder(int parent, String, foldername, String optlist)

Perl PHP int add portfolio folder(int parent, string foldername, string optlist)

C int PDF\_add\_portfolio\_folder(PDF \*p, int parent, const char \*foldername, int len, const char \*optlist)

Add a folder to a new or existing portfolio (requires PDF 1.7ext3).

**parent** The parent folder, specified by a folder handle returned by an earlier call to PDF\_add\_portfolio\_folder(), or -1 (in PHP: o) for the root folder.

**foldername** (Hypertext string with 1-255 characters; the characters  $/ \cdot : *" <>$  must not be used; the last character must not be a period '.') Name of the folder. Two folders with the same parent must not have the same name after case normalization. The name of the root folder will be ignored by Acrobat.

*len* (C language binding only) Length of *foldername* (in bytes). If *len=o* a null-terminated string must be provided.

*optlist* An option list specifying portfolio properties. The following options can be used:

- ► General options: errorpolicy (see Table 2.1), hypertextencoding and hypertextformat (see Table 2.3)
- ► Options for folder properties according to Table 13.6: description, thumbnail
- ► Metadata option according to Table 12.11: fieldlist

Returns A handle which can be used in PDF add portfolio folder() or PDF add portfolio file().

Details The generated folder structure will be used to create a PDF portfolio for the current document. The folder structure will be deleted after PDF\_end\_document(). This function must not be used if the attachments option has been supplied to PDF\_begin\_document().

Scope any except object

Table 12.11 Options for PDF\_add\_portfolio\_folder() and PDF\_add\_portfolio\_file()

option	description
fieldlist	(List of option lists) Specify metadata fields for the file or folder. Each list refers to a field in the schema suboption of the portfolio option of PDF_end_document(). Supported suboptions are listed in Table 12.12.

C++ Java C# int add portfolio file(int folder, String filename, String optlist)

Perl PHP int add portfolio file(int folder, string filename, string optlist)

C int PDF add portfolio file(PDF \*p, int folder, const char \*filename, int len, const char \*optlist)

Add a file to a portfolio folder or a package (requires PDF 1.7).

folder A folder handle returned by an earlier call to PDF add portfolio folder() or -1 (in PHP: o) for the root folder. Folders different from the root folder require PDF 1.7ext3.

filename (Name string; will be interpreted according to the filenamehandling global option, see Table 2.3) Name of a disk-based or virtual file which will be attached to the specified folder of the PDF portfolio. With the createpyf option of PDF begin document() you can create documents in memory and pass them on for inclusion in a PDF Portfolio without creating any temporary files on disk.

Note that Acrobat will use the file name suffix to determine which application to launch when interacting with the file in Acrobat. If a file name with the appropriate suffix cannot be used due to external restrictions you can create a PVF file (which supports arbitrary file names) instead.

*len* (Clanguage binding only) Length of *filename* (in bytes). If *len=o* a null-terminated string must be provided.

*optlist* An option list specifying file properties:

- ► General options: errorpolicy (see Table 2.1) and hypertextformat (see Table 2.3)
- ► Options for file properties according to Table 13.6: description, filename, mimetype, name, password, relationship, thumbnail
- ► Metadata option according to Table 12.11: fieldlist

Returns The value 1 if the file could be added successfully, or an error code of -1 (in PHP: 0) if the function call failed. If errorpolicy=exception this function will throw an exception in case of an error. PDF documents will be opened to fetch the modification and creation dates. If the PDF document cannot be opened (e.g. because no password was supplied) the document will be included in the PDF portfolio nevertheless.

Details The specified file will be attached to the specified folder of a PDF 1.7ext3 portfolio or a PDF 1.7 package. If PDI is available, PDF documents will be opened if possible and their creation and modification dates will be written to the portfolio. This function must not be used if the attachments option has been supplied to PDF begin document().

PDF/A PDF/A-1: this function must not be called.

PDF/A-2: filename must refer to a PDF/A-1 or PDF/A-2 document. Some options are restricted, see Table 13.6.

PDF/A-3: arbitrary file types can be added. The relationship option is required. Files added to a package are implicitly associated with the whole document.

Scope any except object

Table 12.12 Suboptions of the fieldlist option of PDF\_add\_portfolio\_folder() and PDF\_add\_portfolio\_file()

option	description	
key	(String; required) Name of the field, which must refer to a key in the schema suboption of the portfolio option list of PDF_end_document(). The name must be unique.	
prefix	(Hypertext string) A prefix string which will be prepended to the field value presented to the user. Acrobat will use this entry only if type=text. Default: none	
type	(Keyword) Data type of the field. Supported keywords (default: text):  text Text field: the field value will be stored as hypertext string.  date Date field: the field value will be stored as PDF date string.  Number field: the field value will be stored as PDF number.	
value	(Hypertext string; required) Specifies the value of a field in the schema suboption of the portfolio option list of PDF_end_document(). The data type must be specified in the type option and must match the corresponding type suboption of the schema suboption of the portfolio option.	

Table 12.13 Suboptions of the portfolio option of PDF\_end\_document()

option	description		
coversheet	(Hypertext string) The name of the file within the portfolio which will be initially presented in the user interface. Default: the document which contains the portfolio		
coversheet- folder	(Folder handle) The name of the folder within the portfolio which contains the file specified in the coversheet option. If a file with the coversheet name exists in multiple portfolio folders and no coversheetfolder has been specified, the first occurrence will be used. Default: none		
initialview	(Keyword) Specifies the initial view. Supported keywords (default: detail):		
	custom	(PDF 1.7ext3; requires the navigator option; deprecated in PDF 2.0) The portfolio is presented by a custom Flash-based navigator.	
	detail	The portfolio is presented in details mode, with all information in the schema option presented in a multi-column format. This mode provides the most information to the user (Acrobat: »View top«).	
	hidden	The portfolio is initially hidden, without preventing the user from obtaining a file list via explicit action (Acrobat: »Minimize view«).	
	tile	The portfolio is presented in tile mode, with each file in the collection denoted by a small icon and a subset of information from the schema option. This mode provides top-level information about the file attachments to the user (Acrobat: »View left«).	
navigator	(Option list; PDF 1.7ext3; Deprecated in PDF 2.0; required for initial view=custom) Embed a custom Flash-based navigator in the portfolio. In order to actually use the custom navigator when the document is opened use view=custom; otherwise the navigator can be used for editing the portfolio, but will not be active upon opening the document. Supported suboptions are listed in Table 12.14.  The values of category, description, icon, and name will be used to present the navigator in the list of available portfolio layouts when the portfolio is edited in Acrobat.		

Table 12.13 Suboptions of the portfolio option of PDF\_end\_document()

option	descriptio	n
schema	name whi These field	tion lists) Metadata schema for the portfolio: each option list defines a field with a unique ich corresponds to a key in the fieldlist of a folder or file, or to the name of a standard field. Is define the display behavior of the portfolio in Acrobat (default: Acrobat displays the file I size, modification date, and description if specified):
	editable	(Boolean) Specifies whether Acrobat should allow editing the field value. Default: false
	key	(String; required) The internal field name, which must be unique.  The following names (which can not be used for user-defined fields) can be used to assign new labels to the builtin fields: _creationdate, _description, _filename, _moddate, _size.
	label	(Hypertext string; required) The textual field label that is displayed to the user.
	order	(Integer) Relative order of the fields in the user interface (1,2,3,)
	type	(Keyword) Data type of the field. The following types can be used to refer to user-defined fields in the fieldlist option (default: text):  text hypertext string date PDF date string number number
	visible	(Boolean) Initial visibility of the field in the user interface. Default: true; however, in the presence of user-defined fields Acrobat will hide builtin fields unless they are explicitly specified as visible.
sort	which the	tion lists, where each list contains a string and an optional keyword) Specifies the order in fields specified in the schema option will be sorted in the user interface. Each sublist contains name (required) and a keyword (optional). Supported keywords (Default: ascending):
	ascending	field values are sorted in ascending order
	descending	field values are sorted in descending order
	ute to the have the s	ses this list to sort the fields in the portfolio. The list is used to allow additional fields to contrib- sort, where each additional field is used to break ties: if multiple fields in the schema option came value for the first field in the list, the values for successive fields in the list are used for sort- n unique order is determined or until the field names are exhausted. Default: no sorting
split	the initi	st; PDF 1.7ext3) Specifies the orientation and position of the splitter bar. The default depends on alview option: The value detail (or no value) implies horizontal orientation and tile indi- ical orientation. No splitter is used if initalview=hidden. Supported suboptions:
	direction	(Keyword) Orientation of the splitter bar. Supported keywords:  horizontal Split the window horizontally.  vertical Split the window vertically.  none Don't split the window. The entire window is dedicated to the file navigation view
	position	(Percentage) Initial position of the splitter bar, specified as a percentage of the available window area. Allowed values are in the range from 0 to 100. This entry will be ignored if direction=none. Default: viewer dependent

Table 12.14 Suboptions of the navigator suboption of the portfolio option of PDF\_add\_portfolio\_folder() and PDF\_ add\_portfolio\_file() (deprecated in PDF 2.0)

option	description	
apiversion	(String; required) Version of the navigator API required by the navigator SWF file, specified as a string of the form $m[.n[.p[.q]]]$ , where $m$ , $n$ , $p$ , and $q$ are non-negative integers. If not present, $n$ , $p$ , and $q$ default to $o$ . The following entries are recommended for use with Acrobat X and above: 9.5.0.0	
assets	(List of option lists, required) Assets that are used to implement the navigator, e.g. a Flash file, an icon and other resources such as images or XML files. Supported suboptions:  asset (Asset handle; required) Handle for an asset loaded with PDF_load_asset().  name (Hypertext string with 1-255 characters; the characters: * " < >   must not be used; the last character must not be a period ':'; required) Name of the asset which can be used to identify it in Flash code.	
category	(Hypertext string) Category in which the navigator will be presented	
description	(Hypertext string) Description of the navigator	
flash	(Hypertext string; required) Name of an asset in the assets option list with type=Flash, containing the SWF code which implements the portfolio layout.	
icon	(Hypertext string) Name of an asset in the assets option list with type=JPEG or PNG, containing an icon for the navigator. However, the use of PNG images is recommended since JPEG images don't seem to work consistently in Acrobat. A size of 42x42 pixels is recommended for best results in Acrobat.	
id	(String; required if version is specified) String representing a unique ID for the navigator, expressed as a URI. If a versioning scheme is to be implemented, it is necessary to provide the same id across all versions of the navigator. If no id is specified, PDFlib will generate a URN based on a machine-generated GUID.	
loadtype	(Keyword) Method used to load the navigator SWF. Supported keywords (default is the keyword default):  module The navigator SWF is loaded as Adobe Flex 2 module.  default The navigator SWF is loaded as an ordinary SWF file.	
locale	(String) String with a locale according to Unicode Technical Standard #35. Examples: en_GB, de_DE, zh_ Hans	
name	(Hypertext string; required) Name of the portfolio	
strings	(List of pairs of hypertext strings) Localized strings for the navigator. Each pair consists of an identifier for the localized string and the localized string itself.	
version	(String; requires the id option) Version of the navigator, specified as a string of the form $m[.p[.q]]$ , where $m$ , $n$ , $p$ , and $q$ are non-negative integers. If not present, $n$ , $p$ , and $q$ default to $o$ .	

### 12.7 Geospatial Features

Geospatial features are implemented with the following functions and options:

- ► One or more georeferenced areas can be assigned to a page with the *viewports* option of *PDF\_begin/end\_page\_ext()*.
- ► The *georeference* option of *PDF\_load\_image()* can be used to assign an earth-based coordinate system to an image. This method works in Acrobat, but is not supported in the Avenza PDF Maps app (tested version: Avenza 2.7 for iOS and 1.7 for Android).
- ► The georeference option of PDF\_open\_pdi\_page(), PDF\_load\_graphics() and PDF\_begin\_template\_ext() can be used to assign an earth-based coordinate system to a Form XObject. However, this method is not recommended since it is not supported in any known viewer including Acrobat DC.

Table 12.15 and subsequent tables specify the options for geospatial features in detail.

Table 12.15 Suboptions for the viewports option of PDF begin/end\_page\_ext()

option	description	
bounding- box	(Rectangle; required) A rectangle in default coordinates specifying the location of the viewport on the page.	
georeference	(Option list; required) Description of a world coordinate system associated with the viewport to use for geospatial measuring; see Table 12.16 for supported options.	
hypertext- encoding	(Keyword) Specifies the encoding for the name option. An empty string is equivalent to unicode. Default: the value of the hypertextencoding global option	
name	(Hypertext string) A descriptive title of the viewport (map name). However, Acrobat does not display the viewport name in the user interface.	

Table 12.16 Suboptions for the georeference option of  $PDF\_load\_image()$ ,  $PDF\_open\_pdi\_page()$ ,  $PDF\_load\_graphics()$ ,  $PDF\_begin\_template\_ext()$  and the georeference suboption of the viewports option of  $PDF\_begin/end\_page\_ext()$ 

	Drbegin_template_ext() and the georetered suboption of the viewpores option of the _begin/end_buge_ext()		
option	description		
angularunit	(Keyword) <b>degree</b> grad	Specifies the preferred angular display unit (default: deg) : degrees grad (1/400 of the full circle, or 0.9 degrees)	
areaunit			
bounds	(Polyline with two or more points) Specifies the bounds of an area for which the geospatial transformations are valid (for maps this bounding polyline is known as a neatline). The points are expressed relative to the boundingbox of a page viewport or the extent of an template or image. Default: $\{0\ 0\ 1\ 1\ 1\ 1\ 0\}$ , i.e. the full viewport, template or image area will be used for the map.		

Table 12.16 Suboptions for the georeference option of PDF\_load\_image(), PDF\_open\_pdi\_page(), PDF\_load\_graphics(), PDF\_begin\_template\_ext() and the georeference suboption of the viewports option of PDF\_begin/end\_page\_ext()

. 5cogtop.a.to_cond. and the good of the vice species option of . 5cog charge _co.()		
option	description	
displaysystem	(Option list) Specifies a coordinate system according to Table 12.17 for the user-visible display of position values, such as latitude and longitude. This entry can be used to display the coordinates in another system than the one supplied in the coords option to specify the map.	
linearunit	(Keyword) Specifies the preferred linear display unit (default: m):  m meter  km kilometer  ft international foot  usft US survey foot  mi international mile  nm nautical mile  The specified unit will be used for display only if the following Acrobat setting is disabled: »Preferences, Measuring (Geo), Use Default Distance Unit«.	
mappoints	(List with two or more pairs of floats; required) A list of numbers where each pair defines a point in a 2D unit square. The unit square is mapped to the rectangular bounds of the page viewport, graphics, template or PDI page, or image which contains the georeference option list. The mappoints list must contain the same number of points as the worldpoints list; each point is the map position in the unit square corresponding to the geospatial position in the worldpoints list.	
worldpoints	(List with two or more pairs of floats; required) A list of coordinate pairs where each pair specifies the world coordinates of the corresponding point in the mappoints option. The number of pairs must match the number of pairs in the mappoints option. The coordinate values are based on the coordinate system specified in the worldsystem option: if type=geographic, latitude/longitude values in degrees must be provided. If type=projected, projected x/y values must be provided.	
worldsystem	(Option list; required) World coordinate system (for interpretation of worldpoints) according to Table 12.17.	

Table 12.17 Suboptions for the mapsystem and displaysystem suboptions of the georeference option of PDF\_load\_image(), PDF\_open\_pdi\_page(), PDF\_load\_graphics(), PDF\_begin\_template\_ext() and the georeference suboption of the viewports option of PDF\_begin/end\_page\_ext()

option	description	
epsg	(Integer; exactly one of epsg or wkt must be supplied) Specifies the coordinate system as an EPSG reference code. Note that Acrobat does not support EPSG codes for type=geographic; use wkt in this case.	
type	(Keyword; required) Specifies the type of the coordinate system:  geographic geographic coordinate system (supports only wkt)  projected projected coordinate system (supports wkt and epsg)	
wkt	(String with up to 1024 ASCII characters; exactly one of epsg or wkt must be supplied) Specifies the coordinate system as a string of »Well Known Text« (WKT). WKT is recommended for custom coordinate systems without any EPSG code.	

# 13 Multimedia Features

## 13.1 3D Artwork

Cookbook A full code sample can be found in the Cookbook topic multimedia/starter 3d.

3D features are implemented with the following functions and options:

- ► 3D data can be loaded with PDF load 3ddata(). This function is described below.
- ► 3D views can be created with PDF\_create\_3dview(). This function is described below.
- ▶ 3D annotations can be created with PDF\_create\_annotation() and type=3D. This function is described in Section 12.2, »Annotations«, page 215. However, the options of this function for controlling 3D annotations are described in Table 13.4 below.
- ► Actions for controlling 3D annotations can be created with PDF\_create\_action() and type=3Dview (see Section 12.4, »Actions«, page 231).

C++ Java C# int load\_3ddata(String filename, String optlist)

Perl PHP int load\_3ddata(string filename, string optlist)

C int PDF\_load\_3ddata(PDF \*p, const char \*filename, int len, const char \*optlist)

Load a 3D model from a disk-based or virtual file (requires PDF 1.6).

*filename* (Name string; will be interpreted according to the *filenamehandling* global option, see Table 2.3) Name of a disk-based or virtual file containing a 3D model.

**len** (C language binding only) Length of *filename* (in bytes). If len = o a null-terminated string must be provided.

optlist An option list specifying properties of the 3D model:

- ► General options: *errorpolicy* (see Table 2.1) and *hypertextencoding* (see Table 2.3)
- ► Options for specifying properties of the 3D model according to Table 13.1: defaultview, script, type, views

Returns A 3D handle which can be used to create 3D annotations with PDF\_create\_annotation(). The 3D handle can be used until the end of the enclosing document scope. If errorpolicy=return the caller must check for a return value of -1 (in PHP: 0) since it signals an error.

Details The file must contain 3D data in PRC or U3D format.

Scope any except object. The returned handle can be used until the next call to PDF\_end\_document().

Table 13.1 Options for PDF\_load\_3ddata()

option	description	
defaultview	(Keyword or 3D view handle) Specifies the initial view of the 3D annotation; One of the keywords first or last (referring to the respective entries in the views option), or a 3D view handle created with PDF_create_3dview(). Default: first	
script	(Hypertext string) String containing JavaScript code to be executed when the 3D model is instantiated. Default: no script	

Table 13.1 Options for PDF\_load\_3ddata()

option	description	
type	<ul> <li>(Keyword) Specify the type of 3D data (default: U3D):</li> <li>PRC (PDF 1.7ext3) Product Representation Compact (PRC) format (ISO 14739-1)</li> <li>U3D (PDF 1.6) Universal 3D File Format (U3D) in the following flavors (see www.ecma-international.org): Universal 3D File Format (U3D), 1st Edition and ECMA-363, Universal 3D File Format (U3D), 3rd Edition;</li> </ul>	
views	(List of 3D view handles) List of predefined views for the 3D model. Each list element is a 3D view handle created with PDF_create_3dview(). The type option used when creating the views with PDF_create_3dview() must match the type option in PDF_load_3ddata(). Default: empty list	

C++ Java C# int create 3dview(String username, String optlist)

Perl PHP int create\_3dview(string username, string optlist)

C int PDF\_create\_3dview(PDF \*p, const char \*username, int len, const char \*optlist)

Create a 3D view (requires PDF 1.6).

*username* (Hypertext string) User interface name of the 3D view.

**len** (C language binding only) Length of *username* (in bytes). If len = o a null-terminated string must be provided.

**optlist** An option list specifying 3D view properties:

- ► General options: errorpolicy (see Table 2.1) and hypertextencoding (see Table 2.3)
- ► Options for specifying 3D view properties according to Table 13.2: background, camera2world, cameradistance, lighting, namerendermode, type, U3Dpath

Returns A 3D view handle which can be used until the end of the enclosing document scope. If errorpolicy=return the caller must check for a return value of -1 (in PHP: 0) since it signals an error.

Details The 3D view handle can be attached to 3D models with the views option in PDF\_load\_3ddata() or can be used to create 3D annotations with PDF\_create\_annotation() or 3D-related actions with PDF create action().

Scope any except object. The returned handle can be used until the next call to PDF\_end\_document().

Table 13.2 Options for PDF\_create\_3dview()

option	description	
background	(Option list) Specifies the background for the 3D model:  fillcolor (Color) Background color, expressed in the RGB color space. Default: white  entire (Boolean) If true, the background applies to the entire annotation; otherwise it applies only	
camera2world	to the rectangle specified in the annotations's 3Dbox option. Default: false  (List of 12 floats) 3D transformation matrix specifying position and orientation of the camera in world coordinates (see description below). Default: the initial view defined internally in the 3D model	
camera- distance	(Float; must not be negative; will be ignored if camera2world is not specified) Distance between the camera and the center of the orbit. For details see description of the CO key in section 13.6.4 »3D Views« of ISO 32000-1. Default: defined internally in the 3D data	

Table 13.2 Options for PDF\_create\_3dview()

	asie ijia optierisje. P. Leicate Jamenty		
option	description		
lighting	(Option list; PDF 1.7) Specifies the lighting scheme for the 3D artwork. The following option is supported:  type  (Keyword) Specifies the lighting scheme. Supported keywords (Default: Artwork):  Artwork  Lights are specified in the 3D artwork.  None  No lights; lights specified in the 3D artwork will be ignored.  White  Three light-grey infinite lights, no ambient term  Day  Three light-grey infinite lights, no ambient term  Night  One yellow, one aqua, and one blue infinite light, no ambient term  Hard  Three grey infinite lights, moderate ambient term  Primary  One red, one green, and one blue infinite light, no ambient term  Blue  Three blue infinite lights, no ambient term  Red  Three red infinite lights, no ambient term  Cube  Six grey infinite lights aligned with the major axes, no ambient term  CAD  Three grey infinite lights and one light attached to the camera, no ambient term  Headlamp  Single infinite light attached to the camera, low ambient term		
name	(Hypertext string) Name of the 3D view, which can be used in GoTo actions. This is an optional internal name which is treated separately from the required username parameter.		
rendermode	(Option list; PDF 1.7) Specifies the render mode for displaying the 3D artwork. Table 13.3 lists the supported suboptions.		
type	(Keyword; required if the view will be used in PDF_load_3ddata() with type=PRC) Specify the type of 3D data (default: U3D):  PRC The view will be used in PDF_load_3ddata() with type=PRC.  U3D The view will be used in PDF_load_3ddata() with type=U3D.		
U3Dpath	(Hypertext string; will be ignored if the camera2world option is specified; only for type=U3D) A View Node name used to access a view node within the 3D artwork.		

**Camera position.** The position of the camera can be specified with the *camera2world* option. Alternatively, JavaScript code can be attached to position and align the camera towards the model. The PDFlib Cookbook contains sample code for attaching such JavaScript code to a 3D model.

The following values can be supplied to the *camera2world* option for common camera positions. *x*, *y*, and *z* are suitable values which describe the position of the camera. These values should satisfy the stated conditions (see below): View from the front:

```
{-1 0 0 0 0 1 0 1 0 x y z} x small, y large negative, z small

View from left:
{ 0 1 0 0 0 1 1 0 0 x 0 z} x large negative, z small

View from the top:
{-1 0 0 0 1 0 0 0 -1 x 0 z} x small, z large positive

View from the back:
{ 1 0 0 0 0 1 0 -1 0 x y z} x small, y large positive, z small
```

View from the bottom:

```
{-1 0 0 0 -1 0 0 0 1 x 0 z} x small, z large negative
```

View from right:

```
{ 0 -1 0 0 0 1 -1 0 0 x 0 z} x large positive, z small
```

Isometric view, i.e. the direction of projection intersects all three axes at the same angle. There are exactly eight such views, one in each octant:

```
{0.707107 -0.707107 0 -0.5 -0.5 0.707107 -0.5 -0.5 -0.707107 x y z}
x, y, z large positive
```

The x, y, z values should be selected depending on the position and size of the model. »Large« means the values should be significantly larger than the size of the model in order to provide a large enough distance between the camera and the model. If the value is too large the model will appear very small and will quickly get out of sight when rotating the view. If the value is too small the model may not completely fit into the view. »Small« means the absolute value should be small compared to the large value and should not exceed the size of the model very much.

Table 13.3 Suboptions for the rendermode option of PDF create 3dview()

	()	
option	description	
crease	(Float in the range o180) Crease value	
facecolor	(RGB color or keyword; only for type=Illustration) Face color; this color will be used by several render modes. The keyword backgroundcolor refers to the current background color. Default: backgroundcolor	
opacity	(Float in the range 01 or percentage) Opacity for some render modes. Default: 0.5	
rendercolor	(RGB color) Auxiliary color. This color will be used by several render modes. Default: black	
type	(Keyword; PDF 1.7) Render mode for displaying the 3D artwork (default: Artwork):	
	<b>Artwork</b> Render mode is specified in the 3D artwork; all other suboptions of the rendermode option will be ignored.	
	<b>Solid</b> Displays textured and lit geometric shapes.	
	SolidWireframe	
	Displays textured and lit geometric shapes (triangles) with single color edges on top of them.	
	Transparent	
	Displays textured and lit aeometric shapes (trianales) with an added level of transparency.	

Displays textured and lit geometric shapes (triangles) with an added level of transparency.

### **TransparentWireframe**

Displays textured and lit geometric shapes (triangles) with an added level of transparency.

### **BoundingBox**

Displays textured and lit geometric shapes (triangles) with an added level of transparency, with single color opaque edges on top of it.

Displays bounding boxes faces of each node, aligned with the axes of the local coordinate space for that node, with an added level of transparency.

### **TransparentBoundingBoxOutline**

Displays bounding boxes edges and faces of each node, aligned with the axes of the local coordinate space for that node, with an added level of transparency.

Wireframe Displays bounding boxes edges and faces of each node, aligned with the axes of the local coordinate space for that node, with an added level of transparency.

### **ShadedWireframe**

Displays only edges, though interpolates their color between their two vertices and applies lighting.

### **HiddenWireframe**

Displays edges in a single color, though removes back-facing and obscured edges.

Displays only vertices in a single color. Vertices

### **ShadedVertices**

Displays only vertices, though uses their vertex color and applies lighting.

Illustration Displays silhouette edges with surfaces, removes obscured lines.

### SolidOutline

Displays silhouette edges with lit and textured surfaces, removes obscured lines.

### ShadedIllustration

Displays silhouette edges with lit and textured surfaces and an additional emissive term to remove poorly lit areas of the artwork.

Table 13.4 3D options for PDF\_create\_annotation() with type=3D

5.5	7 3 = = 0 0 71 -
option	description
3Dactivate	(Option list; only for type=3D) Specifies when the 3D annotation should be activated and its state upon activation/deactivation. Supported suboptions:  enable  (Keyword) Specifies when the animation should be enabled (default: click):  open  Activate when the page is opened.  visible  click  Annotation must explicitly be activated by a script or user action.  enablestate (Keyword) Initial animation state (default: play):  pause  The 3D model is instantiated, but script animations are disabled.  play  The 3D model is instantiated; script animations are enabled if present.  (Keyword) Specifies when the animation should be disabled (default: invisible):  close  Deactivate when the page is closed.  invisible  click  Annotation must explicitly be deactivated by a script or user action.  disablestate (Keyword) State of the animation upon disabling (default: reset):  pause  The 3D model can be rendered, but animations are enabled.  play  The 3D model can be rendered and animations are enabled.  reset  Initial state of the 3D model before it has been used in any way.  modeltree  (Boolean; PDF 1.6) If true, the Model Tree navigation tab will be opened when the annotation is activated (default: false)  toolbar  (Boolean; PDF 1.6) If true, the 3D toolbar (at the top of the annotation) will be displayed when the annotation is activated (default: true)
3Ddata	(3D handle; only for type=3D; required) 3D handle created with PDF_load_3ddata().
3Dinteractive	(Boolean; only for type=3D) If true, the 3D model is intended for interactive use. If false, it is intended to be manipulated with JavaScript. Default: true
3Dshared	(Boolean; only for type=3D) If true, the 3D data specified in the 3Ddata option will be referenced indirectly. Multiple 3D annotations which reference the same data share a single run-time instance of the model. This means that changes will be visible in all such annotations simultaneously. Default: false
3Dinitialview	(Keyword or 3D view handle) Specifies the initial view of the 3D model; One of the keywords first, last, (referring to the respective entries in the views option of PDF_load_3ddata()), or default (referring to the model's defaultview option), or a 3D view handle created with PDF_create_3dview(). Default: default

### 13.2 Asset and Rich Media Features

Multimedia features are implemented with the following functions and options:

- Multimedia assets for use in RichMedia annotations can be loaded with PDF\_load\_ asset(). It can also be used to load assets which will be used as file attachments. This function is described below.
- ► RichMedia annotations can be created with PDF\_create\_annotation() and type=Rich-Media. This function is described in Section 12.2, »Annotations«, page 215. However, the relevant suboptions of the richmedia option of this function are described in Table 13.7 and following tables below.
- ► Actions for controlling rich media annotations can be created with PDF\_create\_action() and type=RichMediaExecute (see Section 12.4, »Actions«, page 231).

Assets loaded with PDF\_load\_asset() can also be used with PDF\_create\_annotation() and type=FileAttachment or Movie.

C++ Java C# int load\_asset(String type, String filename, String optlist)

Perl PHP int load asset(string type, string filename, string optlist)

C int PDF\_load\_asset(PDF \*p, const char \*type, const char \*filename, int len, const char \*optlist)

Load a rich media asset or file attachment from a disk-based or virtual file.

*type* Keyword designating the type of the loaded asset according to Table 13.5.

### Table 13.5 Asset types

Tuble 13.5 Asset types			
type	allowed contents	asset can be used with function and option/suboption	
3D	U3D and PRC	<pre>PDF_create_annotation(): richmedia/configurations/instances/asset</pre>	
Attachment <sup>1</sup>	PDF/A-2: only PDF/A- 1 and PDF/A-2; otherwise: any	PDF_end_document(): attachments PDF_create_annotation(): attachment PDF/A-3 and PDF z.o: PDF_end_document(), PDF_begin/end_page_ext(), PDF_begin/end_dpart(), PDF_begin_template_ext(), PDF_load_image(), PDF_open_pdi_page(), PDF_load_graphics(): associatedfiles	
Flash	Shockwave (*.swf)	<pre>(Deprecated in PDF 2.0) PDF_create_annotation(): richmedia/configurations/instances/asset PDF_end_document(): portfolio/navigator/flash</pre>	
Generic	any	<pre>PDF_create_annotation(): richmedia/assets PDF_end_document(): portfolio/navigator/assets</pre>	
JavaScript	text file containing ECMAScript edition 3 <sup>2</sup>	<pre>PDF_create_annotation(): richmedia/activate/script</pre>	
JPEG	JPEG image	<pre>PDF_end_document(): portfolio/navigator/icon</pre>	
PNG	PNG image	<pre>PDF_end_document(): portfolio/navigator/icon</pre>	
Sound	MP3 etc.	<pre>PDF_create_annotation(): richmedia/configurations/instances/asset</pre>	
Video	FLV, QuickTime, F4V, H.264 etc.	<pre>PDF_create_annotation(): richmedia/configurations/instances/asset</pre>	

type=Attachment is implicitly assumed for PDF\_add\_portfolio\_folder/file(), and for use as suboptions for the attachments option
of PDF\_begin/end\_document()

<sup>2.</sup> in ISO 8859-1 encoding or UTF-16 LE or BE with BOM

*filename* (Name string; will be interpreted according to the *filenamehandling* global option, see Table 2.3) Name of a disk-based or virtual file which will be embedded in the PDF file. Unicode file names are supported, but require PDF 1.7 for correct display in Acrobat.

**len** (C language binding only) Length of *filename* (in bytes). If *len* = *o* a null-terminated string must be provided.

**optlist** An option list which may contain the following options:

- ► General option for all types: *errorpolicy* (see Table 2.1)
- ► If *type=Attachment* additional attachment property options according to Table 13.6 are supported:
  - description, documentattachment, external, filename, mimetype, name, password, relationship, thumbnail

Returns An asset handle for rich media or file attachments which can be used with the functions listed in Table 13.5 until the end of the enclosing document scope. The returned asset handle cannot be reused across multiple PDF documents.

If *errorpolicy=return* the caller must check for a return value of -1 (in PHP: o) since it signals an error. If the function call fails you can request the reason of the failure with PDF\_get\_errmsg().

Details This function can be used with all PDF compatibility levels if type=Attachment, and requires PDF 1.7ext3 for all other types.

PDF/A PDF/A-1: this function must not be called.

PDF/A-2: *filename* must refer to a PDF/A-1 or PDF/A-2 document. Some options are restricted.

PDF/A-3: some options are restricted. Each attachment must be associated with exactly one part of the document, i.e. the generated asset handle must be supplied to exactly one associated files option.

*PDF/X* PDF/X-1a/3: this function must not be called.

Scope any except object

Table 13.6 Options for PDF\_load\_asset() with type=Attachment, for PDF\_add\_portfolio\_folder/file(), and for use as suboptions for the attachments option of PDF\_begin/end\_document()

option	description	
description	(Hypertext string; PDF 1.6; recommended for PDF/A-2/3 and PDF/UA-1) Descriptive text associated with the file.	
document- attachment	(Boolean; only for PDF/A-3 and PDF 2.0 and only if the relationship option is specified; not for PDF_ add_portfolio_file/folder()) Save the associated file also as a document-level attachment (embedded file). This may be useful for listing the attachments in the user interface of PDF viewers which are not aware of associated files data structures (this includes Acrobat X/XI/DC). Default: false	
external	(Boolean; must be false for PDF/A; not for the attachments option and PDF_add_portfolio_file/folder()) If true, the contents of the file will not be embedded in the PDF, but only a reference to an external file will be created. The option external=true is required for movies to make sure that Acrobat will be able to play the movie. Default: false	

Table 13.6 Options for PDF\_load\_asset() with type=Attachment, for PDF\_add\_portfolio\_folder/file(), and for use as suboptions for the attachments option of PDF begin/end document()

suboptions for the attachments option of PDF_begin/end_document()			
option	description		
filename	according in Acrobat asset() an begin/end	ing) Name of the file. The contents must conform to the requirements listed in Table 13.5 to the specified type. Unicode file names are supported, but require PDF 1.7 for correct display to the specified type. Unicode file names are supported, but require PDF 1.7 for correct display to the specified provided via the function parameter filename of PDF_load_dPDF_add_portfolio_file/folder(), but is required if used with the attachments option of PDF_locument(). Only the base part of the filename without any directory components will be the PDF output.	
mimetype		quired for PDF/A-3; not for PDF_add_portfolio_folder()) MIME type of the file. If the MIME type on the string application/octet-stream must be used in PDF/A-3.	
name		t string; not for PDF_add_portfolio_folder()) Name of the attachment. Default: filename ny path component	
password		th up to 127 characters; not for PDF/A-2; only if PDI is available; not for PDF_add_portfolio_ PDF master password required to open a protected PDF document for fetching its date entries.	
relationship	(Hypertext string; only for PDF 2.0 and PDF/A-3; required for PDF/A-3; not for PDF_add_portfolio_ folder()) Relationship of the file to the part of the document with which it is associated. The value be an arbitrary string, but the following predefined keywords are listed in the PDF/A-3 standard: Alternative		
		The file is an alternative representation (e.g. audio).	
	Data	The file represents information used to derive a visual presentation (e.g. CSV data for a table or graph).	
	Source	The file is the original source material (e.g. word processor document associated with the document; spreadsheet associated with an image).	
	Suppleme	nt	
		The file represents a supplemental representation of the original source or data which may be more easily consumable (e.g. MathML representation of an equation in an image).	
	Unspecifie	ed .	
		The relationship is not known or cannot be described with the other keywords.	

#### thumbnail

(Image handle) Image to be used as thumbnail for the file. The handle must have been created with PDF\_ load\_image() and the image must be a grayscale or RGB image with max. 106x106 pixels. Acrobat ignores the thumbnail for attachments.

Table 13.7 Suboptions for the richmedia option of PDF create annotation() with type=RichMedia

Table 13.7 Subc	options for t	<i>he</i> richmed	ia option of PDF_create_annotation() with type=RichMedia
option	description		
activate	(Option list) Option list according to Table 13.8 which specifies the style of presentation, default script be havior, default view information, and animation style when the annotation is activated.		
assets	(List of option lists; required) Named asset which can be referenced from Flash content:  asset (Asset handle; required) Handle for an asset loaded with PDF_load_asset().  name (Hypertext string with 1-255 characters; the characters: * " < >   must not be used; the last character must not be a period ':; required) Name of the asset which can be used to identify it in Flash code.		
configuration	type optio file may re file, the an suggests th	on helps to a equire a SWI notation is he author's	The configuration option list may contain one or more instance option lists. The lescribe the behavior for the collection of those instances. For example, a FLV video of the to view it. Though the primary instance in the configuration may be a SWF intended for video playback and thus should have a type of Video. Setting the type intended use of the assets, which better informs the choices when presenting confaces during the authoring or editing process. Supported options:
	instances		ion lists; required) Each list specifies a single instance of an asset with settings to he artwork of an annotation. Supported options: (Hypertext string; required) A rich media asset name specified in the assets option. Only names of rich media assets of type 3D, Flash, Sound, Video may be specified here. (Option list; only for type=Flash) Parameters related to a Flash asset according to Table 13.10
	name type	(Keyword) and Video	string) Unique name of the configuration Primary content type for the configuration. Valid keywords are 3D, Flash, Sound, Default: the scene type is determined by referring to the type of the file specified element of the instances option list.
deactivate			the condition of unloading (restart or pause):  Specifies when the annotation will be deactivated (default: clicked):  The annotation is explicitly deactivated by a user action or script.  The annotation is deactivated as soon as the page that contains the annotation loses the focus as current page.  The annotation is deactivated as soon as the page that contains the annotation is no longer visible.
views	fault value	es are used f	es) 3D view handles returned by PDF_create_3dview(). If no views are specified, defor the components of a 3D view, including rendering/lighting modes, background a. Default: empty list

Table 13.8 Suboptions for the activate suboption of the richmedia option of PDF create annotation()

iable 13.8 Sub	otions for the activate suboption of the fichmedia option of PDF_create_annotation()		
option	description		
animation	(Option list) Preferred method to drive keyframe animations present in the artwork. Supported options:  playcount (Integer) A nonnegative number represents the number of times the animation is played. A negative integer indicates that the animation is infinitely repeated. Default: -1  speed (Positive Float) A value greater than one shortens the time it takes to play the animation, or effectively speeds up the animation. This allows authors to change the desired speed of animations without re-authoring the content. Default: 1  (Keyword) Specifies the animation style (default: none):  none Keyframe animations should not be driven directly by the viewer application. This value is used by documents that are intended to drive animations through alter- nate means such as JavaScript. The remaining suboptions of the animation op- tion will be ignored.  linear Keyframe animations are driven linearly from begin to end. This results in a repet- itive playthrough of the animation, such as in a walking motion.  oscillating Keyframe animations should oscillate along their time range. This results in a back-and-forth playing of the animation, such as exploding or collapsing parts.		
condition	<ul> <li>(Keyword) Specifies when the annotation will be activated (default: clicked):</li> <li>clicked The annotation is explicitly activated by a user action or script.</li> <li>opened The annotation is activated as soon as the page that contains the annotation receives the focus as current page.</li> <li>visible The annotation is activated as soon as any part of the page that contains the annotation becomes visible.</li> </ul>		
presentation	(Option list) Specifies how the annotation and user interface elements will be laid out and drawn: Supported options are listed in Table 13.9.		
scripts	(List of hypertext strings) List containing the names of rich media assets of type=JavaScript which have been embedded with PDF_load_asset() and specified in the assets suboption of the richmedia option. An empty list means that no script is executed. Default: empty list		
view	(Keyword or 3D view handle) Specifies the activation view of 3D rich media. The handle must also be contained in the views suboption of the richmedia option list. If the views option was not specified default values for the components of a 3D view will be used. Supported keyword (default: first):  first  The first element in the views suboption of the richmedia option list		

Table 13.9 Suboptions for the presentation suboption of the activate suboption of the richmedia option of PDF\_ create\_annotation()

option	description		
navigation- pane	(Boolean) Default behavior of the navigation pane user interface element. If true the navigation pane is visible when the content is initially activated. Default: $false$		
passcontext- click	(Boolean) Indicates whether a context click on the rich media annotation is passed to the media player runtime or is handled by the PDF viewer. If false the PDF viewer handles the context click. If true, the PDF viewer's context menu is not visible, and the user sees the context menu and any custom items generated by the media player runtime. Default: false		
style	(Keyword) Specifies how the rich media will be presented (default: embedded):  embedded embedded within the PDF page  windowed in a separate window specified by the window option list		
toolbar	(Boolean) Default behavior of an interactive toolbar associated with this annotation. If true a toolbar is displayed when the annotation is activated and given focus. Default: true for type=3D, false otherwise		
transparent	(Boolean) Indicates whether the page content is displayed through the transparent areas of the rich media content. If true the rich media artwork is composited over the page content using an alpha channel. If false the rich media artwork is drawn over an opaque background prior to composition over the page content. Default: false		
window	(Option list) Size and position of the floating window for style=windowed. Coordinates are expressed in user or default coordinates depending on the usercoordinates option. The behavior is similar to when the annotation options zoom and rotate are set to false. Supported suboptions:  heightdefault  (Float) Default height of the window. Default: 216 (in default coordinates)  widthdefault  (Float) Default width of the window. Default: 288 (in default coordinates)		

Table 13.10 Suboptions for the params suboption of the instances suboption of the configurations suboption of the

richmedia <i>opt</i>	ion of PDF_	_create_annotation()		
option	description			
binding	(Keyword) <b>backgrou</b>	) Specifies to which entity the Flash content is bound (default: none) : nd		
	-	The Flash content is bound to the background and is rendered behind any 3D model content or Flash foreground elements in the active annotation. For a given RichMedia annotation there can be one active instance that has a params option list with binding=background. If more than one is specified, the last instance specified for the background is used.		
	foreground			
		The Flash content is bound to the foreground and is rendered in front of the 3D model and the background Flash content in the active annotation. If more than one instance has binding=foreground, the Flash content is rendered in order from back to front, each instance composited over prior instances using its alpha channel.		
	material	The Flash content is bound to a material that is part of 3D content. If that material is applied to geometry within a 3D scene, the Flash object appears to be playing upon this object as if conforming to the surface of the object.		
	none	The Flash content is unbound and is not visible at playback time.		
cuepoints	(List of option lists) A video can contain cue points that are encoded in the video stream or may be ed by an associated ActionScript within the Flash content. Each option list specifies a state that rethe cue point to an action that may be passed to the application or may be used to change the apance. Cue points in the Flash content are matched to the cue points declared in the PDF file by the specified by the name or time options. Supported options:			
	action	(Action list) Action that is executed if this cue point is triggered, meaning that the Flash content reached the matching cue point during its playback. Supported action trigger:  activate Actions to be performed if this cue point is triggered, meaning that the Flash content reached the matching cue point during its playback.		
	name	(Text string; required) Name of the cue point to match against the cue point within the Flash content and for display purposes.		
	time	(Float; required) The time value of the cue point in milliseconds to match against the cue point within the Flash content and for display purposes. A dummy value can be provided.		
	type	<ul> <li>(Keyword) Type of the cue point:</li> <li>Event An event is a generic cue point of no specific significance other than that a corresponding action is triggered.</li> <li>Navigation</li> </ul>		
		A navigation cue point is an event encoded in a Flash movie (FLV). A chapter stop may be encoded so that when the user requests to go to or skip a chapter, a navigation cue point is used to indicate the location of the chapter.		
flashvars	the forma	ct string) Formatted name value pairs passed to the Flash player context when activated. For at specifics see the document »Using FlashVars to pass variables to a SWF«, TechNote tn_16417, at www.adobe.com/go/tn_16417, Default: no data is sent to the Flash player		
materialname	(Hypertex	ct string; required if binding=material) The material name that content is to be bound to.		
settings		ct string) A text string used to store settings information associated with a Flash instance. This assed by the ActionScript ExternalInterface command multimedia_loadSettingsString.		

Default: undefined

# 14 Document Interchange

# 14.1 Document Information Fields

C++ Java C# void set\_info(String key, String value)

Perl PHP set info(string key, string value)

C void PDF\_set\_info(PDF \*p, const char \*key, const char \*value)

C void PDF\_set\_info2(PDF \*p, const char \*key, const char \*value, int len)

Fill document information field key with value.

**key** (Name string) The name of the document info field, which may be any of the standard names, or an arbitrary custom name (see Table 14.1). There is no limit for the number of custom fields. Regarding the use and semantics of custom document information fields, PDFlib users are encouraged to take a look at the Dublin Core Metadata element set.<sup>1</sup>

**value** (Hypertext string) The string to which the *key* parameter will be set. Acrobat imposes a maximum length of *value* of 255 bytes.

*len* (Only for *PDF\_set\_info2()*, and only for the C language binding) Length of *value* (in bytes). If *len* = *o* a null-terminated string must be provided.

Details The supplied info value will only be used for the current document, but not for all documents generated within the same *object* scope. If the *autoxmp* option has been supplied to *PDF\_begin/end\_document()* PDFlib will automatically create synchronized XMP document metadata from the info fields supplied to *PDF* set info().

Document info fields override corresponding properties in XMP document metadata supplied to the *metadata* option of *PDF begin/end document()*.

PDF/X Info fields with key=Title and key=Creator must be supplied with non-empty values. Alternatively in PDF/X-4 and PDF/X-5 the metadata option of PDF\_begin\_document() with the dc:title and xmp:CreatorTool XMP properties can be supplied.

Only the values *True* and *False* are allowed for the *Trapped* info field.

PDF/UA An info field with key=Title must be supplied with a non-empty value. Alternatively, the metadata option of PDF\_begin\_document() with the dc:title XMP property can be supplied.

Scope any; if used in object scope the supplied values will only be used for the next document.

Table 14.1 Keys for document information fields

key	description
Subject	Subject of the document
Title	Title of the document

1. See dublincore.org

Table 14.1 Keys for document information fields

key	description
<b>Creator</b> Software used to create the document (as opposed to the Producer of the put, which is always PDFlib). Acrobat displays this entry as Application.	
Author	Author of the document
Keywords	Keywords describing the contents of the document
Trapped	Indicates whether trapping has been applied to the document. Allowed values are True, False, and Unknown.
any other name	User-defined document information field. PDFlib supports an arbitrary number of fields. A custom field name should only be supplied once. See also moddate option of PDF_begin/end_document().
	Custom document info fields must not contain any of the following characters if XMP metadata is created (via the autoxmp or metadata options): & \ < > " space Fields which are used for standard identification are not allowed.

## 14.2 XMP Metadata

XMP metadata can be supplied for the whole document or individual pages, fonts, ICC profiles, images, templates, and imported PDF pages. Table 14.2 lists suboptions for the *metadata* option of various functions.

Table 14.2 Suboptions for the metadata option in PDF\_begin/end\_document(), PDF\_begin/end\_page\_ext(), PDF\_load\_font(), PDF\_load\_iccprofile(), PDF\_load\_image(), PDF\_begin\_template\_ext(), PDF\_open\_pdi\_page() and the templateoptions option of PDF\_load\_graphics()

	compared of cases of		
option	description		
compress	(Boolean; not for PDF_begin/end_document()) Compress the XMP metadata stream in the PDF output. If the option is only supplied in PDF_begin_page_ext() but not in PDF_end_page_ext(), its value takes precedence over the default. Default: false PDF/A-1 and PDF/X: compress=true is not allowed.		
inputencoding	(Keyword) The encoding to interpret the metadata supplied in filename. Default: unicode		
inputformat	(Keyword) The format of the metadata supplied in filename. Default: utf8, but bytes if inputencoding is an 8-bit encoding		
keepxmp	(Boolean; only for PDF_load_image() and PDF_load_graphics(); can not be combined with filename) XMP metadata present in an image or graphics file will be kept, i.e. attached to the resulting image in the PDF document. XMP metadata is honored in the TIFF, JPEG, and JPEG 2000 image formats as well as in SVG graphics. If no XMP metadata is found in the image or graphics file this option doesn't have any effect. Default: false		
filename	(Name string; required unless keepxmp is supplied) The name of a file containing well-formed XMP metadata. It will be interpreted according to the filenamehandling global option, see Table 2.3.		
strict	(Boolean) If false, certain XMP violations are not reported as errors, but are silently fixed. If true, such violations trigger an exception. Default: false		

*PDF/A* The XMP identification properties for PDF/A are created automatically.

PDFlib synchronizes relevant entries in user-supplied XMP streams to standard document info fields (similar to *autoxmp* mode which synchronizes document info fields to XMP). However, PDFlib does not synchronize other XMP entries to custom document info fields. Additional PDF/A requirements for XMP document metadata are discussed in the PDFlib Tutorial. The following validation is applied to XMP metadata:

- ► PDF/A-1: document-level XMP must conform to XMP 2004 or include an extension schema description. The schema description for document-level XMP can be supplied in PDF begin document() or PDF end document().
- ► PDF/A-2/3: document-level and component-level (e.g. page) XMP must conform to XMP 2005 or include an extension schema description. The schema description for component-level XMP can be supplied with the respective component-level XMP (e.g. in PDF\_begin\_page\_ext()) or with the document-level XMP in PDF\_begin\_document().

*PDF/X* The XMP identification properties for PDF/X-4/5 are created automatically.

*PDF/VT* The XMP identification properties for PDF/VT are created automatically.

PDF/UA The XMP identification properties for PDF/UA are created automatically.

# 14.3 Tagged PDF

The tagged option in PDF\_begin\_document() must be set to true in order to generate Tagged PDF. Tagged PDF mode is automatically activated for the PDF/A-1a/2a/3a and PDF/UA standards. It is strongly recommended to obey to PDF/UA rules when creating Tagged PDF.

Cookbook A full code sample can be found in the Cookbook topic interchange/starter pdfua1.

C++ Java C# int begin\_item(String tagname, String optlist)

Perl PHP int begin item(string tagname, string optlist)

C int PDF\_begin\_item(PDF \*p, const char \*tagname, const char \*optlist)

Open a structure element or other content element for Tagged PDF.

*tagname* Name of the item's element structure type. The following groups of element types are supported according to Table 14.3 (see PDFlib Tutorial for details):

- standard element types (a detailed description of standard element types can be found in the PDFlib Tutorial)
- ► pseudo element types which are not structure elements
- ► The tag name <code>Plib\_custom\_tag</code> implies use of a custom element type (this is equivalent to <code>customtag=true</code>); the actual tag name must be supplied in the <code>tagname</code> option. Custom element types require the <code>rolemap</code> document option.

The tag name can alternatively be provided via the *tagname* option which overrides this parameter.

*optlist* An option list specifying details of the item. All inheritable settings will be inherited to child elements, and therefore need not be repeated. All properties of an item must be set here since they cannot be modified later. The following options can be used:

- ► General option: hypertextencoding (see Table 2.3)
- ► Tag control and accessibility options according to Table 14.4: ActualText, Alt, customtag, E, inline, Lang, tagname, Placement, Title
- Options related to Artifacts according to Table 14.4:
   artifactsubtype, artifacttype, Attached
- Table-related options according to Table 14.4:
   ColSpan, Headers, id, RowSpan, Scope, Summary
- Geometry options according to Table 14.4:
   BBox, Height, usercoordinates, Width
- ► Options for the relationship of elements according to Table 14.4: index, parent
- ► Option for attaching a bookmark according to Table 14.4: bookmark
- ► Option for specifying a list property according to Table 14.4: ListNumbering
- ▶ Option for inserting a nested structure element according to Table 14.4: tag

*Returns* An item handle which can be used in subsequent item-related calls.

Details Start a new structure element or Artifact (collectively called *item*). By default, the new element is inserted as a child of the currently active item. However, another position in the structure tree can be specified with the *parent* and *index* options. Structure elements can be nested to an arbitrary level. Except for pseudo and inline types structure ele-

Table 14.3 Standard, pseudo, and custom element types for PDF\_begin\_item(), PDF\_begin\_mc(), and PDF\_mc\_point() and the tag option of various functions

category tags

standard structure element types

grouping Document, Part, Sect, Div, Caption

heading and P, H, H1, H2, H3, H4, H5, H6, H7, H8 etc. (BLSEs)

paragraph

label and list L, LI, Lbl, LBody (BLSEs)

table Table (BLSE), TR, TH, TD, THead<sup>1</sup>, TBody<sup>1</sup>, TFoot<sup>1</sup>

(all table tags can be created automatically by PDF fit table(), see PDFlib Tutorial)

inline Span, Note, Reference, Link, Annot<sup>1</sup> (ILSEs, but can be changed to BLSE with the option inline=false)

*illustration* Figure, Formula, Form (ILSE)

Japanese Ruby<sup>1</sup> (grouping), RB<sup>1</sup>, RT<sup>1</sup>, RP<sup>1</sup>, Warichu<sup>1</sup> (grouping), WT<sup>1</sup>, WP<sup>1</sup>

deprecated The following standard element types are deprecated in PDF 2.0 and should not be used:

Art, BlockQuote, TOC, TOCI, Index, NonStruct, Private, Quote, BibEntry, Code

#### pseudo structure element types

**ASpan** 

**non- Artifact** Artifact, to be distinguished from real page content.

structural elements (Accessibility span; written to PDF as Span, but must be distinguished from the inline item

Span) Can be used to attach accessibility attributes to content which does not belong to a structure element or which resembles a part of a structure element.

ReversedChars

(Not recommended) Specifies text in a right-to-left language with reversed characters.

**Clip** (Not recommended) Specifies a marked clipping sequence, i.e. only clipping paths or text in

rendering mode 7, but no visible graphics or PDF\_save() / PDF\_restore().

#### custom structure element types

user-defined elements The tag name Plib\_custom\_tag must be supplied in the tagname parameter. The actual tag name which will be written to PDF must be supplied in the tagname option. Custom element types require the rolemap document option.

1. Requires PDF 1.5 or above

ments are not bound to the page where they have been opened, but can be continued on an arbitrary number of pages. It is recommended to avoid empty structure elements.

Structure elements and *Alt/ActualText* attributes must be properly nested according to the rules in the PDFlib Tutorial. Some decorative elements are automatically tagged as *Artifact*; see PDFlib Tutorial for details.

*PDF/A* Although Tagging is required for PDF/A-1a/2a/3a, there are no specific requirements for tag usage or nesting. We recommend to obey PDF/UA requirements.

PDF/UA All text requires natural language specification.

All image and graphics contents must be tagged as *Artifact* or *Figure*. Additional rules apply to various element types and options (see PDFlib Tutorial).

Scope page; for grouping elements also document; must always be paired with a matching PDF\_end item() call. This function is only allowed in Tagged PDF mode.

Table 14.4 Options for structure and pseudo tags for PDF\_begin\_item() as well as for abbreviated tagging with the tag option of various functions. Some options are also available in PDF begin\_mc() and PDF mc\_point().

option of vario	ous functions. Some options are also available in PDF_begin_mc() and PDF_mc_point().		
option	description		
ActualText	(Hypertext string; not for pseudo tags except in PDF 1.5 with ASpan; if used in PDF 1.4 the inline option must be set to false) Equivalent replacement text for the content item and its kids.		
Alt	(Hypertext string; not for pseudo tags except in PDF 1.5 with ASpan; if used in PDF 1.4 the inline option must be set to false) Word or phrase as alternate description for the content item and its children. It should be provided for figures, images, etc. which cannot be recognized as text.		
artifact- subtype	(Keyword; only for tagname=Artifact and artifacttype=Pagination; PDF 1.7) Subtype of the artifact: Header, Footer, Watermark		
artifacttype	(Keyword; only for tagname=Artifact) Identifies the artifact type of the content item:  Pagination Ancillary page features such as running heads or page numbers  Layout Typographic or design elements such as footnote rules or table shading  Page Production aids such as cut marks and color bars  Background (PDF 1.7) Images or colored blocks that run the entire length and/or width of the page or a structural element.		
Attached	(Keyword list; only for tagname=Artifact and artifacttype=Pagination or Background with full-page background artifacts) Specify the edges of the page, if any, to which the artifact is logically attached. The list contains one to four of the keywords Top, Bottom, Left, and Right. Including both Left and Right or both Top and Bottom indicates a full-width or full-height artifact, respectively.		
ВВох	(Rectangle; only for tagname=Artifact, Figure, Form, Table; required for artifacttype=Background, otherwise optional, but recommended for Reflow) The element's bounding box in default coordinates (if usercoordinates=false) or user coordinates (if usercoordinates=true). PDFlib automatically creates the BBox for placed images, graphics, PDF pages (with tagname=Figure or Artifact), form fields (with tagname=Form or Artifact) and tables created by the table engine (with tagname=Table or Artifact).		
bookmark	(Bookmark handle; not for inline and pseudo tags) Handle for a bookmark which will be associated with the structure element.		
ColSpan	(Integer; only for tagname=TH and TD) Number of table columns spanned by a cell. Default: 1		
contents	(String; only for PDF_begin_mc()) Content string describing the marked content sequence.		
customtag	(Boolean; requires the rolemap document option) If true, the element type name supplied in the tagname option is a custom element type which must be mapped to a standard element type via the rolemap document option. Default: false  Setting this option to true is equivalent to providing the parameter tagname=Plib custom tag.		
E	(Hypertext string; not for pseudo tags except ASpan; requires PDF 1.5 for structure tags) Abbreviation expansion for the content item. It should be provided for explaining abbreviations and acronyms. Acrobat's Read Aloud feature considers the expansion text as a separate word even in the absence of explicit word breaks.		
Headers	(List of strings; only for tagname=TH and TD; PDF 1.5) Each string in the list is the identifier of a table header cell (TH element) which is associated with the cell. The identifier(s) must have been assigned to the target cell with the id option. If multiple header cells are referenced, row headers should be listed before column headers. Within these groups headers should be ordered from most specific to most general.		
Height	(Float; only for tagname=Figure, Form, Formula, Table, TD, TH) Height of the element in default coordinates (if usercoordinates=false) or user coordinates (if usercoordinates=true)		
id	(String; not for pseudo elements and inline elements except Note) Assign an identifier to the element. The string must be unique among all structure elements.		

Table 14.4 Options for structure and pseudo tags for PDF\_begin\_item() as well as for abbreviated tagging with the tag option of various functions. Some options are also available in PDF\_begin\_mc() and PDF\_mc\_point().

option of vario	ous functions. Some options are also available in PDF_begin_mc() and PDF_mc_point().	
option	description	
index	(Integer; not for pseudo tags) The zero-based index at which to insert the element within the parent. Starting at this position, existing descendants of the parent are shifted upwards. Values between o and the current number of children can be supplied. The value -1 adds the element at the end, i.e. as the new last item. This is identical to supplying the current number of elements as index. Default: -1	
inline	(Boolean; only for tagname=Code, BibEntry, Note, Quote, Reference, Span) If true, the content item is written inline and no structure element is created. Default: true	
Lang	(String; not for pseudo tags except ASpan) Language identifier for the content item in the format described in Table 3.3 for the lang option. This can be used to override the document's dominant language for individual content items.  PDF/UA-1: the natural language must be specified with this option or with the lang option of PDF_begin document().	
List- Numbering	(Keyword; only for tagname=L; required in PDF/UA-1; must be None in PDF/UA-1 for lists where no LI child contains any Lbl element) Numbering system used for the contents of the Lbl elements in a numbered list or the symbol which precedes each item in an unnumbered list (default: None):  Circle Open circular bullet  Decimal Decimal arabic numerals (1–9, 10–99,)  Disc Solid circular bullet  LowerAlpha Lowercase letters (a, b, c,)  LowerRoman  Lowercase roman numerals (i, ii, iii, iv,)  None No autonumbering; Lbl elements (if present) contain arbitrary text without numbering. In this case any graphics representing the list's labels should be marked as Artifact.  Square Solid square bullet  UpperAlpha Uppercase letters (A, B, C,)  UpperRoman  Uppercase roman numerals (I, II, III, IV,)	
parent	(Item handle; not for pseudo tags) The element's parent as returned by an earlier call to PDF_begin_item() or the activeitemid keyword of PDF_get_option(). The value o refers to the structure tree root 1 refers to the currently active element. In other words, parent=-1 opens a child of the current element. Pseudo and inline element types are not allowed as parent. Default: -1	
Placement	(Keyword; not for pseudo elements and the inline elements Span, Quote, Note, Reference, BibEntry, and Code) Specifies positioning of the element with respect to the enclosing reference area. This is relevant when the document is reformatted or exported to other formats. The option Placement=Block is recommended for Figure, Formula, Form, Link, Annot elements if they are created as children of grouping elements (default: Inline):  Before Placed so that the »before« edge of the element's allocation rectangle coincides with that of the nearest enclosing reference area.  Block Stacked in the block progression direction within an enclosing reference area or parent BLSE.  End Placed so that the »end« edge of the element's allocation rectangle coincides with that of the nearest enclosing reference area.  Inline Packed in the inline progression direction within an enclosing BLSE.  Start Placed so that the »start« edge of the element's allocation rectangle coincides with that of the nearest enclosing reference area.	
RowSpan	(Integer; only for tagname=TH and TD) The number of table rows spanned by a cell. Default: 1	
Scope	(Keyword; only for tagname=TH; PDF 1.5; recommended for PDF/UA-1) One of the keywords Row, Column, or Both indicating whether the table header cell applies to the rest of the cells in the row that contains it, the column that contains it, or both the row and the column that contain it.	

Table 14.4 Options for structure and pseudo tags for PDF\_begin\_item() as well as for abbreviated tagging with the tag option of various functions. Some options are also available in PDF\_begin\_mc() and PDF\_mc\_point().

option	description
Summary	(Hypertext string; only for tagname=Table; PDF 1.7) Summary of the table's purpose and structure
tag	(Option list) Additional structure element which will be inserted as a child of the current element. All options according to Table 14.4 are supported as suboptions. Tags can be nested to an arbitrary level.
tagname	(Name string; except in PDF_add_table_cell() this option is required for abbreviated tagging with the tag option) Name of a standard element type or a pseudo element type according to Table 14.3, or name of a custom tag. The value of this option can alternatively be provided via the function parameter tagname.
	Specify the option customtag=true or the parameter tagname=Plib_custom_tag to supply custom tag names. In this case the tagname option contains an arbitrary name of a custom tag for which a mapping to a standard element type must have been defined with the rolemap option of PDF_begin_document(). Custom element type names are restricted to 127 winansi characters or a sequence of Unicode characters which expands to a maximum of 127 UTF-8 bytes. Custom element type names must not start with the reserved prefix Plib.
Title	(Hypertext string; not for inline and pseudo tags; recommended for headings in PDF/UA-1) Title of the structure element. The title may be useful for viewing or manipulating the structure tree in Acrobat.
user- coordinates	(Boolean) If false, BBox, Width and Height are expected in default coordinates; otherwise user coordinates will be used. Default: the value of the usercoordinates global option
Width	(Float; only for tagname=Figure, Form, Formula, Table, TD, TH) Width of the element in default coordinates (if usercoordinates=true)

C++ Java C# void end\_item(int id)

Perl PHP end\_item(int id)

C void PDF\_end\_item(PDF \*p, int id)

Close a structure element or other content item.

id The item's handle, which must have been retrieved with PDF begin item().

Details All inline items must be closed before the end of the page. All regular items must be closed before the end of the document. However, it is strongly recommended to close all regular items as soon as they are completed. An item can only be closed if all of its children have been closed before. After closing an item its parent becomes the active item.

Scope page for inline items; for grouping items also document; must always be paired with a matching PDF begin item() call. This function is only allowed in Tagged PDF mode.

**Abbreviated tagging.** Structure elements and artifacts can be created with *PDF\_begin/end\_item()* pairs. As an alternative, abbreviated tagging is available with the *tag* option of the following functions (see Table 14.5):

- PDF\_add\_table\_cell() and the corresponding options in PDF\_add\_table\_cell(): fitgraphics, fitimage, fitpath, fitpdipage, fittextline, fittextflow, fitannotation, fitfield
- PDF\_begin\_document(): abbreviated tagging can be used to create the root element of the structure hierarchy
- PDF\_create\_annotation()
- ► PDF create field()
- ► PDF draw path()

- ► PDF fit graphics()
- ► PDF fit image()
- ► PDF fit pdi page() and PDF info pdi page()
- ► PDF fit table(); abbreviated tagging triggers automatic table tagging
- ► PDF fit textflow()
- ► PDF fit textline()
- ► the *matchbox* option of various functions

Abbreviated tagging cannot be used to create grouping elements except when used with <code>PDF\_begin\_document()</code> (since all other functions create direct content, which is not allowed for grouping elements). A detailed description of abbreviated tagging can be found in the PDFlib Tutorial.

Table 14.5 Option for abbreviated tagging in PDF\_add\_table\_cell() and the corresponding fit\* options in PDF\_add\_table\_cell(), PDF\_create\_annotation(), PDF\_create\_field(), PDF\_draw\_path(), PDF\_fit\_graphics(), PDF\_fit\_image(), PDF\_fit\_pdi\_page(), PDF\_fit\_table(), PDF\_fit\_textflow(), PDF\_fit\_textline(), and the matchbox option of various functions

option	description
tag	(Option list) Create a structure element or artifact for the placed content. The suboptions listed in Table 14.4 can be used.

C++ Java C# void activate item(int id)

Perl PHP activate\_item(int id)

C void PDF\_activate\_item(PDF \*p, int id)

Activate a previously created structure element or other content item.

*id* The item's handle, which must have been retrieved with *PDF\_begin\_item()*, and must not yet have been closed. Pseudo and inline items can not be activated.

Details Suspending a structure element and activating it later gives additional flexibility for efficiently creating Tagged PDF pages even when there are multiple parallel structure branches on a page, e.g. with multi-column layouts or text inserts which interrupt the main text.

While the *parent* and *index* tagging options (see Table 14.4) can be used to insert structure elements at a specific location in the structure tree, *PDF\_activate\_item()* can be used to add more content to a previously created structure element.

In order to work around problems in Acrobat, no direct content should be added immediately after calling <code>PDF\_activate\_item()</code>, but only other structure elements.

*Scope document, page;* this function is only allowed in Tagged PDF mode.

# 14.4 Marked Content

C++ Java C# void begin\_mc(String tagname, String optlist)

Perl PHP begin\_mc(string tagname, string optlist)

C void PDF begin mc(PDF \*p, const char \*tagname, const char \*optlist)

Begin a marked content sequence with optional properties.

**tagname** The name of the marked content sequence. The following tags are supported:

- ► All inline and pseudo tags in Table 14.3.
- ► The tag name *Plib\_custom* can be used for custom entries with user-defined properties
- ► The tag name *Plib* is reserved.

**optlist** The following options for marked content sequences are supported:

- ► General option: *hypertextencoding* (see Table 2.3)
- ➤ Options for standard properties of the marked content sequence; the following subset of tagging options in Table 14.4 can be used:
  - ActualText, Alt, artifactsubtype, artifacttype, contents, customtag, E, Lang, ListNumbering, Placement, tagname
- ► The tags *Plib\_custom* and *Plib* additionally support the *properties* option in Table 14.6.

Details A marked content sequence with the specified tag and properties is started. If no options are provided a sequence without any properties is created. Marked content sequences can be nested to an arbitrary level. The user is responsible for creating properly nested sequences of PDF\_begin/end\_item() and PDF\_begin/end\_mc().

Scope page, pattern, template, glyph; must always be paired with a matching PDF\_end\_mc() call in the same scope.

Table 14.6 Option for user-defined properties of tags with PDF begin\_mc() and PDF mc\_point()

option	descript	ion
properties		option lists; only for tagname=Plib and tagname=Plib_custom) Each list contains three options opecify a user-defined property:
	key (String; required) Name of the property	
	type (Keyword; required) Type of the property value: boolean, name, or string	
	value	(Hypertext string if type=string, otherwise string; required) Value of the property

-C++ Java C# **void end mc()** 

Perl PHP end\_mc()

C void PDF\_end\_mc(PDF \*p)

End the least recently opened marked content sequence.

Details All marked content sequences must be closed before calling PDF\_end\_page\_ext().

Scope page, pattern, template, glyph; must always be paired with a matching PDF\_begin\_mc() call in the same scope.

C++ Java C# void mc point(String tagname, String optlist)

Perl PHP mc point(string tagname, string optlist)

C void PDF mc point(PDF \*p, const char \*tagname, const char \*optlist)

Add a marked content point with optional properties.

*tagname* The name of the marked content point. The following tags are supported:

- ► All inline and pseudo tags in Table 14.3.
- ► The tag name *Plib custom* can be used for custom entries.
- ► The tag name *Plib* is reserved.

*optlist* The following options are supported:

- ► Options for standard properties of the marked content point according to Table 14.4.
- ► The tags *Plib custom* and *Plib* additionally support the option in Table 14.6.

Details A marked content point with the specified tag name and properties will be created. If no options are provided a marked content point without any properties will be created.

Scope page, pattern, template, glyph

# 14.5 Document Part Hierarchy

C++ Java C# void begin\_dpart(String optlist)

Perl PHP begin\_dpart(string optlist)

C void PDF\_begin\_dpart(PDF \*p, const char \*optlist)

Open a new node in the document part hierarchy (requires PDF/VT or PDF 2.0).

**optlist** An option list specifying document part hierarchy options according to Table 14.7: associatedfiles, dpm

PDF/VT The first call to PDF\_begin\_dpart() implicitly creates the root node of the document part (DPart) hierarchy. It is an error to call PDF\_begin\_dpart() more than once at the top level.

A call to PDF\_begin\_dpart() followed by a call to PDF\_begin\_page\_ext() defines the start of the page range of a document part. All subsequent pages until the next call to PDF\_begin\_dpart() belong to the same document part. All calls together create the document part hierarchy as a tree structure which can contain two types of nodes:

- ► Inner nodes have one or more other nodes as descendants. The descendants may be inner nodes or leaf nodes, but a particular inner node may not contain descendants of both types.
- ► Leaf nodes describe the page(s) in a range. Leaf nodes never have descendant nodes.

The calls to PDF\_begin\_dpart() and PDF\_end\_dpart() must match when PDF\_end\_document() is called. If a document part hierarchy is to be created for the document, this function must be called at least once before calling PDF\_begin\_page\_ext() for the first time. Calling PDF\_begin\_dpart() multiply creates deeper levels of the document part hierarchy. The generated depth of the document part hierarchy (i.e. the maximum nesting levels of PDF\_begin\_dpart()) must match the length of the list specified with the nodenamelist document option.

Scope document; this function must always be paired with a matching PDF\_end\_dpart() call.

Table 14.7 Options for PDF\_begin/end\_dpart()

option	description
associatedfiles	(List of asset handles; only for PDF 2.0 and PDF/A-3) Asset handles for associated files. The files must have been loaded with PDF_load_asset() and type=attachment.
dpm	(POCA container handle; may be supplied to PDF_begin_dpart() or PDF_end_dpart(), but not to both functions for the same document part) Handle for a dictionary container created with PDF_poca_new() which contains document part metadata for the new node. The dictionary must have been created with the option usage=dpm.

C++ Java C# void end\_dpart(String optlist)

Perl PHP end\_dpart(string optlist)

C void PDF\_end\_dpart(PDF \*p, const char \*optlist)

Close a node in the document part hierarchy (requires PDF/VT or PDF 2.0).

**optlist** An option list specifying document part hierarchy options according to Table 14.7: associatedfiles, dpm

PDF/VT	The first call to PDF_end_dpart() after PDF_end_page_ext() implicitly defines the end of the page range belonging to a leaf of the document part hierarchy. The calls to PDF_begin_dpart() and PDF_end_dpart() must match when PDF_end_document() is called.
Scope	document; this function must always be paired with a matching PDF_begin_dpart() call.
,	, , , , , , , , , , , , , , , , , , , ,

# A List of all API Functions

This appendix lists all API functions. Click on a function name to jump to the corresponding description.

General
set_option
get_option
get_string
new (C only)
delete
create_pvf
delete_pvf
info_pvf
get_errnum
get_errmsg
get_apiname
get_opaque (C/C++ only)
poca_new
poca_delete
poca_insert
poca_remove
poca_remove
poca_remove  Document and Page
Document and Page
Document and Page begin_document begin_document_callback
Document and Page begin_document begin_document_callback (C/C++ only)
Document and Page begin_document begin_document_callback (C/C++ only) end_document
Document and Page begin_document begin_document_callback (C/C++ only) end_document get_buffer
Document and Page begin_document begin_document_callback (C/C++ only) end_document get_buffer begin_dpart
begin_document begin_document callback (C/C++ only) end_document get_buffer begin_dpart end_dpart
begin_document begin_document begin_document_callback (C/C++ only) end_document get_buffer begin_dpart end_dpart begin_page_ext
begin_document begin_document callback (C/C++ only) end_document get_buffer begin_dpart end_dpart begin_page_ext end_page_ext
begin_document begin_document begin_document_callback (C/C++ only) end_document get_buffer begin_dpart end_dpart begin_page_ext end_page_ext suspend_page
begin_document begin_document begin_document_callback (C/C++ only) end_document get_buffer begin_dpart end_dpart begin_page_ext end_page_ext suspend_page resume_page
begin_document begin_document begin_document_callback (C/C++ only) end_document get_buffer begin_dpart end_dpart begin_page_ext end_page_ext suspend_page resume_page define_layer
begin_document begin_document begin_document_callback (C/C++ only) end_document get_buffer begin_dpart end_dpart begin_page_ext end_page_ext suspend_page resume_page define_layer set_layer_dependency

Font
load_font
close_font
setfont
info_font
begin_font
end_font
begin_glyph_ext
end_glyph
encoding_set_char
Simple Text Output
set_text_pos
show
show_xy
continue_text
stringwidth
Unicode Conversion
convert to unicode

Text Formatting
set_text_option
fit_textline
info_textline
add_textflow
create_textflow
fit_textflow
info_textflow
delete_textflow
Table Formatting
add_table_cell
fit_table
info_table
delete_table
Matchboxes
info_matchbox

Color
setcolor
load_iccprofile
makespotcolor
create_devicen
shading
shading_pattern
shfill
begin_pattern_ext
end_pattern
Image and template
load_image
close_image
fit_image
info_image
begin_template_ext
end_template_ext
SVG Graphics
load_graphics
close_graphics
fit_graphics
info_graphics

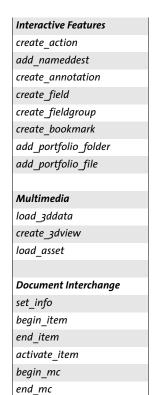
Graphics State
set_graphics_option
setlinewidth
save
restore
create_gstate
set_gstate
Coordinate Transformation
<b>Coordinate Transformation</b> translate
translate
translate scale
translate scale rotate

setmatrix

Path Construction
moveto
lineto
curveto
circle
arc
arcn
circular_arc
ellipse
elliptical_arc
rect
closepath
Path Painting and Clipping
stroke
closepath_stroke
fill
fill_stroke
closepath_fill_stroke
clip
endpath
Path Objects
add_path_point
1
draw_path

delete\_path

## PDI open\_pdi\_document open pdi callback (C/C++ only)close\_pdi\_document open\_pdi\_page close\_pdi\_page fit\_pdi\_page info\_pdi\_page process\_pdi pCOS pcos\_get\_number pcos\_get\_string pcos\_get\_stream Block Filling (PPS) fill\_textblock fill\_imageblock fill\_pdfblock fill\_graphicsblock



mc\_point

# **B List of all Options and Keywords**

&

This index contains an alphabetical list of all options and keywords along with the functions in which they can be used. Click on the page number to jump to the description.

alignment

in add/create textflow() 96

<b>&amp;name</b> option list macro call in fit_textflow() 101	in create_annotation() 217
	suboption for leader in fit/info_textline() and
3D	add/create_textflow() 92
	alpha keyword for the type suboption of
3Dactivate in create_annotation() 250	softmask in create_gstate() 140
3Ddata in create_annotation() 250	alphachannelname in load_image() 171
3Dinitialview in create_annotation() 250	alphaisshape in create gstate() 139
3Dinteractive in create_annotation() 250	Alt in begin_item() and the tag option 264
<b>3Dshared</b> in create_annotation() 250	alternate
<b>3Dview</b> in create_action() 232	in create devicen() 163
	angle keyword in info_textline() 93
A	angularunit suboption for georeference 243
	animation suboption for the activate suboption
acrobat in info_font() 72	of richmedia in create_annotation() 255
action	annotation suboption for targetpath in
in begin/end_page_ext() 53	create_action() 235
in create_annotation() 217	annotationtype in add_table_cell() and
in create_bookmark() 213	suboption for the caption option 115
in create_field/group() 226	annotcolor in create_annotation() 217
in end_document() 43	antialias
in process_pdi() 201	in shading() and suboption of the shading
activate suboption of richmedia in	graphics appearance option 165
create_annotation() 254	api in info_font() 71, 72
activeitemid keyword in get_option() 29	apiversion sub-suboption for portfolio in
activeitemindex keyword in get_option() 29	PDF_add_portfolio_file/folder() 242
activeitemisinline keyword in get_option() 29	area suboption for fill in fit_table() 118
activeitemkidcount keyword in get_option() 29	
activeitemname keyword in get_option() 29	<pre>areaunit suboption for georeference 243 artbox in begin/end_page_ext() 53</pre>
activeitemstandardname keyword in	artifactsubtype in begin_item() and the tag
get_option() 29	
actual in info_font() 71	option 264  artifacttype in begin item() and the tag option
actualtext	264
in set_text_option(), fit_textline(), and	ascender
fill_textblock() 75	
ActualText in begin_item() and the tag option	in info_font() 71
264	in load_font() 65
addfitbox suboption for wrap in fit textflow()	keyword in info_textline() 93
108	asciifile in set_option() 25
addpath keyword in add path point() 151	assets
adjustmethod in add/create_textflow() 98	sub-suboption for portfolio in
adjustpage	PDF_add_portfolio_file/folder() 242
in fit_image/fit_graphics/fit_pdi_page() 174	suboption of richmedia in
in fit_pdi_page() 198	create_annotation() 254
advancedlinebreak in add/create_textflow() 98	associatedfiles
<del>-</del> -	in begin/end_dpart() 270
align	in begin/end_page_ext() 53
in draw_path() 125	in end_document() 43
keyword for the transform option in	in load_image(), load_graphics(),
begin_pattern_ext() 188	open_pdi_page(), and begin_template_ext()
alignchar in fit/info_textline() 125	186

Attached in begin_item() and the tag option 264 attachment in create_annotation() 217 attachmentpassword in begin_document() 47 attachmentpoint in draw_path() 125 attachments in begin/end_document() 43 autospace in set_option() 25 autosubsetting in load_font() 65 autoxmp in begin/end_document() 43 avoidbreak in add/create_textflow() 98 avoiddemostamp in set_option() 25	in begin_glyph_ext() 86 in begin_pattern_ext() 167 in draw_path() 154 in shading() and suboption of the shading graphics appearance option 165 keyword in info_*() 130 keyword in info_matchbox() 134 keyword in info_textflow() 110 suboption for viewports option in begin/
avoidemptybegin in add/create_textflow() 97 avoidwordsplitting in add_table_cell() 113 in fit_textflow() 104	end_page_ext() 243 bounds suboption for georeference 243 boxes suboption for wrap in fit_textflow() 108 boxexpand in open_pdi_page() 196
backdropcolor suboption of softmask in create _gstate() 140 background in create _3dview() 246 backgroundcolor in create _field/group() 226 barcode in create _field/group() 226 BBox in begin_item() and the tag option 264 bboxexpand in draw_path() 154 bboxwidth, bboxheight keywords in info_path() 155 begoptlistchar in create_textflow() 102 beziers suboption for wrap in fit_textflow() 108 bitreverse in load_image() 172 bleedbox in begin/end_page_ext() 53 blendmode in create_gstate() 139 blind     in fit_table() 117     in fit_textflow() 104     in many functions 125 block in process_pdi() 202 blockname suboption of block in process_pdi() 202 blocks in begin/end_page_ext() 53 bookmark in begin_item() and the tag option 264 bordercolor in create_field/group() 226 borderstyle     in create_annotation() 217     in create_field/group() 226 borderwidth in several functions 135 bottom in add_nameddest() and suboption for destination in create_action(), create_annotation(), create_bookmark() and begin/end_document() 236	boxheight suboption for matchbox 131 boxlinecount keyword in info_textflow() 110 boxsize in various functions 126 boxwidth suboption for matchbox 131 bpc in load_image() 172 buttonlayout in create_field/group() 226 buttonstyle in create_field/group() 226 calloutline in create_annotation() 217 camerazworld in create_adview() 246 canonicaldate in create_action() 232 capheight     in info_font() 71     in load_font() 65     keyword in info_textline() 93 caption     in create_field/group() 227     in fit_table() 117     suboption for the barcode option in create_field/group() 230 captiondown in create_annotation() 217 captionoffset in create_annotation() 217 captionposition in create_field/group() 227 cascadedflate in load_image() 171 category sub-suboption for portfolio in     PDF_add_portfolio_file/folder() 242 centerwindow suboption for viewerpreferences     in begin/end_document() 50 charclass in add/create_textflow() 100 charref
	in set_option() 26 in set_text_option(), fit/info_textline(), fill_textblock() and add/create_textflow() 75 charspacing in create_field/group() 227 in set_text_option(), fit/info_textline(), fill_textblock() and add/create_textflow() 76 checkcolorspace keyword in info_image() 176

checkoutputintentprofile in	continuetextflow in add_table_cell() 113
open_pdi_document()	control keyword in add_path_point() 151
checktags	convert in pcos_get_stream() 205
in begin_document() 46	<b>copy</b> in create_pvf() 34
in open_pdi_document() 192	<b>copyglobals</b> in load_image() 173
checktransgroupprofile in open_pdi_page() 196	<pre>count keyword in info_matchbox() 134</pre>
children in set_layer_dependency() 60	coversheet suboption for portfolio in
<b>cid</b> in info_font() 70, 71	end_document() 240
cidfont in info_font() 71	coversheetfolder suboption for portfolio in
circle keyword in add_path_point() 151	end_document() 240
circles suboption for wrap in fit_textflow() 108	<b>crease</b> suboption for rendermode in
circular keyword in add_path_point() 151	create_3dview() 249
classes suboption for logging in set_option() 19	<pre>createdate in create_annotation() 218</pre>
<b>clip</b> in draw_path() 154	<b>createfittext</b> in fit_textflow() 104
clipping suboption for matchbox 132	<pre>createlastindent in fit_textflow() 104</pre>
clippingarea in open_pdi_page() 196	creatematchboxes suboption for wrap in
clippingpath keyword in info_image() 176	fit_textflow() 108
clippingpathname in load_image() 171	createoutput in begin_document() 48
cliprule in several functions 135	createpvf in begin_document() 48
clockwise	createrichtext in create_annotation() 218
in add_path_point() 152	createtemplatein load_image() 171
in elliptical_arc() 148	createwrapbox suboption for matchbox 132
cloneboxes	<b>creatorinfo</b> in define_layer() 58
in fit_pdi_page() 198	cropbox in begin/end_page_ext() 53
in open_pdi_page() 197	ctm_a/b/c/d/e/f keywords in get_option() 29
close	<pre>currentvalue in create_field/group() 227</pre>
in add_path_point() 152	currentx/y keywords in get_option() 29
in draw_path() 154	curve keyword in add_path_point() 151
cloudy in create_annotation() 217	custom in create_annotation() 218
	<pre>customtag in begin_item() and the tag option</pre>
CMap in set_option() 26	
code	264
code	264
code in begin_glyph_ext() 86 in info_font() 70, 71	264 D
code in begin_glyph_ext() 86 in info_font() 70, 71 codepage in info_font() 71	D dasharray
code in begin_glyph_ext() 86 in info_font() 70, 71 codepage in info_font() 71 codepagelist in info_font() 71	D  dasharray  in add_path_point() 152
code in begin_glyph_ext() 86 in info_font() 70, 71 codepage in info_font() 71 codepagelist in info_font() 71 colorize in load_image() 171	D  dasharray  in add_path_point() 152  in create_annotation() 218
code in begin_glyph_ext() 86 in info_font() 70, 71 codepage in info_font() 71 codepagelist in info_font() 71 colorize in load_image() 171 colorized in begin_font() 84	D  dasharray  in add_path_point() 152  in create_annotation() 218  in create_field/group() 227
code in begin_glyph_ext() 86 in info_font() 70, 71 codepage in info_font() 71 codepagelist in info_font() 71 colorize in load_image() 171 colorized in begin_font() 84 colscalegroup in add_table_cell() 113	D  dasharray  in add_path_point() 152  in create_annotation() 218  in create_field/group() 227  in set_text_option(), fit/info_textline(),
code in begin_glyph_ext() 86 in info_font() 70, 71 codepage in info_font() 71 codepagelist in info_font() 71 colorize in load_image() 171 colorized in begin_font() 84 colscalegroup in add_table_cell() 113 colspan in add_table_cell() 113	D  dasharray  in add_path_point() 152  in create_annotation() 218  in create_field/group() 227  in set_text_option(), fit/info_textline(),  fill_textblock() and add/create_textflow() 76
code in begin_glyph_ext() 86 in info_font() 70, 71 codepage in info_font() 71 colorize in load_image() 171 colorized in begin_font() 84 colscalegroup in add_table_cell() 113 colspan in add_table_cell() 113 ColSpan in begin_item() and the tag option 264	D  dasharray  in add_path_point() 152  in create_annotation() 218  in create_field/group() 227  in set_text_option(), fit/info_textline(),  fill_textblock() and add/create_textflow() 76  in several functions 135
code in begin_glyph_ext() 86 in info_font() 70, 71 codepage in info_font() 71 codepagelist in info_font() 71 colorize in load_image() 171 colorized in begin_font() 84 colscalegroup in add_table_cell() 113 colspan in add_table_cell() 113	D  dasharray  in add_path_point() 152  in create_annotation() 218  in create_field/group() 227  in set_text_option(), fit/info_textline(),  fill_textblock() and add/create_textflow() 76  in several functions 135  dashphase
code in begin_glyph_ext() 86 in info_font() 70, 71 codepage in info_font() 71 colorize in load_image() 171 colorized in begin_font() 84 colscalegroup in add_table_cell() 113 colspan in add_table_cell() 113 ColSpan in begin_item() and the tag option 264 colwidth in add_table_cell() 113	D  dasharray  in add_path_point() 152  in create_annotation() 218  in create_field/group() 227  in set_text_option(), fit/info_textline(), fill_textblock() and add/create_textflow() 76  in several functions 135  dashphase  in add_path_point() 152
code in begin_glyph_ext() 86 in info_font() 70, 71 codepage in info_font() 71 colorize in load_image() 171 colorized in begin_font() 84 colscalegroup in add_table_cell() 113 colspan in add_table_cell() 113 ColSpan in begin_item() and the tag option 264 colwidth in add_table_cell() 113 colwidthdefault in fit_table() 117 comb in create_field/group() 227	D  dasharray  in add_path_point() 152  in create_annotation() 218  in create_field/group() 227  in set_text_option(), fit/info_textline(), fill_textblock() and add/create_textflow() 76  in several functions 135  dashphase  in add_path_point() 152  in several functions 135
code in begin_glyph_ext() 86 in info_font() 70, 71 codepage in info_font() 71 colorize in load_image() 171 colorized in begin_font() 84 colscalegroup in add_table_cell() 113 colspan in add_table_cell() 113 ColSpan in begin_item() and the tag option 264 colwidth in add_table_cell() 113 colwidthdefault in fit_table() 117	D  dasharray  in add_path_point() 152  in create_annotation() 218  in create_field/group() 227  in set_text_option(), fit/info_textline(), fill_textblock() and add/create_textflow() 76  in several functions 135  dashphase  in add_path_point() 152  in several functions 135  dataprep suboption for the barcode option in
code in begin_glyph_ext() 86 in info_font() 70, 71 codepage in info_font() 71 codepagelist in info_font() 71 colorize in load_image() 171 colorized in begin_font() 84 colscalegroup in add_table_cell() 113 colspan in add_table_cell() 113 ColSpan in begin_item() and the tag option 264 colwidth in add_table_cell() 117 comb in create_field/group() 227 comment option list macro definition in	D  dasharray  in add_path_point() 152  in create_annotation() 218  in create_field/group() 227  in set_text_option(), fit/info_textline(), fill_textblock() and add/create_textflow() 76  in several functions 135  dashphase  in add_path_point() 152  in several functions 135  dataprep suboption for the barcode option in create_field/group() 230
code in begin_glyph_ext() 86 in info_font() 70, 71 codepage in info_font() 71 colorize in load_image() 171 colorized in begin_font() 84 colscalegroup in add_table_cell() 113 colspan in add_table_cell() 113 ColSpan in begin_item() and the tag option 264 colwidth in add_table_cell() 113 colwidthdefault in fit_table() 117 comb in create_field/group() 227 comment option list macro definition in fit_textflow() 99	D  dasharray  in add_path_point() 152  in create_annotation() 218  in create_field/group() 227  in set_text_option(), fit/info_textline(), fill_textblock() and add/create_textflow() 76  in several functions 135  dashphase  in add_path_point() 152  in several functions 135  dataprep suboption for the barcode option in create_field/group() 230  datestring in create_annotation() 218
code in begin_glyph_ext() 86 in info_font() 70, 71 codepage in info_font() 71 colorize in load_image() 171 colorized in begin_font() 84 colscalegroup in add_table_cell() 113 colspan in add_table_cell() 113 ColSpan in begin_item() and the tag option 264 colwidth in add_table_cell() 117 comb in create_field/group() 227 comment option list macro definition in fit_textflow() 99 commitonselect in create_field/group() 227	D  dasharray in add_path_point() 152 in create_annotation() 218 in create_field/group() 227 in set_text_option(), fit/info_textline(), fill_textblock() and add/create_textflow() 76 in several functions 135  dashphase in add_path_point() 152 in several functions 135  dataprep suboption for the barcode option in create_field/group() 230  datestring in create_annotation() 218  deactivate suboption of richmedia in
code in begin_glyph_ext() 86 in info_font() 70, 71 codepage in info_font() 71 colorize in load_image() 171 colorized in begin_font() 84 colscalegroup in add_table_cell() 113 colspan in add_table_cell() 113 ColSpan in begin_item() and the tag option 264 colwidth in add_table_cell() 117 comb in create_field/group() 227 comment option list macro definition in fit_textflow() 99 commitonselect in create_field/group() 227 compatibility in begin_document() 45	D  dasharray in add_path_point() 152 in create_annotation() 218 in create_field/group() 227 in set_text_option(), fit/info_textline(), fill_textblock() and add/create_textflow() 76 in several functions 135  dashphase in add_path_point() 152 in several functions 135  dataprep suboption for the barcode option in create_field/group() 230  datestring in create_annotation() 218  deactivate suboption of richmedia in create_annotation() 254
code in begin_glyph_ext() 86 in info_font() 70, 71 codepage in info_font() 71 codepagelist in info_font() 71 colorize in load_image() 171 colorized in begin_font() 84 colscalegroup in add_table_cell() 113 colspan in add_table_cell() 113 ColSpan in begin_item() and the tag option 264 colwidth in add_table_cell() 113 colwidthdefault in fit_table() 117 comb in create_field/group() 227 comment option list macro definition in     fit_textflow() 99 commitonselect in create_field/group() 227 compatibility in begin_document() 45 components in load_image() 172	dasharray in add_path_point() 152 in create_annotation() 218 in create_field/group() 227 in set_text_option(), fit/info_textline(), fill_textblock() and add/create_textflow() 76 in several functions 135 dashphase in add_path_point() 152 in several functions 135 dataprep suboption for the barcode option in create_field/group() 230 datestring in create_annotation() 218 deactivate suboption of richmedia in create_annotation() 254 debugshow in fit_table() 117
code in begin_glyph_ext() 86 in info_font() 70, 71 codepage in info_font() 71 colorize in load_image() 171 colorized in begin_font() 84 colscalegroup in add_table_cell() 113 colspan in add_table_cell() 113 ColSpan in begin_item() and the tag option 264 colwidth in add_table_cell() 113 colwidthdefault in fit_table() 117 comb in create_field/group() 227 comment option list macro definition in     fit_textflow() 99 commitonselect in create_field/group() 227 components in load_image() 172 compress     in set_option() 26	dasharray in add_path_point() 152 in create_annotation() 218 in create_field/group() 227 in set_text_option(), fit/info_textline(), fill_textblock() and add/create_textflow() 76 in several functions 135 dashphase in add_path_point() 152 in several functions 135 dataprep suboption for the barcode option in create_field/group() 230 datestring in create_annotation() 218 deactivate suboption of richmedia in create_annotation() 254 debugshow in fit_table() 117 decorationabove in set_text_option(), fit/
code in begin_glyph_ext() 86 in info_font() 70, 71 codepage in info_font() 71 codepagelist in info_font() 71 colorize in load_image() 171 colorized in begin_font() 84 colscalegroup in add_table_cell() 113 colspan in add_table_cell() 113 ColSpan in begin_item() and the tag option 264 colwidth in add_table_cell() 113 colwidthdefault in fit_table() 117 comb in create_field/group() 227 comment option list macro definition in     fit_textflow() 99 commitonselect in create_field/group() 227 compatibility in begin_document() 45 components in load_image() 172 compress	dasharray in add_path_point() 152 in create_annotation() 218 in create_field/group() 227 in set_text_option(), fit/info_textline(), fill_textblock() and add/create_textflow() 76 in several functions 135 dashphase in add_path_point() 152 in several functions 135 dataprep suboption for the barcode option in create_field/group() 230 datestring in create_annotation() 218 deactivate suboption of richmedia in create_annotation() 254 debugshow in fit_table() 117
code in begin_glyph_ext() 86 in info_font() 70, 71 codepage in info_font() 71 codepagelist in info_font() 71 colorize in load_image() 171 colorized in begin_font() 84 colscalegroup in add_table_cell() 113 colspan in add_table_cell() 113 ColSpan in begin_item() and the tag option 264 colwidth in add_table_cell() 117 comb in create_field/group() 227 comment option list macro definition in fit_textflow() 99 commitonselect in create_field/group() 227 compatibility in begin_document() 45 components in load_image() 172 compress in set_option() 26 suboption for metadata 261	dasharray in add_path_point() 152 in create_annotation() 218 in create_field/group() 227 in set_text_option(), fit/info_textline(), fill_textblock() and add/create_textflow() 76 in several functions 135 dashphase in add_path_point() 152 in several functions 135 dataprep suboption for the barcode option in create_field/group() 230 datestring in create_annotation() 218 deactivate suboption of richmedia in create_annotation() 254 debugshow in fit_table() 117 decorationabove in set_text_option(), fit/ info_textline(), fill_textblock() and add/
in begin_glyph_ext() 86 in info_font() 70, 71 codepage in info_font() 71 codepagelist in info_font() 71 colorize in load_image() 171 colorized in begin_font() 84 colscalegroup in add_table_cell() 113 colspan in add_table_cell() 113 ColSpan in begin_item() and the tag option 264 colwidth in add_table_cell() 117 comb in create_field/group() 227 comment option list macro definition in     fit_textflow() 99 commitonselect in create_field/group() 227 compatibility in begin_document() 45 components in load_image() 172 compress     in set_option() 26     suboption for metadata 261 condition suboption for the activate suboption of	dasharray in add_path_point() 152 in create_annotation() 218 in create_field/group() 227 in set_text_option(), fit/info_textline(), fill_textblock() and add/create_textflow() 76 in several functions 135 dashphase in add_path_point() 152 in several functions 135 dataprep suboption for the barcode option in create_field/group() 230 datestring in create_annotation() 218 deactivate suboption of richmedia in create_annotation() 254 debugshow in fit_table() 117 decorationabove in set_text_option(), fit/ info_textline(), fill_textblock() and add/ create_textflow() 76
in begin_glyph_ext() 86 in info_font() 70, 71 codepage in info_font() 71 codepagelist in info_font() 71 colorize in load_image() 171 colorized in begin_font() 84 colscalegroup in add_table_cell() 113 colspan in add_table_cell() 113 ColSpan in begin_item() and the tag option 264 colwidth in add_table_cell() 113 colwidthdefault in fit_table() 117 comb in create_field/group() 227 comment option list macro definition in     fit_textflow() 99 commitonselect in create_field/group() 227 compatibility in begin_document() 45 components in load_image() 172 compress     in set_option() 26     suboption for metadata 261 condition suboption for the activate suboption of     richmedia in create_annotation() 255 configuration suboption of richmedia in     create_annotation() 254	D  dasharray in add_path_point() 152 in create_annotation() 218 in create_field/group() 227 in set_text_option(), fit/info_textline(), fill_textblock() and add/create_textflow() 76 in several functions 135  dashphase in add_path_point() 152 in several functions 135  dataprep suboption for the barcode option in create_field/group() 230  datestring in create_annotation() 218  deactivate suboption of richmedia in create_annotation() 254  debugshow in fit_table() 117  decorationabove in set_text_option(), fit/ info_textline(), fill_textblock() and add/ create_textflow() 76  defaultcmyk
in begin_glyph_ext() 86 in info_font() 70, 71 codepage in info_font() 71 codepagelist in info_font() 71 colorize in load_image() 171 colorized in begin_font() 84 colscalegroup in add_table_cell() 113 colspan in add_table_cell() 113 ColSpan in begin_item() and the tag option 264 colwidth in add_table_cell() 113 colwidthdefault in fit_table() 117 comb in create_field/group() 227 comment option list macro definition in     fit_textflow() 99 commitonselect in create_field/group() 227 compatibility in begin_document() 45 components in load_image() 172 compress     in set_option() 26     suboption for metadata 261 condition suboption for the activate suboption of     richmedia in create_annotation() 255 configuration suboption of richmedia in	D  dasharray in add_path_point() 152 in create_annotation() 218 in create_field/group() 227 in set_text_option(), fit/info_textline(), fill_textblock() and add/create_textflow() 76 in several functions 135  dashphase in add_path_point() 152 in several functions 135  dataprep suboption for the barcode option in create_field/group() 230  datestring in create_annotation() 218  deactivate suboption of richmedia in create_annotation() 254  debugshow in fit_table() 117  decorationabove in set_text_option(), fit/ info_textline(), fill_textblock() and add/ create_textflow() 76  defaultcmyk in begin_font() 84
in begin_glyph_ext() 86 in info_font() 70, 71 codepage in info_font() 71 codepagelist in info_font() 71 colorize in load_image() 171 colorized in begin_font() 84 colscalegroup in add_table_cell() 113 colspan in add_table_cell() 113 ColSpan in begin_item() and the tag option 264 colwidth in add_table_cell() 113 colwidthdefault in fit_table() 117 comb in create_field/group() 227 comment option list macro definition in     fit_textflow() 99 commitonselect in create_field/group() 227 compatibility in begin_document() 45 components in load_image() 172 compress     in set_option() 26     suboption for metadata 261 condition suboption for the activate suboption of     richmedia in create_annotation() 255 configuration suboption of richmedia in     create_annotation() 254	D  dasharray  in add_path_point() 152  in create_annotation() 218  in create_field/group() 227  in set_text_option(), fit/info_textline(), fill_textblock() and add/create_textflow() 76  in several functions 135  dashphase  in add_path_point() 152  in several functions 135  dataprep suboption for the barcode option in create_field/group() 230  datestring in create_annotation() 218  deactivate suboption of richmedia in create_annotation() 254  debugshow in fit_table() 117  decorationabove in set_text_option(), fit/ info_textline(), fill_textblock() and add/ create_textflow() 76  defaultcmyk in begin_font() 84 in begin_page_ext() 53
in begin_glyph_ext() 86 in info_font() 70, 71 codepage in info_font() 71 codepagelist in info_font() 71 colorize in load_image() 171 colorized in begin_font() 84 colscalegroup in add_table_cell() 113 colspan in add_table_cell() 113 ColSpan in begin_item() and the tag option 264 colwidth in add_table_cell() 113 colwidthdefault in fit_table() 117 comb in create_field/group() 227 comment option list macro definition in     fit_textflow() 99 commitonselect in create_field/group() 227 compatibility in begin_document() 45 components in load_image() 172 compress     in set_option() 26     suboption for metadata 261 condition suboption for the activate suboption of     richmedia in create_annotation() 255 configuration suboption of richmedia in     create_annotation() 254 containertype in poca_new() 37	D  dasharray  in add_path_point() 152  in create_annotation() 218  in create_field/group() 227  in set_text_option(), fit/info_textline(), fill_textblock() and add/create_textflow() 76  in several functions 135  dashphase  in add_path_point() 152  in several functions 135  dataprep suboption for the barcode option in create_field/group() 230  datestring in create_annotation() 218  deactivate suboption of richmedia in create_annotation() 254  debugshow in fit_table() 117  decorationabove in set_text_option(), fit/ info_textline(), fill_textblock() and add/ create_textflow() 76  defaultcmyk in begin_font() 84 in begin_page_ext() 53 in load_graphics() and begin_template_ext()

defaultfontfamily in load_graphics() 178, 181 defaultfontoptions in load_graphics() 178	<pre>documentattachment in load_asset() and suboption for other functions 252</pre>
defaultgray	doubleadapt suboption for matchbox 132
in begin_font() 84	doubleoffset suboption for matchbox 132
in begin_page_ext() 53	down suboption for template in
in load_graphics(), begin_template_ext() and	create_annotation() 222
begin_pattern_ext() 186	<b>dpi</b> in load_image() 126
defaultimageoptions in load_graphics() 178	dpm in begin/end_dpart() 270
defaultrgb	drawbottom, drawleft, drawright, drawtop
in begin_font() 84	suboptions for matchbox 132
in begin_page_ext() 53	dropcorewidths in load_font() 65
in load_graphics(), begin_template_ext() and	duplex suboption for viewerpreferences in begin
begin_pattern_ext()	end_document() 50
defaultstate in define_layer() 58	duration
defaultvalue in create_field/group() 227	in begin/end_page_ext() 53
defaultview in load_3d() 245	in create_action() 232
depend in set_layer_dependency() 60	<u>_</u>
descender	E
in info_font() 71	L
in load_font() 65	<b>E</b> in begin_item() and the tag option 264
keyword in info_textline() 93	ecc suboption for the barcode option in
description	create_field/group() 230
in load_asset() and suboption for other	editable in create_field/group() 227
functions 252	<pre>ellipse keyword in add_path_point() 151</pre>
in load_iccprofile() 159	elliptical keyword in add_path_point() 151
keyword in info_graphics() 182	<b>embedding</b> in load_font() 65
sub-suboption for portfolio in	<b>embedprofile</b> in load_iccprofile() 159
PDF_add_portfolio_file/folder() 242	enable
destination	suboption for 3Dactivate in
in begin/end_document() 43	create_annotation() 250
in create_action() 232	suboption for logging in set_option() 18
in create_annotation() 218	enablestate suboption for 3Dactivate in
in create_bookmark() 213	create_annotation() 250
destname	encoding
in create_action() 232	in info_font() 71
in create_annotation() 218	in load_font() 65
in create_bookmark() 213	Encoding in set_option() 26
in end_document() 43 suboption for targetpath in create_action()	end
	suboption for matchbox 132
235 devicencolors in load_graphics() 178	suboption of the shading graphics
direct in poca_insert() 38, 39	appearance option 165
direction suboption for viewerpreferences in	endcolor in shading() and suboption of the
begin/end document() 50	shading graphics appearance option 165
disable	endingstyles in create_annotation() 219
suboption for 3Dactivate in	<pre>endoptlistchar in create_textflow() 102</pre>
create_annotation() 250	endx, endy keywords in info textline() 93
suboption for logging in set_option() 18	entire suboption for background in
suboption for shadow in add/	create_3dview() 246
create_textflow() 77	enumeratefonts in set_option() 26
<b>disablestate</b> suboption for 3Dactivate in	environment suboption for pdfvt in
create_annotation() 250	load_image(), load_graphics(),
display	open_pdi_page() and begin_template_ext()
in create_annotation() 218	189
in create_field/group() 227	epsg suboption for the coords and displaycoords
displaydoctitle suboption for viewerpreferences	suboptions of georeference 244
in begin/end_document() 50	errorconditions in load_graphics() 179
displaysystem suboption for georeference 244	errorpolicy option for various functions 21

escapesequence	<b>fileselect</b> in create_field/group() 227
in set_option() 26	fill
in set_text_option(), fit/info_textline(),	in add_path_point() 152
fill_textblock() and add/create_textflow() 75	in draw_path() 154
exceedlimit suboption for matchbox 132	in fit_table() 118
exchangefillcolors in fit_textflow() 105	fillcolor
exchangestrokecolors in fit_textflow() 105	in add_path_point() 152
exclude in create_action() 232	in create_annotation() 219
exists keyword in info_matchbox() 134	in create_field/group() 227
exportable in create_field/group() 227	in set_text_option(), fit/info_textline(),
exportmethod in create_action() 233	fill_textblock() and add/create_textflow() 76
extendo, extend1 in shading() and suboption of	
the graphics appearance option 165	in several functions 135
external in load_asset() and suboption for other	suboption for background in create_3dview()
functions 252	246
	suboption for leader in fit/info_textline() and add/create_textflow() 92
F	suboption for shadow in add/
facecolor suboption for rendermode in	create_textflow() 77
create_3dview() 249	fillrule
fakebold in set_text_option(), fit/info_textline(),	in add_path_point() 152
fill_textblock() and add/create_textflow() 76	in several functions 135
faked in info_font() 71	suboption for wrap in fit_textflow() 108
fallbackfont in info_font() 71	
fallbackfontfamily in load_graphics() 179	firstbodyrow keyword in info_table() 120
fallbackfontoptions in load_graphics() 179	firstdraw in fit_table() 118
fallbackfonts in load_font() 66	firstlinedist
fallbackheight in load_graphics() 179	in fit_textflow() 105
	keyword in info_textflow() 110
fallbackimage in load_graphics() 179	firstparalinecount keyword in info_textflow() 110
fallbackwidth in load_graphics() 179	<b>fitannotation</b> in add_table_cell() and suboption
familyname	for the caption option 115
in begin_font() 84	<b>fitfield</b> in add_table_cell() 115
in info_font() 71	fitgraphics in add_table_cell() and suboption for
feature in info_font() 72	the caption option 114
featurelist in info_font() 72	<b>fitheight</b> keyword for the type option for
features in fit/info_textline(), fill_textblock() and	add_nameddest(), as well as for the
add/create_textflow() 93	destination option 237
fieldlist in add_portfolio_folder() 238	fitimage in add_table_cell() and suboption for
fieldname in add_table_cell() and suboption for	the caption option 114
the caption option 115	fitmethod
fieldtype	in create_field/group() 228
in add_table_cell() and suboption for the	in fit_textflow() 105
caption option 115	in various functions 126
in create_fieldgroup() 227	suboption for template in
filemode in begin_document() 48	create_annotation() 222
filename	fitpath in add_table_cell() and suboption for the
in create_action() 233	caption option 114
in load_asset() and suboption for other	
functions 253	<b>fitpdipage</b> in add_table_cell() and suboption for
keyword in info_graphics() 182	the caption option 114
keyword in info_image() 176	fitrect keyword for the type option for
suboption for logging in set_option() 18	add_nameddest(), as well as for the
suboption for metadata 261	destination option 237
suboption for reference in	fitscalex, fitscaley keywords in info_*() 130
begin_template_ext(), load_image(), and	fittext keyword in info_textflow() 110
open_pdi_page() 188	fittextflow in add_table_cell() and suboption for
suboption for search in begin/	the caption option 114
end_document() 44	<b>fittextline</b> in add_table_cell() and suboption for
filenamehandling in set option() 26	the caption option 115

Jittingpossible	fontstyle
keyword in info_graphics() 182	in create_bookmark() 213
keyword in info_pdi_page() 200	in info_font() 72
<b>fitvisible</b> keyword for the type option for	in load_font() 66
add_nameddest(), as well as for the	fonttype in info_font() 72
destination option 237	footer in fit_table() 118
fitvisibleheight, fitvisiblewidth keywords for the	forcebox in open_pdi_page() 197
type option for add_nameddest(), as well as	forcedheight/forcedwidth in load graphics() 179
for the destination option 237	<b>full</b> in info_font() 72
<b>fitwidth</b> keyword for the type option for	functionname in create_action() 233
add_nameddest(), as well as for the	Junetionname in create_decisin(, 255
destination option 237	<b>C</b>
fitwindow	G
keyword for the type option for	georeference
add_nameddest(), as well as for the	in load_image() 186
destination option 237	suboption for viewports in begin/
suboption for viewerpreferences in begin/	end_page_ext() 243
end_document() 50	glyphcheck
<b>fixed</b> keyword for the type option for	in set_option() 27
add_nameddest(), as well as for the	in set_text_option(), fit/info_textline(),
destination option 237	fill_textblock() and add/create_textflow() 75
fixedleading in add/create_textflow() 97	glyphid in info_font() 70, 72
fixedtextformat in create_textflow() 102	
flash sub-suboption for portfolio in	glyphname
PDF_add_portfolio_file/folder() 242	in begin_glyph_ext() 86
flatness	in info_font() 70, 72
in add_path_point() 152	graphics in add_table_cell() and suboption for
in create_gstate() 139	the caption option 115
in several functions 135	<b>graphicsheight, graphicswidth</b> keywords in
flush	info_graphics() 182
in begin_document() 48	group
suboption for logging in set_option() 18	in begin_page_ext() 53
font	in resume_page() 57
in create annotation() 219	in set_layer_dependency() 60
in create_field/group() 228	option in add_nameddest() and suboption
in set_text_option(), fit/info_textline(),	for destination option in create_action(),
fill_textblock() and add/create_textflow() 76	create_annotation(),
suboption for leader in fit/info_textline() and	begin/end_document() 236
add/create_textflow() 92	suboption for labels in begin_document() 49
FontAFM in set_option() 26	groups in begin_document() 43
fontfile in info_font() 72	gstate
fontname	in add_path_point() 152
in info_font() 72	in fit_image/fit_graphics/pdi_page() 175
in load_font() 66	in fit_pdi_page() 198
FontnameAlias in set_option() 26	in fit_table() 118
FontOutline in set_option() 27	in fit/info_textline() and add/
FontPFM in set_option() 27	create_textflow() 105
fontscale	in many graphics functions 136
in fit_textflow() 105	in set_text_option(), fit/info_textline(),
keyword in info_textflow() 110	fill_textblock() and add/create_textflow() 77
fontsize	
in create_annotation() 219	in shading_pattern() 166
in create_innotation() 219 in create_field/group() 228	suboption for shadow in add/
in info_font() 71	create_textflow() 77
in set_text_option(), fit/info_textline(),	
fill_textblock() and add/create_textflow() 77	Н
suboption for leader in fit/info_textline() and	<b>header</b> in fit_table() 118
	Headers in begin_item() and the tag option 264
add/create_textflow()	newers in begin_item() and the tag option 204

height	iconname
in add_path_point() 152	in create_annotation() 219
in begin/end_page_ext() 54	in load_image(), load_graphics(),
in load_image() 173	open_pdi_page() and begin_template_ext()
keyword in info_*() 130	186
keyword in info_matchbox() 134	iconrollover in create_field/group() 228
<b>Height</b> in begin_item() and the tag option 264	id
hide in create_action() 233	in begin_item() and the tag option 264
hidemenubar suboption for viewerpreferences in	sub-suboption for portfolio in
begin/end_document() 50	PDF_add_portfolio_file/folder() 242
hidetoolbar suboption for viewerpreferences in	ignoreclippingpath in fit_image() 175
begin/end_document() 50	ignoremask in load_image() 171
hidewindowui suboption for viewerpreferences	ignoreorientation
in begin/end_document() 50	in fit_image() 175
highlight	in load_image() 171
in create_annotation() 219	ignorepdfversion in open_pdi_document() 197
in create_field/group() 228	image in add_table_cell() and suboption for the
honorclippingpath in load_image() 171	caption option 115  imagehandle in load_image() 173
honoriccprofile in load_image() 171	
horboxgap keyword in info_table() 120	imageheight keyword in info_image() 176
horizscaling in set_text_option(), fit/	<pre>imagemask keyword in info_image() 176 imagetype keyword in info_image() 176</pre>
info_textline(), fill_textblock() and add/	imagetype keyword in info_image() 176 imagewidth keyword in info_image() 176
create_textflow() 77	includeoid suboption for logging in set_option()
horshrinking keyword in info_table() 120	18
horshrinklimit in fit_table() 118	<pre>includepid suboption for logging in set_option()</pre>
hortabmethod in add/create_textflow() 97	18
hortabsize in add/create_textflow() 97	<pre>includetid suboption for logging in set_option()</pre>
hostfont in info_font() 72	18
HostFont in set_option() 27	index
hypertextencoding	in begin_item() and the tag option 265
in set_option() 27	in create_bookmark() 214
suboption for labels in begin/	in info_font() 73
end_document() and label in begin/	in info_pdi_page() 200
end_page_ext() 49	in poca_insert() and poca_remove() 39
suboption for reference in	indextype suboption for search in begin/
begin_template_ext(), load_image(), and	end_document() 44
open_pdi_page() 188	infomode
suboption for viewports in begin/	in load_image() 171
end_page_ext() 243	in open_pdi_document() 192
hypertextformat in set_option() 27	keyword in info_image() 176
hyphenchar in add/create_textflow() 100	initialexportstate in define_layer() 58
	initialprintstate in define_layer() 58
	initialsubset in load_font() 66
incommon and the mount in ant aution () an	initialview suboption for portfolio in
icccomponents keyword in get_option() 29	end_document() 240
iccprofile	initialviewstate in define_layer() 59
in get_option() 30	inittextstate
in load_image() 171	in set_text_option(), fit/info_textline(),
keyword in info_image() 176	fill_textblock() and add/create_textflow() 77
ICCProfile in set_option() 27	in set_text_state() 136
iccprofilecymk, iccprofilegray, iccprofilergb in	inline
set_option() 27	in begin_item() and the tag option 265
icon	in load_image() 173
in create_field/group() 228	inmemory
sub-suboption for portfolio in	in begin_document() 48
PDF_add_portfolio_file/folder() 242	in open_pdi_document 192
icondown in create_field/group() 228	innerbox suboption for matchbox 132

inputencoding suboption for metadata 261	language
inputformat suboption for metadata 261	in define layer() 59
inreplyto in create_annotation() 219	in fit/info_textline(), fill_textblock() and add/
instance in create_action() 233	create_textflow() 93
intent in define_layer() 59	in info_font() 72
interiorcolor in create_annotation() 219	largearc
interpolate in load_image() 171	in add_path_point() 152
inversefill suboption for wrap in fit_textflow()	in elliptical_arc() 148
108	lastalignment in add/create_textflow() 97
invert in load_image() 171	lastbodyrow keyword in info_table() 120
ismap in create_action() 233	lastfont keyword in info_textflow() 110
istemplate keyword in info_graphics() 182	lastfontsize keyword in info_textflow() 110
italicangle	lastlinedist
in info_font() 72	in fit_textflow() 105
in set_text_option(), fit/info_textline(),	keyword in info_textflow() 110
fill_textblock() and add/create_textflow() 77	lastmark keyword in info_textflow() 110
item in create_bookmark() 214	lastparalinecount keyword in info_textflow() 110
itemname in create_field/group() 228	layer
itemnamelist in create_field/group() 228	in create_annotation() 219
itemtextlist in create_field/group() 228	in create_field/group() 228
remerciate in create field, group() 220	in load_image(), load_graphics(),
1	open_pdi_page() and begin_template_ext()
J	186
justifymethod in fit/info_textline() 90	layerstate in create_action() 233
	leader
K	in add/create_textflow() 97
	in fit/info_textline() 90
<b>K</b> in load_image() 173	leaderlength in create annotation() 220
<b>keepfilter</b> in pcos_get_stream() 205	<del>-</del>
keepfont in load_font() 66	leaderoffset in create_annotation() 220
keephandles in delete_table() 121	leading
keepnative	in set_text_option(), fit/info_textline(),
in info_font() 72	fill_textblock() and add/create_textflow() 77
in load_font() 66	keyword in info_textflow() 110
keepxmp suboption for metadata 261	<b>left</b> option in add_nameddest() and suboption
kerning	for destination in create_action(),
in set_option() 27	create_annotation(), create_bookmark() and
in set_text_option(), fit/info_textline(),	begin/end_document() 236
fill_textblock() and add/create_textflow() 77	leftindent in add/create_textflow() 97
kerningpairs in info_font() 72	<pre>leftlinex, leftliney keywords in info_textflow()</pre>
key	110
in poca_insert() and poca_remove() 39	license in set_option() 27
suboption for custom in create_annotation()	licensefile in set_option() 27
218	lighting in create_3dview() 247
suboption for fieldlist in add_portfolio_file/	limitcheck in begin_document() 45
folder() 240	line
suboption for properties in begin_mc() and	in create_annotation() 220
mc_point()	keyword in add_path_point() 151
_ ,	suboption for stroke in fit_table() 119
1	linearize in begin_document() 43
L .	linearunit suboption for georeference 244
label in begin/end_page_ext() 54	linecap
labels in begin/end_document() 43	in add_path_point() 152
lang	in create_gstate() 139
in begin_document() 46	in several functions 136
in load_graphics() 179	linegap
keyword in info_pdi_page() 200	in info_font() 72
Lang in begin_item() and the tag option 265	in load_font() 66

lineheight suboption for wrap in fit_textflow() 108	maxfilehandles in set_option() 27 maxlinelength keyword in info_textflow() 110
linejoin	maximes in fit_textflow() 106
in add_path_point() 152	maxliney keyword in info_textflow() 110
in create_gstate() 139	maxspacing in add/create_textflow() 98
in several functions 136	maxuvsunicode in info font() 72
linespreadlimit in fit_textflow() 105	mediabox in begin/end_page_ext() 54
linewidth	menuname in create action() 233
in add_path_point() 152	metadata 261
in create annotation() 220	in begin/end_document() 43
in create_field/group() 228	in begin/end_page_ext() 54
in create gstate() 139	in load_font() 66
in several functions 136	in load_iccprofile() 159
ListNumbering in begin_item() and the tag option	in load_image(), load_graphics(),
	open_pdi_page() and begin_template_ext()
265	186
loadtype sub-suboption for portfolio in	
PDF_add_portfolio_file/folder() 242 locale	keyword in info_graphics() 182 <b>metricsfile</b> in info_font() 72
	mimetype in load_asset() and suboption for other
in add/create_textflow() 98	
sub-suboption for portfolio in	functions 253 <b>minfontsize</b> in fit_textflow() 106, 126
PDF_add_portfolio_file/folder() 242	mingapwidth in fit_textflow() 106, 126
locked	minlinecount in add/create_textflow() 97
in create_annotation() 220	
in create_field/group() 228	minlinelength keyword in info_textflow() 110
lockedcontents in create_annotation() 220	minliney keyword in info_textflow() 110
lockmode in create_field/group() 228	minor keyword in get_option() 29
logging in set_option() 27	minrowheight in add_table_cell() 113
<b>luminosity</b> keyword for the type suboption of	minspacing in add/create_textflow() 98
softmask in create_gstate() 140	minuvsunicode in info_font() 73
	mirroringx, mirroringy
M	keywords in info_image() 176
macro option list macro definition in	keywords in info_pdi_page() 200
fit textflow() 101	miterlimit
maingid in info_font() 72	in add_path_point() 152
major keyword in get_option() 29	in create_gstate() 139
mappoints suboption for georeference 244	in several functions 136
	moddate in begin/end_document() 43
mapsystem suboption for georeference 244	modeltree suboption for 3Dactivate in
margin	create_annotation() 250
in add_table_cell() 113	move keyword in add_path_point() 151
in fit_textline() 126	movieposter in create_annotation() 220
suboption for matchbox 132	multiline in create_field/group() 229
marginbottom, marginleft, marginright,	multiselect in create_field/group() 229
margintop in add_table_cell() 113	
mark in add/create_textflow() 99	N
mask in load_image() 172	N in shading() and subantion of the shading
masked in load_image() 172	<b>N</b> in shading() and suboption of the shading
masterpassword in begin_document() 47	graphics appearance option 165
matchbox	
in add_table_cell() and suboption for the	

caption option 115 in add/create\_textflow() 99 in various functions 126 suboption for createlastindent in

fit\_textflow() 104

begin\_pattern\_ext() 188 maxchar in create\_field/group() 228 maxcode in info\_font() 72

matrix keyword for the transform option in

name	open
in add_path_point() 152	in create_annotation() 220
in create_3dview() 247	in create_bookmark() 214
in create annotation() 220	<pre>openmode in begin/end_document() 44</pre>
in info_font() 71, 72	openrect suboption for matchbox 133
in load_asset() and suboption for other	operation in create_action() 234
functions 253	optimize in begin_document() 44
keyword in info_matchbox() 134	<pre>optimizeinvisible in load_font() 67</pre>
sub-suboption for portfolio in	orientate
PDF_add_portfolio_file/folder() 242	in create_annotation() 220
suboption for matchbox 132	in create_field/group() 229
suboption for targetpath in create_action()	in fit_textflow() 106
235	in various functions 126
suboption for viewports in begin/	outlineformat in info_font() 73
end_page_ext() 243	outputblockname suboption of block in
namelist in create_action() 233	process_pdi() 202
names in create_devicen() 163	overline in set_text_option(), fit/info_textline(),
navigator suboption for portfolio in	fill_textblock() and add/create_textflow() 77
end_document() 240	overprintfill, overprintmode, overprintstroke in
newwindow in create_action() 234	create_gstate() 139
nextline in add/create_textflow() 99	<b>D</b>
nextparagraph in add/create_textflow() 99	P
nodenamelist in begin_document() 45	page
nofitlimit in add/create_textflow() 98	in load_image() 172
nonfullscreenpagemode suboption for	option in add_nameddest() and suboption
viewerpreferences in begin/end_document()	for destination in create_action(),
50	create_annotation(), create_bookmark() and
normal suboption for template in	begin/end_document() 236
create_annotation() 222	pageelement in define_layer() 59
normalize	pageheight, pagewidth
in set_text_option(), fit/info_textline(),	keywords in get_option() 29
fill_textblock() and add/create_textflow() 76	keywords in info_pdi_page() 200
numcids in info_font() 73	pagelabel suboption for reference in
numcopies suboption for viewerpreferences in	begin_template_ext(), load_image(), and
begin/end_document() 50	open_pdi_page() 188
numglyphs in info_font() 73	pagelayout in begin/end_document() 44
numpoints keyword in info_path() 155	pagenumber
numusableglyphs in info_font() 73	in begin_page_ext() 54
numusedglyphs in info_font() 73	in resume_page() 57
	suboption for labels in begin/
0	end_document() and label in begin/
U	end_page_ext() 49
<pre>objectheight, objectwidth keywords in info_*()</pre>	suboption for reference in begin_template_ext(), load_image(), and
130	open_pdi_page() 188
objectstreams in begin_document() 44	suboption for targetpath in create_action()
offset	235
suboption for shadow in add/	suboption of block in process_pdi() 202
create_textflow() 77	pages suboption for separationinfo in begin/
suboption for wrap in fit_textflow() 108	end page ext() 54
offsetbottom, offsetleft, offsetright, offsettop	painttype in begin_pattern_ext() 167
suboptions for matchbox 133	parameters in create_action() 234
onpanel in define_layer() 59	parent
opacity	in begin_item() and the tag option 265
in create_annotation() 220	in create_bookmark() 214
suboption for rendermode in create_3dview()	in set_layer_dependency() 60
249	parentlayer in open_pdi_document 192
opacityfill, opacitystroke in create_gstate() 139	parentname in create_annotation() 220

parenttitle in open_pdi_document 192	<b>presentation</b> suboption for the activate
<pre>parindent in add/create_textflow() 97</pre>	suboption of richmedia in
passthrough in load_image() 172	create_annotation() 255
password	<pre>preserveoldpantonenames in set_option() 161</pre>
in create_field/group() 229	preservepua in load_font() 67
in load_asset() and suboption for other	preserveradio in create_action() 234
functions 253	<b>printarea</b> suboption for viewerpreferences in
in open_pdi_document 192	begin/end_document() 50
	<b>printclip</b> suboption for viewerpreferences in
path	begin/end_document() 50
in add_path_point() 152	<b>printpagerange</b> suboption for viewerpreferences
in add_table_cell() and suboption for the caption option 115	in begin/end_document() 50
suboption for textpath in fit_textline() 91	printscaling suboption for viewerpreferences in
pathlength keyword in info textline() 93	begin/end_document() 50
pathref keyword in add_path_point() 151	<pre>printsubtype in define_layer() 59</pre>
paths suboption for wrap in fit_textflow() 108	process in create_devicen() 163
pdfa in begin_document() 45	<pre>properties in begin_mc() and mc_point() 268</pre>
pdfua in begin_document() 45	<b>px, py</b> keywords in info_path() 155
pdfvt	R
in begin_document() 45	
in load_image(), load_graphics(),	<b>ro</b> in shading() and suboption of the shading
open_pdi_page() and begin_template_ext()	graphics appearance option 165
186	n in shading() and suboption of the shading
<pre>pdfx in begin_document() 46</pre>	graphics appearance option 165
<b>pdi</b> keyword in get_option() 30	radians in add_path_point() 153
<pre>pdipage in add_table_cell() and suboption for the</pre>	radius in add_path_point() 153
caption option 115	<pre>readfeatures in load_font() 67</pre>
pdiusebox	<b>readkerning</b> in load_font() 67
in open_pdi_page() 197	readonly
suboption for reference in	in create_annotation() 221
begin_template_ext(), load_image(), and	in create_field/group() 229
open_pdi_page() 188	<b>readselectors</b> in load_font() 67
permissions in begin_document() 47	<b>readshaping</b> in load_font() 67
perpendiculardir keyword in info_textline() 93	readverticalmetrics in load_font() 67
picktraybypdfsize suboption for	recordlevel in begin_document() 46
viewerpreferences in begin/end_document()	recordsize in begin_document() 48
50	<pre>rect keyword in add_path_point() 151</pre>
-	rectangle keyword in info_matchbox() 134
Placement in begin_item() and the tag option 265	rectdiff in create_annotation() 221
playmode in create_annotation() 220	rectify
polar in add_path_point() 153	in add_path_point() 153
polygons suboption for wrap in fit_textflow() 108	in elliptical_arc() 148
polylinelist in create_annotation() 221	reference in begin_template_ext(),
<pre>popup in create_annotation() 221</pre>	load_graphics(), and open_pdi_page() 187
portfolio in end_document() 44	refpoint
position	in fill *block() and info_path() 127
in create_field/group() 229	in info_path() 155
in various functions 127	relation suboption for targetpath in
suboption for template in	create_action() 235
create_annotation() 222	relationship in load_asset() and suboption for
postscript in begin_template_ext() 184	other functions 253
predefcmap in info_font() 73	relative in add_path_point() 153
prefix	remove suboption for logging in set_option() 18
suboption for fieldlist in add portfolio file/	remove suboption for logging in set_option() to removeonsuccess suboption for logging in
folder() 240	
	set_option() 18 <b>removeunused</b> in define layer() 59
suboption for labels in begin/	
end_document() and label in begin/	rendercolor suboption for rendermode in
end_page_ext() 49	create_3dview() 249

renderingintent	round
in create_gstate() 140	in add_path_point() 153
in load_image() 172	in draw_path() 154
rendermode in create_3dview() 247	suboption for matchbox 133
repair in open_pdi_document 192	rowcount keyword in info_table() 120
repeatcontent in add_table_cell() 113	rowheight in add_table_cell() 114
replacedchars in info_textline() 93	rowheightdefault in fit_table() 119
replacementchar	rowjoingroup in add_table_cell() 114
in info_font() 73	rowscalegroup in add_table_cell() 114
in load_font() 67	rowspan in add_table_cell() 114
replyto in create_annotation() 221	RowSpan in begin_item() and the tag option 265
required in create_field/group() 229	rowsplit keyword in info_table() 120
required mode in open_pdi_document 193	ruler in add/create_textflow() 97
resetfont in add/create_textflow() 99	ruler in addreredite_textylow() 97
resolution suboption for the barcode option in	C
	S
create_field/group() 230  resourcefile in set_option() 27	save in add/create_textflow() 99
	saveresources in set_option() 27
resourcenumber in get_option() 30	scale
restore in add/create_textflow() 99	in various functions 127
resx, resy keywords in info_image() 176	keyword for the transform option in
return	begin_pattern_ext() 188
in add_table_cell() 114	scalex, scaley keywords in info_textline() 94
in add/create_textflow() 99	schema suboption for portfolio in
returnatmark in fit_textflow() 106	end_document() 241
returnreason	
keyword in info_table() 120	scope
keyword in info_textflow() 110	keyword in get_option() 30
revision keyword in get_option() 29	suboption for pdfvt in load_image(),
rewind	load_graphics(), open_pdi_page() and
in fit_table() 118	begin_template_ext() 189
in fit_textflow() 106	<b>Scope</b> in begin_item() and the tag option 265
richmedia in create_annotation() 221	script
richmediaargs in create_action() 234	in create_action() 234
richtext in create_field/group() 229	in fit/info_textline(), fill_textblock() and add/
<pre>right option in add_nameddest() and suboption</pre>	create_textflow() 93
for destination in create_action(),	in info_font() 72
create_annotation(),	in load_3d() 245
begin/end_document() 236	scriptlist keyword in info_textline() 94
rightindent	<b>scriptname</b> in create_action() 234
in add/create_textflow() 97	scripts suboption for the activate suboption of
suboption for createlastindent in	richmedia in create_annotation() 255
fit_textflow() 104	<b>scrollable</b> in create_field/group() 229
rightlinex, rightliney keywords in info_textflow()	<b>search</b> in begin/end_document() 44
110	<pre>searchpath in set_option() 27</pre>
righttoleft in info_textline() 94	selector
rolemap in begin_document() 46	in info_font() 70
rollover suboption for template in	keyword in info_font() 73
create annotation() 222	selectorlist keyword in info_font() 73
rotate	separationinfo in begin_page_ext() 54
in begin/end_page_ext() 54	shading in several functions 136
in create_annotation() 221	shadow in fit/info_textline(), fill_textblock() and
in fit_textflow() 106	add/create_textflow() 77
in various functions 127	shaping in fit/info_textline(), fill_textblock() and
keyword for the transform option in	add/create_textflow() 93
begin_pattern_ext() 188	shapingsupport in info_font() 73
keyword in info_pdi_page() 200	showborder
	in fit_textflow() 106
	in various functions 128
	showcaption in create_annotation() 221

showcells in fit_table() 119	strings sub-suboption for portfolio in
showcontrols in create_annotation() 221	PDF_add_portfolio_file/folder()
showgrid in fit_table() 119	<b>strips</b> keyword in info_image() 176
showtabs in fit_textflow() 106	stroke
shrinklimit	in add_path_point() 153
in add/create_textflow() 98	in draw_path() 154
in fit_textline() 128	in fit_table() 119
shrug in open_pdi_document 193	strokeadjust in create_gstate() 140
shutdownstrategy in set_option() 28	strokecolor
simplefont	in add_path_point() 152
in load_font() 67	in create_field/group() 229
singfont in info_font() 73	in set_text_option(), fit/info_textline(),
skew keyword for the transform option in	fill_textblock() and add/create_textflow() 77
begin_pattern_ext() 188	in several functions 136
skipembedding in load_font() 68	suboption for shadow in add/
smoothness in create_gstate() 140	create_textflow() 77
softmask in create_gstate() 140	strokewidth
<b>sort</b> suboption for portfolio in end_document()	in set_text_option(), fit/info_textline(),
241	fill_textblock() and add/create_textflow() 78
sorted in create_field/group() 229	suboption for shadow in add/
soundvolume in create_annotation() 221	create_textflow() 77
space in add/create_textflow() 99	strongref suboption for reference in
<pre>spellcheck in create_field/group() 229</pre>	begin_template_ext() and open_pdi_page()
split	188
keyword in info_textflow() 110	structuretype in begin_document() 47
suboption for portfolio in end_document()	style suboption for labels in begin/
241	end_document() and label in begin/
spotcolor suboption for separationinfo in begin/	end_page_ext() 49
end_page_ext() 54	<pre>subject in create_annotation() 221</pre>
spotcolorlookup in set_option() 161	<pre>submitemptyfields in create_action() 234</pre>
spotname suboption for separationinfo in begin/	<pre>submitname in create_field/group() 229</pre>
end_page_ext() 54	subpaths in draw_path() 154
spreadlimit in add/create_textflow() 98	subsetlimit in load_font() 68
stamp	<pre>subsetminsize in load_font() 68</pre>
in fit_textflow() 106	subsetting in load_font() 68
in various functions 127	Summary in begin_item() and the tag option 266
standardfont in info_font() 73	supplement in info_font() 73
start	svgpath in add_path_point() 153
suboption for labels in begin/	symbol in create_annotation() 221
end_document() and label in begin/	symbolfont in info_font() 73
end_page_ext() 49	symbology suboption for the barcode option in
suboption of the shading graphics	create_field/group() 230
appearance option 165	e.ca.co_j.c.a., g.ca.p(, 250
startcolor in shading() and suboption of the	т
shading graphics appearance option 165	T
startoffset suboption for textpath in fit_textline()	tabalignchar in add/create_textflow() 100
91	tabalignment in add/create_textflow() 97
startx, starty keywords in info_textline() 94	tableheight, tablewidth keywords in info_table()
stopcolors in shading() and suboption of the	120
shading graphics appearance option 165	taborder
stretch in begin font() 84	in begin/end_page_ext() 54
strict suboption for metadata 261	in create_field/group() 229
strikeout in set_text_option(), fit/info_textline(),	tag
fill_textblock() and add/create_textflow() 77	in begin_document() 47
stringformat	in begin_item() and the tag option 266
in set_option() 28	in fit_image(), fit_pdi_page(), fit_graphics(),
stringlimit suboption for logging in set_option()	fit_textline(), fit_textflow(), draw_path(),
18	create_annotation(), fill_*block(),
10	c.cate_annotation(), Jiii_ block(),

create_fiela() and suboption in	<b>tnumbnaii</b> in ioaa_asset() ana suboption for
add_table_cell() 267	other functions 253
tagged in begin_document() 47	tilingtype in begin_pattern_ext() 168
tagname in begin_item() and the tag option 266	title
tagtrailinghyphen in set_text_option(), fit/	in create_annotation() 222
info_textline() and fill_textblock() 78	keyword in info_graphics() 182
target	<b>Title</b> in begin_item() and the tag option 266
in create_action() 234	toggle in create_fieldgroup() 229
suboption for reference in	tolerance suboption for textpath in fit_textline()
begin_template_ext(), load_image(), and	91
open_pdi_page() 188	toolbar suboption for 3Dactivate in
targetpath	create annotation() 250
in create_action() 234	tooltip in create_field/group() 229
suboption for targetpath in create_action()	top option in add_nameddest() and suboption
	for destination in create_action(),
235	create_annotation(), create_bookmark() and
tempdirname in begin_document() 48	begin/end_document() 237
tempfilenames in begin_document() 48	topdown
template	in begin_page_ext() 54
in create_annotation() 222	in begin_pattern_ext() 168
suboption of softmask in create_gstate() 140	topindex in create_field/group() 229
templateoptions in load_graphics() 180	topindex in create_fearyfoup() 229 topleveltag keyword in info_pdi_page() 200
text	topleveltagcount keyword in info_pdi_page()
in add_table_cell() and suboption for the	200
caption option 115	
suboption for leader in fit/info_textline() and	<pre>transform in begin template ext(), load graphics(),</pre>
add/create_textflow() 92	
textcolor in create_bookmark() 214	open_pdi_page(), and begin_pattern_ext()
textendx, textendy keywords in info_textflow()	187
110	in create_devicen() 163
textflow	transition
in add_table_cell() and suboption for the	in begin/end_page_ext() 55
caption option 115	in create_action() 235
in fill_textblock() 209	translate keyword for the transform option in
suboption for createrichtext in	begin_pattern_ext() 188
create_annotation() 218	transparencygroup
textflowhandle in fill_textblock() 209	in begin/end_page_ext() 55
textformat	in open_pdi_page(), load_graphics(), and
in set_option() 28	begin_template_ext() 187
in set_text_option(), fit/info_textline(),	transparent keyword in info_image() 176
fill_textblock() and add/create_textflow() 76	<b>trimbox</b> in begin/end_page_ext() 55
textheight	<b>truncatetrailingwhitespace</b> in fit_textflow() 107
keyword in info_textflow() 110	type
keyword in info_textline() 94	in create_3dview() 247
textknockout in create_gstate() 140	in load_3d() 246
	in poca_insert() 39
textlen in create_textflow() 102	in shading() and suboption of the shading
textpath in fit/info_textline() 90	graphics appearance option 165
textrendering	keyword in info_graphics() 182
in set_text_option(), fit/info_textline(),	option in add_nameddest() and suboption
fill_textblock() and add/create_textflow() 78	for destination in create_action(),
suboption for shadow in add/	
create_textflow() 77	
<pre>textrise in set_text_option(), fit/info_textline(),</pre>	
fill_textblock() and add/create_textflow() 78	
textstate in get_option() 30	
textwidth	
keyword in info_textflow() 111	
keyword in info_textline() 94	
textx, texty keywords in get_option() 30	

create_annotation(),	V
begin/end_document() 237	<del>-</del>
suboption for custom in create_annotation()	value
218	in poca_insert() 40
suboption for fieldlist in add_portfolio_file/ folder() 240	suboption for custom in create_annotation(, 218
suboption for properties in begin_mc() and mc_point() 268	suboption for fieldlist in add_portfolio_file/ folder() 240
suboption for rendermode in create _3dview() 249	suboption for properties in begin_mc() and mc_point() 268
suboption for the coords and displaycoords	values in poca_insert() 40
suboptions of georeference 244	version sub-suboption for portfolio in
suboption of softmask in create_gstate() 140	PDF_add_portfolio_file/folder()
	vertboxgap keyword in info_table() 120
U	vertical
	in info_font() 73
U3Dpath in create_3dview() 247	in load_font() 68
underline, underlineposition, underlinewidth in	<pre>verticalalign in fit_textflow() 107 vertshrinking keyword in info_table() 120</pre>
set_text_option(), fit/info_textline(),	vertshrinklimit in fit_table() 119
fill_textblock() and add/create_textflow() 78	view suboption for the activate suboption of
unicode in info_font() 70, 73	richmedia in create_annotation() 255
unicodefont in info_font() 73	viewarea suboption for viewerpreferences in
<pre>unicodemap in load font() 68 unisonselect in create fieldgroup() 229</pre>	begin/end_document() 50
unknownchars in info_textline() 94	viewclip suboption for viewerpreferences in
unmappedchars	begin/end document() 50
in info_font() 73	viewerpreferences in begin_document() and
in info_textline() 94	end document() 45
uri in begin/end_document() 45	viewports in begin/end_page_ext() 56
url in create_action() 235	views
urls in load_iccprofile() 159	in load_3d() 246
usage	suboption of richmedia in
in load_iccprofile() 159	create_annotation() 254
in poca_new() 38	
used keyword in info_textflow() 111	W
usedglyph in info_font() 73	
useembeddedimage in info_image() 176	<pre>watermark in begin_template_ext() 184 weight</pre>
usehostfonts in set_option() 28	in begin_font() 84
usehypertextencoding in set_option() 28	in info_font() 73
uselayers in open_pdi_document 193	wellformed keyword in info_textline() 94
usematchbox in create_annotation() 222	width
usematchboxes suboption for wrap in	in add path_point() 153
fit_textflow() 108	in begin_glyph_ext() 86
usercoordinates	in begin/end_page_ext() 56
in begin_item() and the tag option 266	in load_image() 173
in create_annotation() 222	keyword in info_*() 130
in create_field/group() 230	keyword in info_matchbox() 134
in set_option() 28	<b>Width</b> in begin_item() and the tag option 266
userlog in set_option() 28	widthsonly in begin_font() 85
userpassword in begin_document() 47	willembed in info_font() 73
userunit	willsubset in info_font() 74
in begin/end_page_ext() 55	windowposition in create_annotation() 222
suboption for createrichtext in	windowscale in create_annotation() 222
create_annotation() 218	<b>wkt</b> suboption for the coords and displaycoords
usestransparency in begin_document() 46	suboptions of georeference 244
usetags	<pre>wordspacing in set_text_option(), fit/</pre>
in open_pdi_document 193	info_textline(), fill_textblock() and add/
in open_pdi_page 197	create_textflow()

worldpoints suboption for georeference 244 wrap in fit\_textflow() 107 writingdirx, writingdiry keywords in info\_textline() 94

## X

x1, y1, ..., x4, y4

keywords in info\_\*() 130

keywords in info\_matchbox() 134

keywords in info\_textflow() 111

xadvancelist in fit/info\_textline() 91

xheight

in info\_font() 74

in load\_font() 68

keyword in info\_textline() 94

xid

keyword in info\_graphics() 182

keyword in info\_image() 176

keyword in info\_pdi\_page() 200

suboption for pdfvt in begin\_template\_ext() 189

#### xrotate

in add\_path\_point() 153
in elliptical\_arc() 148
xstep in begin\_pattern\_ext() 168
xsymheight, xsymwidth suboption for the
barcode option in create\_field/group() 230
xvertline keyword in info\_table() 120

### Y

yhorline keyword in info\_table() 120
yposition suboption for leader in fit/
info\_textline() and add/create\_textflow() 92
ystep in begin pattern ext() 168

## Z

#### zoom

in add\_nameddest() and suboption for destination in create\_action(), create\_annotation(), create\_bookmark() and begin/end\_document() 237 in create\_annotation() 222 in define\_layer() 59

# **C** Revision History

Data	Changes
Date	Changes
December 15, 2016	► Updates for PDFlib 9.1.0
July 27, 2016	► Updates for PDFlib 9.0.7
November 23, 2015	► Updates for PDFlib 9.0.6
May 18, 2015	► Updates for PDFlib 9.0.5
December 16, 2014	► Updates for PDFlib 9.0.4
May 12, 2014	► Updates for PDFlib 9.0.3
December 17, 2013	► Updates for PDFlib 9.0.2
July 24, 2013	► Updates for PDFlib 9.0.1
March 11, 2013	► Updates for PDFlib 9.0.0
May 30, 2011	► Updates for PDFlib 8 VT Edition (internally 8.1.0)
May 30, 2011	► Various updates and corrections for PDFlib 8.o.3
December 09, 2010	► Various updates and corrections for PDFlib 8.0.2
September 22, 2010	► Various updates and corrections for PDFlib 8.0.1p7
April 13, 2010	► Various updates and corrections for PDFlib 8.o.1
December 04, 2009	► Updates for PDFlib 8.o.o
April 20, 2010	► Minor corrections for PDFlib 7.0.5
March 13, 2009	► Various updates and corrections for PDFlib 7.0.4
February 13, 2008	► Various updates and corrections for PDFlib 7.0.3
August 08, 2007	► Various updates and corrections for PDFlib 7.0.2
March 09, 2007	► Various updates and corrections for PDFlib 7.0.1
October 03, 2006	► Updates and restructuring for PDFlib 7.0.0; split the manual in Tutorial and API reference
February 15, 2007	► Various updates and corrections for PDFlib 6.o.4
February 21, 2006	► Various updates and corrections for PDFlib 6.0.3; added Ruby section
August 09, 2005	► Various updates and corrections for PDFlib 6.0.2
November 17, 2004	<ul> <li>► Minor updates and corrections for PDFlib 6.0.1</li> <li>► introduced new format for language-specific function prototypes in chapter 8</li> <li>► added hypertext examples in chapter 3</li> </ul>
June 18, 2004	► Major changes for PDFlib 6
January 21, 2004	► Minor additions and corrections for PDFlib 5.0.3
September 15, 2003	► Minor additions and corrections for PDFlib 5.0.2; added block specification
May 26, 2003	► Minor updates and corrections for PDFlib 5.0.1
March 26, 2003	► Major changes and rewrite for PDFlib 5.0.0
June 14, 2002	► Minor changes for PDFlib 4.0.3 and extensions for the .NET binding

Date	Changes
January 26, 2002	► Minor changes for PDFlib 4.0.2 and extensions for the IBM eServer edition
May 17, 2001	► Minor changes for PDFlib 4.0.1
April 1, 2001	► Documents PDI and other features of PDFlib 4.0.0
February 5, 2001	► Documents the template and CMYK features in PDFlib 3.5.0
December 22, 2000	► ColdFusion documentation and additions for PDFlib 3.03; separate COM edition of the manual
August 8, 2000	► Delphi documentation and minor additions for PDFlib 3.02
July 1, 2000	► Additions and clarifications for PDFlib 3.01
Feb. 20, 2000	► Changes for PDFlib 3.0
Aug. 2, 1999	► Minor changes and additions for PDFlib 2.01
June 29, 1999	► Separate sections for the individual language bindings ► Extensions for PDFlib 2.0
Feb. 1, 1999	► Minor changes for PDFlib 1.0 (not publicly released)
Aug. 10, 1998	► Extensions for PDFlib 0.7 (only for a single customer)
July 8, 1998	► First attempt at describing PDFlib scripting support in PDFlib o.6
Feb. 25, 1998	► Slightly expanded the manual to cover PDFlib 0.5
Sept. 22, 1997	► First public release of PDFlib 0.4 and this manual

# Index

Note that options and keywords are listed separately in Appendix B, page 275.

#### Α

abbreviated tagging 266 action lists in option lists 12 alignment (position option) 127 All spot color name 161 Author field 260

## В

Bézier curve 145 Boolean values in option lists 11

#### C

circles in option lists 16 CMYK color 13 cmyk keyword 14 color functions 157 color in option lists 14 Creator field 260 curves in option lists 16

## D

DeviceN color 13 devicen keyword 15 document and page functions 41 document information fields 259 document scope 17 Dublin Core 259

### F

fast Web view 43 float and integer values in option lists 12 floats in option lists 11 font scope 17 fontsize in option lists 12 function scopes 17

## G

global options 25 glyph scope 17 graphics functions 135, 177 gray keyword 14

## Н

handles in option lists 12

#### I

ICC Profiles 159
ICC-based color 13
iccbased keyword 15
iccbasedcmyk keyword 15
iccbasedgray keyword 15
iccbasedgray keyword 15
iccbasedgray keyword 15
Ideographic Variation Sequences (IVS) 67
image functions 169
import functions for PDF (PDI) 191
info fields 259
inline option lists for Textflows 102
inner cell box for table cells 113
invisible text 78
IVS 67

## Κ

Keywords field 260 keywords in option lists 11

### L

Lab color 13 lab keyword 14 landscape mode 54 linearized PDF 43 lines in option lists 15 list values in option lists 8

#### M

metadata 261

#### N

Nchannel color spaces 163 nested option lists 8 None spot color name 161 numbers in option lists 11

#### 0

object scope 17 option list syntax 7 outline text 78

#### P

page scope 17 page size formats 52 path painting and clipping 149

PDF draw path() 153 path scope 17 pattern color 14 PDF ellipse() 147 pattern keyword 15 PDF elliptical arc() 147 pattern scope 17 PDF\_encoding\_set\_char() 87 PDF end document() 42 pCOS functions 191, 203 PDF import functions (PDI) 191 PDF end dpart() 270 PDF Object Creation API (POCA) 37 PDF\_end\_font() 85 PDF activate item() 267 PDF\_end\_glyph() 86 PDF add nameddest() 236 PDF end item() 266 PDF add path point() 151 PDF end layer() 61 PDF add portfolio folder() 238, 239 PDF end mc() 268 PDF\_add\_table\_cell() 112 PDF\_end\_pattern() 168 PDF add textflow() 95 PDF end template ext() 184 PDF align() 143 PDF endpath() 150 PDF arc() 146, 147 PDF fill graphicsblock() 212 PDF\_arcn() 146 PDF fill imageblock() 210 PDF begin document() 41 PDF fill pdfblock() 211 PDF\_begin\_dpart() 270 PDF fill stroke() 149 PDF fill textblock() 208 PDF\_begin\_font() 84 PDF begin glyph ext() 85 PDF fill() 149 PDF begin item() 262 PDF fit graphics() 180 PDF begin layer() 60 PDF fit image() 174 PDF\_begin\_mc() 268 PDF\_fit\_pdi\_page() 198 PDF begin page ext() 52, 53 PDF fit table() 115 PDF begin pattern ext 167 PDF fit textflow() 103 PDF begin template ext() 183 PDF fit textline() 89 PDF\_circle() 146 PDF\_get\_apiname() 22 PDF clip() 150 PDF get buffer() 51 PDF close font() 69 PDF get\_errmsg() 22 PDF\_close\_graphics() 180 PDF\_get\_errnum() 21 PDF\_close\_image() 173 PDF get\_opaque() 22 PDF close pdi document() 194 PDF get option() 28 PDF close pdi page() 197 PDF get\_string() 30 PDF closepath fill stroke() 150 PDF\_info\_font() 70 PDF closepath stroke() 149 PDF\_info\_graphics() 181 PDF closepath() 148 PDF info image() 175 PDF concat() 143 PDF\_info\_matchbox() 133 PDF continue text() 82 PDF\_info\_path() 155 PDF continue text2() 82 PDF info pdi page() 199 PDF convert to unicode() 23 PDF info pvf() 35 PDF create 3dview() 246 PDF info table() 120 PDF\_create\_action() 231 PDF\_info\_textflow() 109 PDF create annotation() 215 PDF info textline() 91 PDF\_create\_bookmark() 213 PDF lineto() 145 PDF create devicen() 162 PDF\_load\_3ddata() 245 PDF\_create\_field() 223 PDF\_load\_asset() 251 PDF create fieldgroup() 225 PDF load font() 63 PDF create gstate() 139 PDF load graphics() 177 PDF create pvf() 34 PDF load iccprofile() 159 PDF\_create\_textflow() 101 PDF\_load\_image() 169 PDF\_curveto() 145 PDF\_makespotcolor() 161 PDF\_define\_layer() 58 PDF\_mc\_point() 269 PDF\_delete\_dl()33 PDF moveto() 145 PDF delete path() 156 PDF new dl() 32 PDF\_delete\_pvf() 35 PDF new() 32 PDF delete table() 121 PDF new2() 32 PDF\_delete\_textflow() 111 PDF open pdi callback() 193 PDF delete() 33 PDF open pdi document() 191

PDF_open_pdi_page() 195	rectangles in option lists 16
PDF_pcos_get_number( ) 203	RGB color 13
PDF_pcos_get_stream() 204	rgb keyword 14
PDF_pcos_get_string() 203	rich media 251
PDF_poca_delete() 38	
PDF_poca_insert() 39	S
PDF_poca_new() 37	<b>.</b>
PDF_poca_remove() 40	scopes 17
PDF_process_pdi() 201	separation color space 13
PDF_rect() 148	setup functions 32
PDF_restore() 139	skewing 143
PDF_resume_page() 56	spot color (separation color space) 13
PDF_rotate() 142	spot keyword 14
PDF_save() 138	spotname keyword 15
PDF_scale() 142	standard page sizes 52
PDF_set_graphics_option() 137	strings in option lists 9
PDF_set_gstate() 141	Subject field 259
PDF_set_info() 259	subscript 78
PDF_set_info2() 259	superscript 78
PDF_set_layer_dependency() 59	SVG 177
PDF_set_option() 25	syntax of option lists 7
PDF_set_text_option() 79	syntax of option lists /
PDF_set_text_pos() 80	<del>-</del>
PDF_setcolor() 157	Т
PDF_setfont() 80	table formatting 112
PDF_setlinewidth() 138	template scope 17
PDF_setmatrix() 144	text appearance options 89
PDF_shading_pattern() 166	text filter options 89
PDF_shading() 164	text functions 63
PDF_shfill() 166	Textflow: inline option lists 102
PDF_show_xy() 81	
PDF_show_xy2() 81	Title field 259
PDF_show() 81	Trapped field 260
PDF_show2() 81	
PDF_skew() 143	U
PDF_stringwidth() 82	Unichar values in option lists 11
PDF_stringwidth2() 82	Unicode ranges in option lists 11
PDF_stroke() 149	Unquoted string values in option lists 10
PDF_suspend_page() 56	Oriquoted string values in option lists to
PDF_translate() 142	W
PDF/A or PDF/X output intent 201	V
PDFlib Personalization Server (PPS) 207	vector graphics functions 177
PDI (PDF import) 191	3 , 3 ,,
POCA (PDF Object Creation API) 37	W
polylines in option lists 15	
PPS (PDFlib Personalization Server) 207	web-optimized PDF 43
R	X
raster image functions 169	XMP metadata 261
. woter wyc janienono 109	III COOOLO 201



#### **PDFlib GmbH**

Franziska-Bilek-Weg 9 80339 München, Germany www.pdflib.com phone +49 • 89 • 452 33 84-0 fax +49 • 89 • 452 33 84-99

If you have questions check the PDFlib mailing list and archive at groups.yahoo.com/neo/groups/pdflib/info

## Licensing contact

sales@pdflib.com

#### Support

support@pdflib.com (please include your license number)

